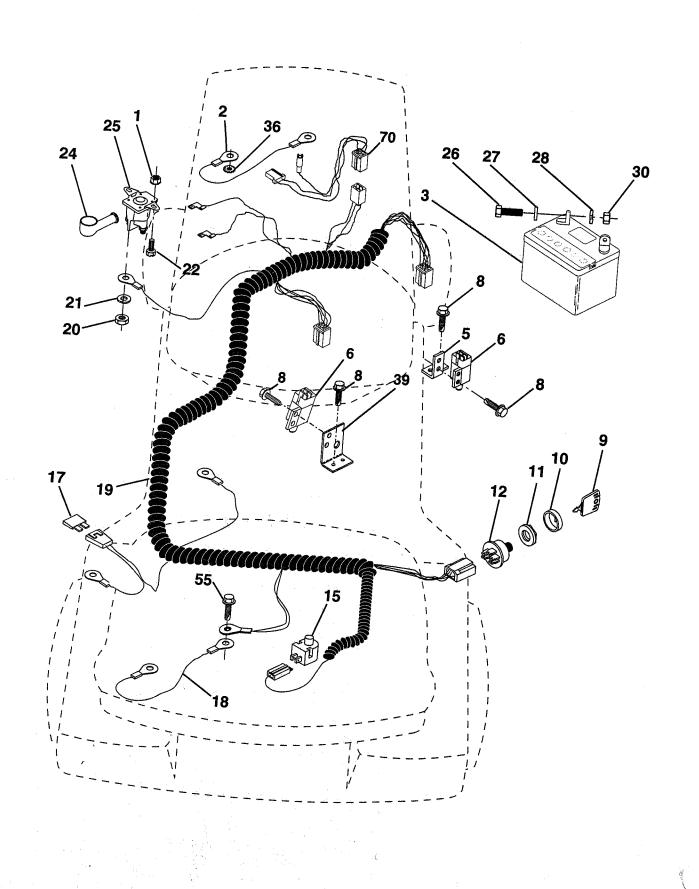
# TRACTOR - - MODEL NUMBER 6A1A1C

**ELECTRICAL** 



## **TRACTOR - - MODEL NUMBER 6A1A1C**

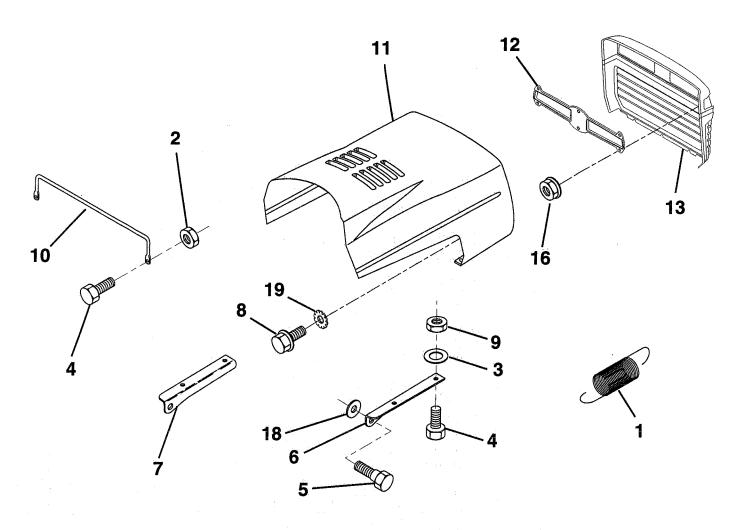
#### **ELECTRICAL**

KEY NO.	PART NO.	DESCRIPTION
1	73640400	Nut, Hex, Keps 1/4-20
2	108423X 144924	Assembly, Cable Battery
5	108236X	Bracket, Switch
	109553X	Switch, Interlock, 4 Terminal
8	17021008	Screw, Hex Head, Self-Tapping
	Çr.	#10-24 x 1/2
9	140402	Key, Molded
10	141226	Cover, Ignition Key
	140400 144921	Nut, Ignition Switch, Ignition
15	121305X	Switch, Plunger
	108824X	Fuse
18	128353	Assembly, Cable
19	146063	Harness, Ignition
	73350400	Nut, Hex, Jam 1/4-20
	10090400	Washer, Lock 1/4
22	71110408	Bolt, Hex, Fin. 1/4-20 UNC x 1/2 Grade 5
24	131563	Cover, Terminal
25	145673	Solenoid
	74760412	Bolt, Hex Head 1/4-20 UNC x 3/4
27	19091016	Washer 9/32 x 5/8 x 16 Gauge
	10040400	Washer, Lock 1/4
	73220400	Nut, Hex, Fin. 1/4-20 UNC
	11150400 141735	Washer, Lock, Internal Tooth 1/4 Bracket Switch Clutch
	17490508	Screw, Thdrol. 5/16-18 x 1/2
	140413	Harness Engine
. •		

**NOTE:** All component dimensions given in U.S. inches 1 inch = 25.4 mm

## **TRACTOR - - MODEL NUMBER 6A1A1C**

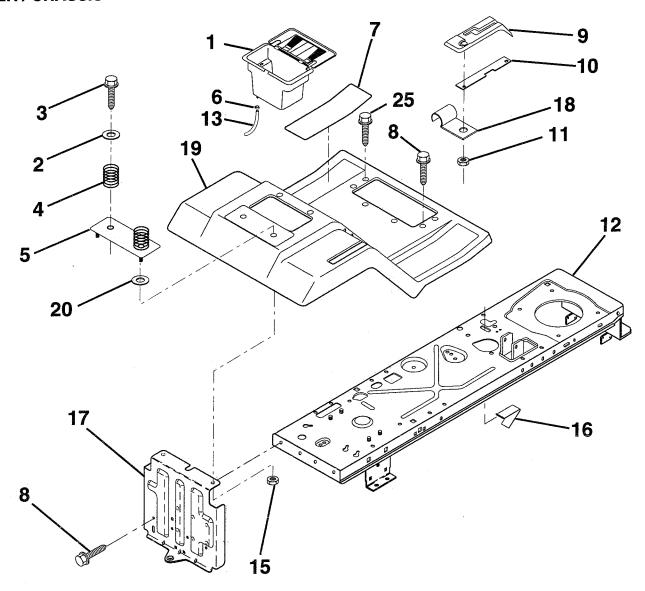
## HOOD



KEY NO.	PART NO.	DESCRIPTION	KEY NO.	PART NO.	DESCRIPTION
1 2 3 4 5 6 7	124657X 73640400 19091416 74780412 139888 122549X 122548X	Spring, Extension Nut, Hex, Keps 1/4-20 UNC Washer 9/32 x 7/8 x 16 Ga. Bolt, Hex, Fin 1/4-20 x 3/4 Grade 5 Bolt, Shoulder Bracket, Hood, R.H. Bracket, Hood, L.H.	13 16	123693X 132918X505 127178 134232X428 124346X 19111116 11030400	Brace, Hood Hood Lens Grill Nut, Self-Threading 3/16 Washer 11/32 x 11/16 x 16 Ga. Washer, Lock Ext/Int Tooth 1/4
8 9	17521312 73800400	Screw, Sitd. Hex Hd. W/Pl. Washer Nut, Lock W/Insert 1/4-20	NOT	E: All components 1 inch = 25.	ent dimensions given in U.S. inches. .4 mm.

# TRACTOR - - MODEL NUMBER 6A1A1C

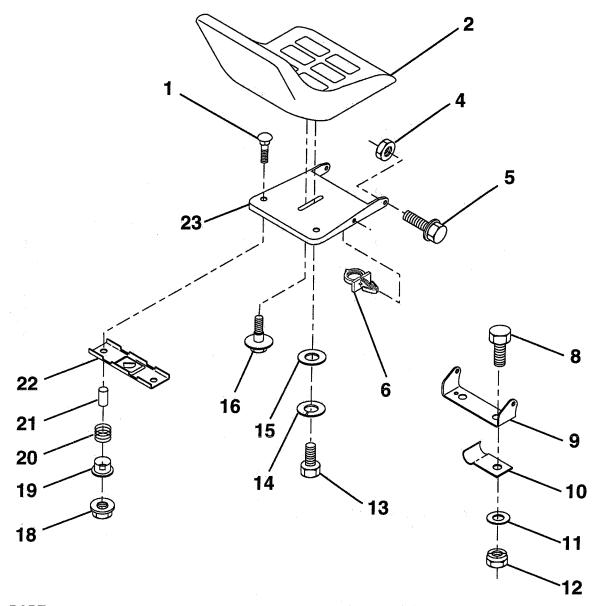
#### FENDER / CHASSIS



KEY NO.	PART NO.	DESCRIPTION	KEY NO.	PART NO.	DESCRIPTION
1 2 3	129965 19132012 17490612	Case, Battery Washer 13/32 x 1-1/4 x 12 Gauge Screw, Hex Washer Head, Thd. Roll. 3/8-16 x 3/4	11 12 13 15	124346X 145190 109238X 73640400	Nut, Self-Threading 3/16 Chassis Assembly, Weldment Tube, Battery Drain Nut, Hex, Keps 1/4-20
4 5 6 7 8	124181X 127115X505 109596X 124144X 17490512	Spring, Compression, Seat Plate, Battery Clamp, Hose Pad, Footrest Screw, Hex Washer Head, Thd. Roll. 5/16-18 x 3/4	16 17 18 19 20 25	141736 140782 126470X 140955X505 19091413 17190516	Switch, Actuator Drawbar Clip, Insulated Fender/Footrest Washer 9/32 x 7/8 x 13 Gauge Scr. Hx S.T. 5/16-18
9 10	126993X 139783	Console, Shift Control Bar, Shift Lock	NOT	E: All compor 1 inch = 25	nent dimensions given in U.S. inches .4 mm.

## **TRACTOR - - MODEL NUMBER 6A1A1C**

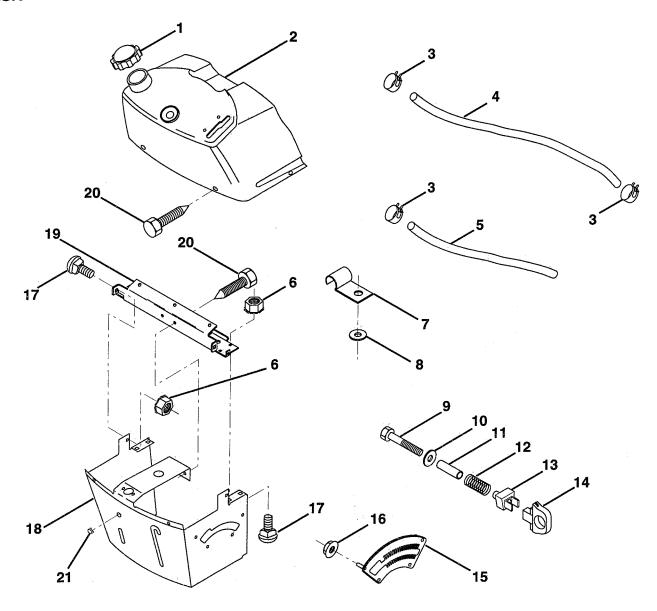
### **SEAT**



KEY NO.	PART NO.	DESCRIPTION	KEY NO.	PART NO.	DESCRIPTION
1	72050411	Bolt, Carriage 1/4-20 x 1-3/8	14	10040800	Washer Lock Hvy HLCL Spr. 1/2
2	134647	Seat	15	19171912	Washer 17/32 x 13/16 x 12 Gauge
4	73800500	Nut, Lock Hex W/Ins. 5/16-18	16	127018X	Bolt, Shoulder
5	139888	Bolt, Shid. 5/16-18	18	123976X	Locknut, Hex, Large, Flange
6	145006	Clip, Push-In	19	121248X	Bushing, Snap
8	74760616	Bolt, Hex, Fin 3/8-16 UNC x 1	20	121250X	Spring, Compression
9	140551	Bracket, Pivot, Seat	21	134300	Spacer, Split, Large .28 ld. x .96
10	126471X	Clip, Insulated	22	121246X	Bracket, Switch, Mounting
11	19133210	Washer 13/32 x 2 x 10 Gauge	23	140552	Pan, Seat
12 13	73800600 74780814	Nut, Lock Hex W/Wsh 3/8-16 Bolt, Fin Hex 1/2 - 13 x 7/8 Gr. 5	NOT	E: All compoi	nent dimensions given in U.S. inches. 5.4 mm.

## **TRACTOR - - MODEL NUMBER 6A1A1C**

### DASH

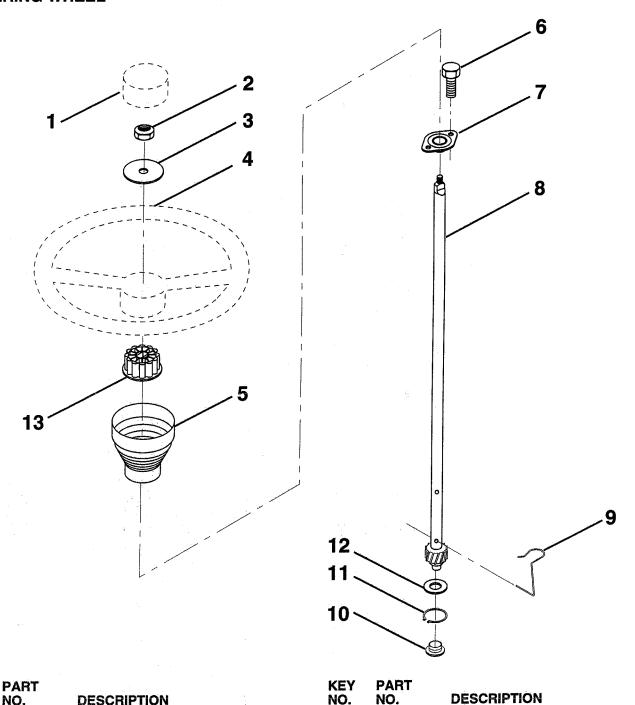


KEY NO.	PART NO.	DESCRIPTION	KEY NO.	PART NO.	DESCRIPTION
1 2 3 4 5 6 7 8 9 10 11	141523 138393 123487X 8544R 8548R 73640400 2751R 19091216 74760428 19091413 121249X	Cap, Fuel Assembly, Dash & Fuel Tank Clamp, Hose Line, Fuel Line, Fuel Nut, Hex, Keps 1/4-20 Clip, Fuel Line Washer 9/32 x 3/4 x 16 Gauge Bolt, Hex, Fin. 1/4-20 x 1-3/4 Washer 11/32 x 11/16 x 16 Gauge Spacer, Split	13 14 15 16 17 18 19 19 20 1	3720R 126450X 126115X 122023X 124346X 72110404 130745 134744 17060408 134014 : All compon 1 inch = 25	Spring Clip, Height Adjustment Knob, Height Stop Adjustment, Quadrant Height Nut, Self-Threading 3/16-18 Bolt, Carriage 1/4-20 x 1/2 Grade 5 Support Assembly, Dash Brace, Cross Screw, Tap 1/4-20 x 1/2 Plug, Dome ent dimensions given in U.S. inches .4 mm.

HARDWARE SHOWN LARGER FOR EASIER IDENTIFICATION

## **TRACTOR - - MODEL NUMBER 6A1A1C**

### STEERING WHEEL



KEY NO.	PART NO.	DESCRIPTION	KEY PA	ART O.	DESCRIPTION
1	133742	Insert, Steering Wheel	8 1236	51X	Shaft, Steering
2	7810H	Locknut 3/8-24 UNF	9 1242	.10X	Clip, Steering
3	19133808	Washer 13/32 x 2-3/8 x 8 Ga.	10 1234	38X	Bushing, Lower, Steering
4	133741	Wheel, Steering	11 1200	0045	Ring, Retaining
5	121897X	Sleeve, Steering	12 1921	1616	Washer 21/32 x 1 x 16 Ga.
6	17431008	Screw, Hex Self-Tapping	13 1048	20X	Adaptor, Steering Wheel
,		#10-16 x 1/2		4	
7	102803X	Bushing, Steering	NOTE: Al	I compone inch = 25.	ent dimensions given in U.S. inches 4 mm.

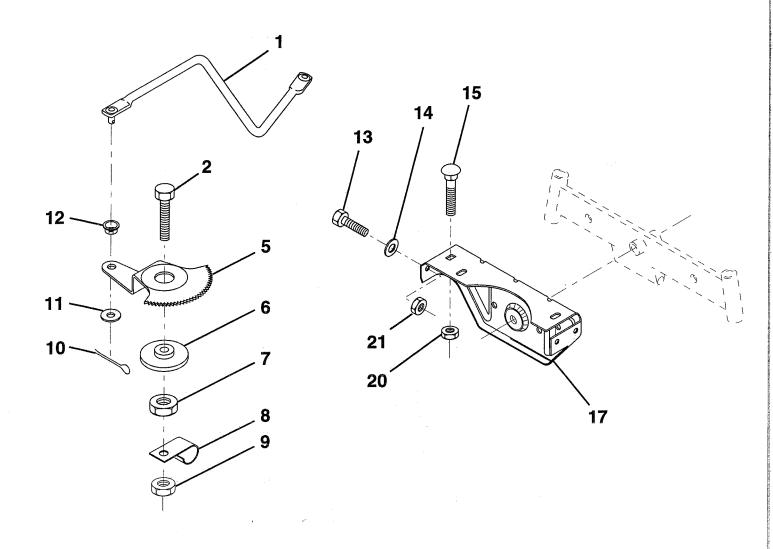
HARDWARE SHOWN LARGER FOR EASIER IDENTIFICATION

**KEY** 

**PART** 

# **TRACTOR - - MODEL NUMBER 6A1A1C**

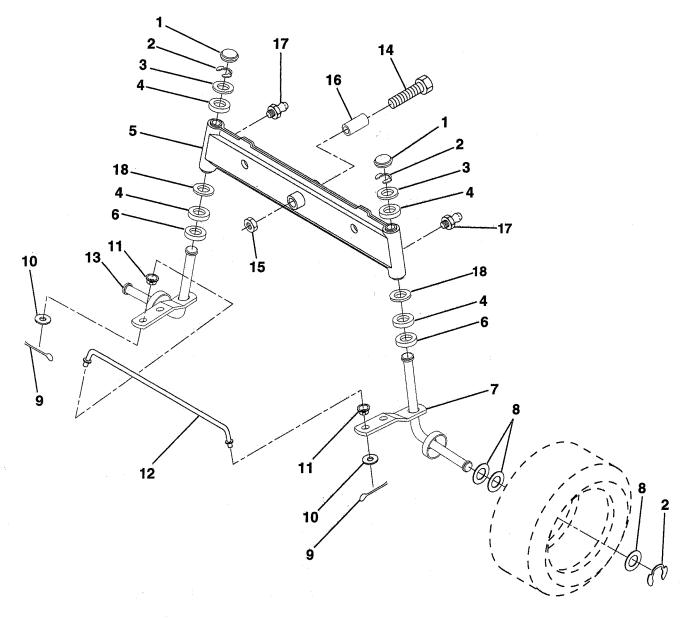
## **SECTOR GEAR / AXLE SUPPORT**



NO.	NO.	DESCRIPTION	NO.	NO.	DESCRIPTION
1 2	132566 74780828	Link, Drag Bolt, Hex, Fin 1/2-13 x 1-3/4	12 13	126847X 74760512	Bushing Bolt, Hex 5/16-18 x 3/4
5	121926X	Gear, Sector	14	19111416	Washer 11/32 x 7/8 x 16 Ga.
6	121927X	Bushing	15	72110606	Bolt, Carriage 3/8-16 UNC x 3/4
7	73030800	Nut, Heavy, Hex, Top Lock 1/2-13 UNC	17 20	137096 73680600	Support, Front Axle Nut, Crownlock 3/8-16 UNC
8	126472X	Clip, Wire	21	73680500	Nut, Crownlock 5/16-18
9	73680800	Nut, Crownlock 1/2-13	NOT	E. All compo	ment dimensions given in U.S. inches
10 11	76020412 19131316	Pin, Cotter 1/8 x 3/4 Washer 13/32 x 13/16 x 16 Ga.	NOI	1 inch = 2	5.4 mm.

## **TRACTOR - - MODEL NUMBER 6A1A1C**

#### **FRONT AXLE**

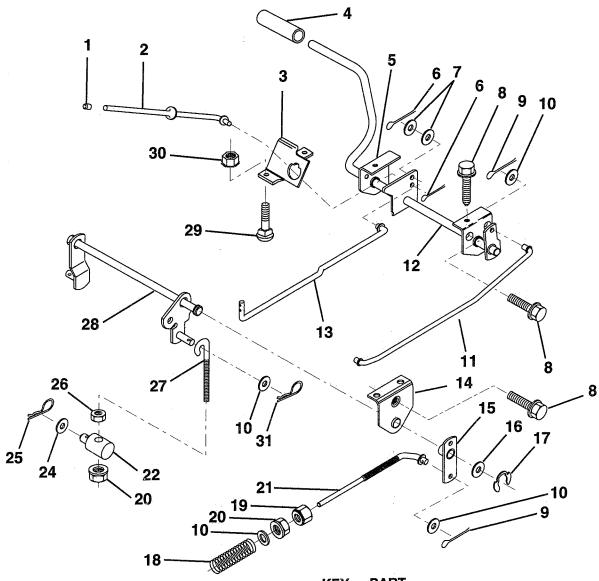


KEY NO.	PART NO.	DESCRIPTION	KEY NO.	PART NO.	DESCRIPTION
1	121232X	Cap, Spindle	11	126847X	Bushing
2	12000029	Ring, Klip	12	130465	Rod, Tie
3	121748X	Washer 25/32 x 1-5/8 x 16 Gauge	13	137061	Spindle Assembly, L.H.
4	3366R	Bearing	14	74011056	Bolt, Hex 5/8-11 x 3-1/2
5	142033	Axle, Front	15	73901000	Nut, Lock Flange 5/8-11
6	6266H	Bearing, Thrust	16	110438X	Spacer
7	137062	Spindle Assembly, R.H.	17	6855M	Fitting, Grease
8	121749X	Washer 25/32 x 1-1/4 x 16 Gauge	18	19272016	Washer 27/32 x 1-1/4 x 16 Ga.
9	76020412	Pin, Cotter 1/8 x 3/4		. 1	
10	19131316	Washer 13/32 x 13/16 x 16 Gauge	NOT	E: All compo	nent dimensions given in U.S. inche

**NOTE:** All component dimensions given in U.S. inches 1 inch = 25.4 mm.

# **TRACTOR - - MODEL NUMBER 6A1A1C**

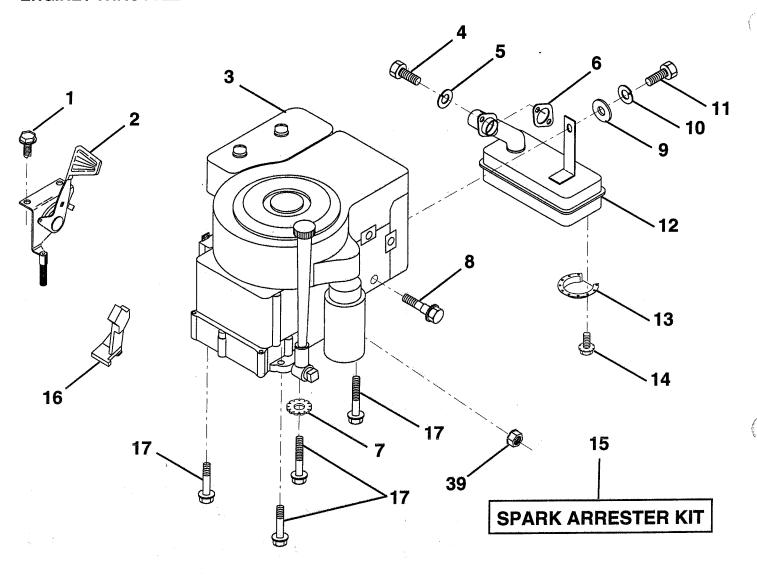
## **BRAKE / REAR MOWER LIFT ASSEMBLY**



KEY NO.	PART NO.	DESCRIPTION	KEY NO.	PART NO.	DESCRIPTION
1	71673	Cap, Parking Brake	17	12000034	Ring, Klip
2	123436X	Rod, Parking Brake	18 ्	106888X	Spring, Brake Rod
3	123437X	Bracket, Parking Brake	19	73350600	Nut, Hex, Jam 3/8-16 UNC
4	8156H	Cover, Pedal	20	73680600	Nut, Crownlock 3/8-16
5	122504X	Bracket, Pedal, Clutch LH	21	131460	Rod, Rear Brake
6	76020312	Pin, Cotter 3/32 x 3/4	22	144585	Trunnion, Lift
7	19131016	Washer 13/32 x 5/8 x 16 Gauge	24	19132012	Washer 13/32 x 1-1/4 x 12 Gauge
8	17490508	Screw, Hex, Thd. Roll.	25	4921H	Spring, Retainer
		5/16-18 x 1/2	26	73930600	Nut, Čenterlock 3/8-16 UNC
9	76020412	Pin, Cotter 1/8 x 3/4	27	127369	Link, Threaded
10	19131316	Washer 13/32 x 13/16 x 16 Gauge	28	140776	Assembly, Rear Mower Lift
11	123543X	Rod, Front Brake	29	72110506	Bolt, Carriage 5/16-18 UNC x 3/4
12	139933	Assembly, Clutch/Brake Pedal	30	73510500	Nut, Keps 5/16-18 UNC
13	123394X	Rod, Clutch	31	3146R	Retainer Spring
14 15 16	121978X 133332 19251816	Bracket, Lift, Shaft Assembly, Brake, Pivot, Arm Washer 25/32 x 1-1/8 x 16 Gauge	NOT	E: All compon 1 inch = 25.	ent dimensions given in U.S. inches 4 mm.

## **TRACTOR - - MODEL NUMBER 6A1A1C**

#### **ENGINE / THROTTLE**

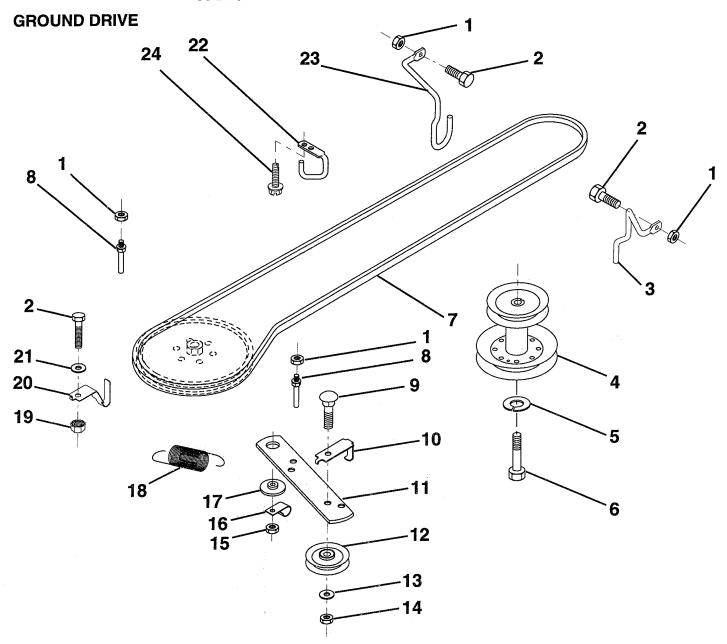


KEY NO.	PART NO.	DESCRIPTION	KEY NO.	PART NO.	DESCRIPTION
1	17060408	Screw, Hex, Thread Cutting 1/4-20 x 1/2	11		Bolt, Hex, Fin (Order from the Engine Manufacturer)
2	133025	Control, Throttle	12	137437	Muffler
- 3		Engine, B&S, 10 HP, model	13	101326L	Deflector, Muffler
	2.0%	#28A707	14	17030808	Screw, Spiderloc Hex Hd. 8 x 1/2
4	71070512	Screw, Hex Hd	15	137180	Kit, Spark Arrester (Optional)
5	10040500	Washer, Lock, Hvy Hlcl Spring 5/16	16	127951	Stop, Choke
6	125593X	Gasket, Exhaust	17	17490624	Screw, Hex Washer Head, Thd.
7	11050600	Washer Lock Ext. Tooth 3/8			Roll. 3/8-16 x 1-1/2
8	121094X	Bolt, Shoulder 5/16 UNC	39	73510400	Nut, Keps Hex 1/4-20
9	19101216	Washer 5/16 x 3/4 x 16 Gauge			
10	10040400	Washer, Lock, Hvy Helical Spr. 1/4	NOT	E: All comport 1 inch = 25	nent dimensions given in U.S. inches 5.4 mm.

123674X 19131316

12 13

## **TRACTOR - - MODEL NUMBER 6A1A1C**

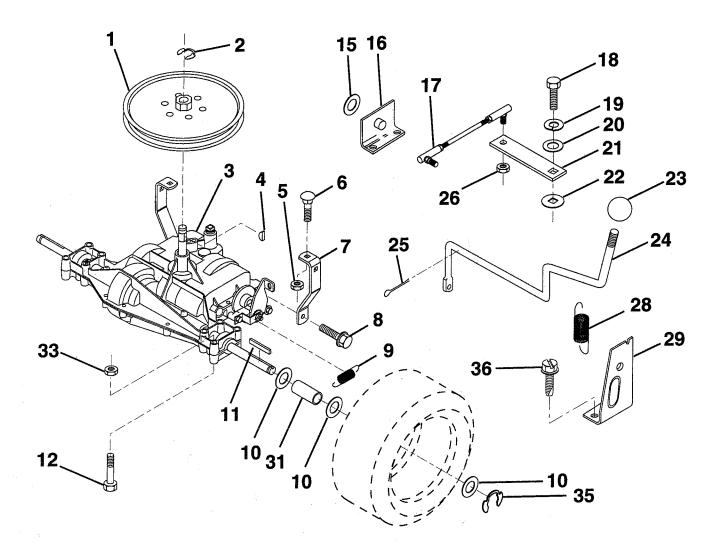


KEY NO.	PART NO.	DESCRIPTION	KEY NO.	PART NO.	DESCRIPTION
1	73680500	Nut, Crownlock 5/16-18	14`	73930600	Nut, Centerlock 3/8-16 UNC
2	74760512	Bolt, Hex 5/16-18 UNC x 3/4	15	73680600	Nut, Crownlock 3/8-16
3	141342	Keeper, Mower Drive Belt, Engine,	16	126471X	Clip, Insulated
U	1-10-12	R.H.	17	122052X	Spacer, Retainer
4	138029	Pulley, Engine	18	131459	Spring, Extension
5	10040700	Washer, Lock, Heavy Helical Spring	19	73510500	Nut. Keps 5/16-18 UNC
J	10040700	7/16	20	139919	Keeper, T/A Ground Drive Belt
6	71170744	Bolt, Hex, 7/16-20 x 2-3/4 Grade 5	21	19111016	Washer 11/32 x 5/8 x 16 Gauge
7	124525X	Traction, V-Belt Drive	22	123404X	Keeper, Ground Drive Belt, Frame
,	123405X	Keeper, T/A Ground Drive Belt	23	140916	Keeper, Mower Drive Belt, L.H.
8		Delt Corrigge 2/9 16 LINC v 1-1/2	24	17720408	Screw Thdcut 1/4-20 x 1/2
9	72140612	Bolt, Carriage 3/8-16 UNC x 1-1/2	24	17720-100	COION THAGAI II I Ze II II Z
10	123396X	Keeper, Ground Drive Belt, Idler			1. II O inches
11	140911	Arm, Ground Drive Clutch	NOT	E: All compo	onent dimensions given in U.S. inches
12	123674X	Idler, Flat		1  inch = 2	25.4 mm.
40	10101016	Monhor 12/22 v 12/16 v 16 Gauge			

Washer 13/32 x 13/16 x 16 Gauge

# **TRACTOR - - MODEL NUMBER 6A1A1C**

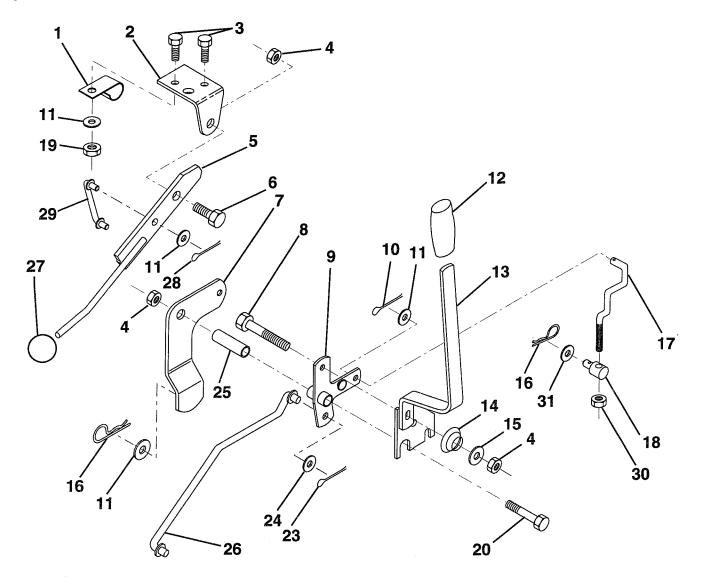
#### **TRANSAXLE**



KEY NO.	PART NO.	DESCRIPTION	KEY NO.	PART NO.	DESCRIPTION
1 2 3 4 5	123385X 12000028 142594 2228M 73680500	Pulley Ring, Retainer Transaxle Model Number 4360-77 Key, Woodruff #9 Nut, Crownlock 5/16-18	19 20 21 22 23	10040400 19091210 123484X 105701X 106933X	Washer, Lock 1/4 Washer 9/32 x 3/4 x 10 Gauge Arm, Shift Washer, Shift Plate Knob
6 7 8 9 10 11 12 15 16 17 18	72140506 123378X 17490512 146682 121749X 123583X 74760644 19171616 124600X 123632X 74550412	Bolt, Carriage 5/16-18 UNC x 3/4 Strap, Torque Screw 5/16-18 x 3/4 Spring, Brake Washer 25/32 x 1-1/4 x 16 Gauge Key, Square Bolt Fin Hex 5/16-18 x 2-1/2 Washer 17/32 x 16 Ga. Support, Handle Shift Link, Shift Bolt, Hex, Fin. 1/4-28UNFx3/4 Gr. 8	24 25 26 28 29 31 33 35 36	128215 76020416 73810500 128085 128084 109502X 73680600 12000001 17720408	Rod, Shift Pin, Cotter 1/8 x 1 Nut, Hex, Nylon 5/16-24 UNF Spring, Extension Support, Handle, Shift, R.H. Spacer, Split Nut, Crownlock 3/8-16 E-Ring Screw, Thdcut. 1/4-20 x 1/2 ent dimensions given in U.S. inches.

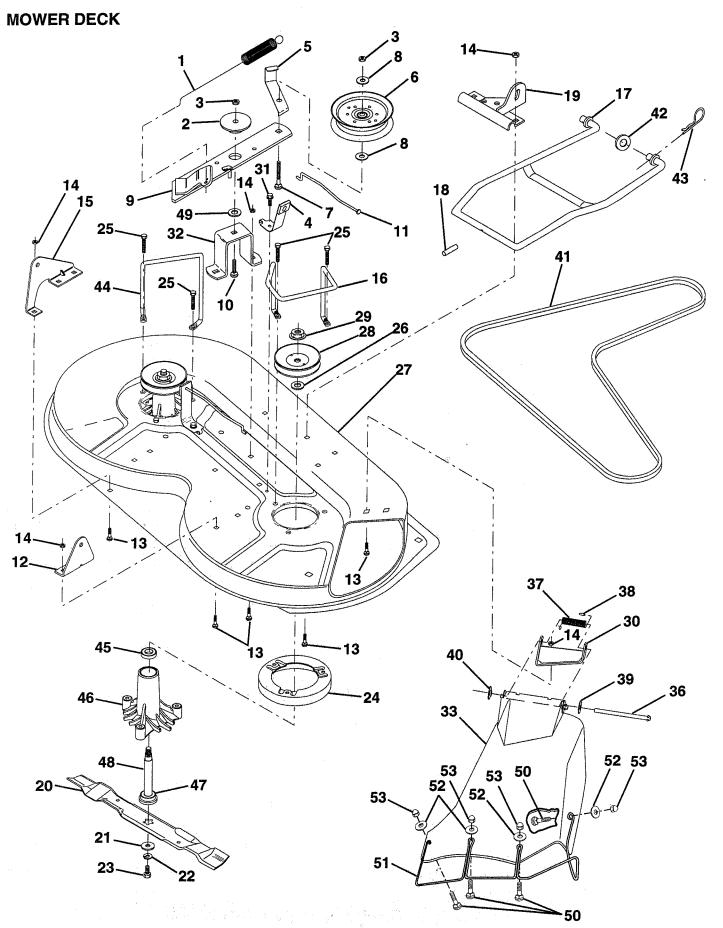
## **TRACTOR - - MODEL NUMBER 6A1A1C**

#### **MOWER LIFT LEVER**



KEY NO.	PART NO.	DESCRIPTION	KEY NO.	PART NO.	DESCRIPTION
1	126470X	Clip, Insulated	16·	4921H	Retainer, Spring
2	122018X	Bracket, Mower Clutch	17	127359	Link, Front Lift
3	71110408	Bolt, Hex, Fin 1/4-20 UNC x 1/2	18	142028	Trunnion, Threaded 3/8-16
		Grade 5	19	73680400	Nut, Crownlock 1/4-20
4	73680600	Nut, Crownlock 3/8-16	20	74760644	Bolt, Hex, Fin. 3/8-16 UNC x 2-3/4
5	145187	Assembly, Clutch Lever	23	76020416	Pin, Cotter 1/8 x 1
6	106451X	Bolt, Shoulder	24	19171612	Washer 17/32 x 1 x 12 Gauge
7	135371	Assembly, Mower Clutch Arm	25	121933X	Tube, Spacer
8	74760636	Bolt, Hex 3/8-16 UNC x 2-1/4	26	141470	Rod, Mower Lift
9	121930X	Assembly, Bellcrank, Lift	27	106932X	Knob, Rd
10	76020412	Pin, Cotter 1/8 x 3/4	28	76020312	Pin, Cotter 3/32 x 3/4
11	19131316	Washer 13/32 x 13/16 x 16 Gauge	29	131655	Link, Mower Clutch
12	131861	Sleeve, Handle	30	73350600	Nut, Hex Jam 3/8-16
13	139352	Assembly, Lift Handle	31	19132012	Washer 13/32 x 1-1/4 x 12 Ga.
14	123496X	Spring, Compression	NOT	F: All compo	nent dimensions given in U.S. inches.
15	19131212	Washer 13/32 x 3/4 x 12 Gauge	.1011	1 inch = 2	

# **TRACTOR - - MODEL NUMBER 6A1A1C**



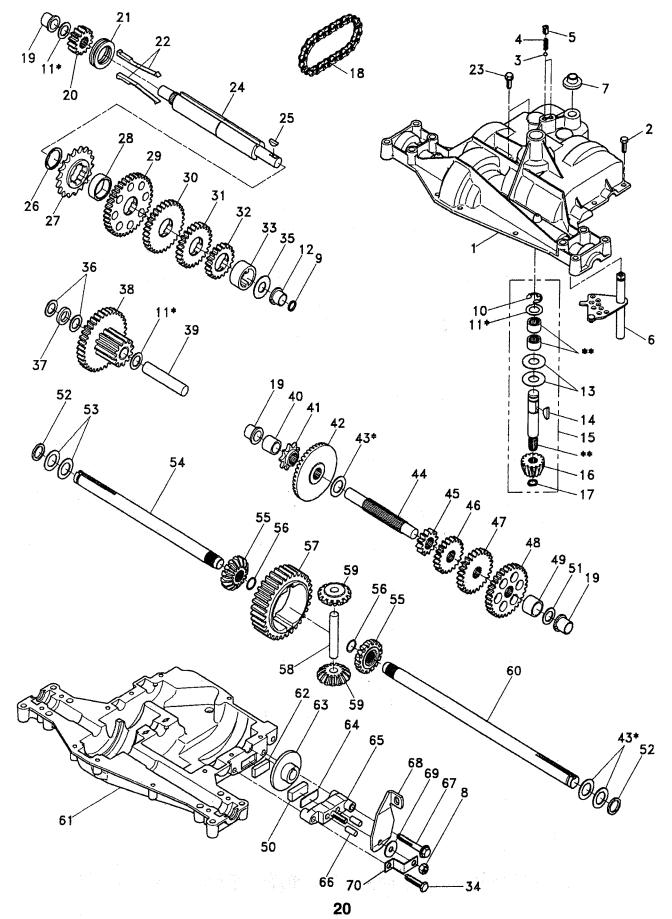
## **TRACTOR - - MODEL NUMBER 6A1A1C**

#### **MOWER DECK**

2 122052X Spacer, Retainer Roll. 5/16-18 x 3 73680600 Nut, Crownlock 3/8-16 32 122051X Arm, Support Id 4 130840 Assembly, Brake 33 139083 Shield, Deflecto	J.
3 73680600 Nut, Crownlock 3/8-16 32 122051X Arm, Support Id 4 130840 Assembly, Brake 33 139083 Shield, Deflecto	asher Head, Thd.
4 130840 Assembly, Brake 33 139083 Shield, Deflecto	
7 100040 7.000mbly, Blake	
S TELEPO CONTROL OF THE STATE O	
5 131251 Guide, Belt Idler 36 121980X Hod, Hinge 6 121316X Idler, Flat 37 123713X Spring, Torsion	n Deflector
7 72110616 Bolt, Carriage 3/8-16 x 2 Grade 5 38 105304X Cap, Sleeve	
8 19131410 Washer 13/32 x 7/8 x 10 Gauge 39 19111016 Washer 11/32 x	x 5/8 x 16 Gauge
9 127744 Assembly, Mower Idler Arm 40 110452X Nut, Push	_
10 72140610 Bolt, Carriage 3/8-16 x 1-1/4 41 131264 V-Belt	
11 130841 Rod, Brake 42 19171616 Washer 11/32 x	x 5/8 x 16 Gauge
12 127356 Bracket, Rear Lift, R.H. 43 3146R Clip, Hairpin	
13 72140506 Bolt, Carriage 5/16-18 UNC x 3/4 44 140608 Keeper, L.H.	
14 73680500 Nut Lock Hex W/lns 5/16-18 45 110485X Bearing	
15 127357 Bracket, Rear Lift, L.H. 46 128774 Housing, Mandr	irel, Vented
16 140093 Keener R H 47 129895 Bearing	
17 128508 Stabilizer Mower Link 48 137645 Shaft, Mandrei (	(Includes Key
18 128511 Pin. Drive Number 47)	
10 127380 Bracket Stabilizer Link 49 133943 Washer, Harder	ened
20 138496 Blade, Mwr, 36" High Lift 50 M720305016 Bolt, HdHd. SQI	NK M5 x 0.8 x 16
21 140296 Washer, Hard Blade Mower Vented 51 136383 Guard, Diffr. MW	WR 36" 1UV
22 10030600 Washer, Lock, Heavy 3/8 52 19070718 Washer	00
23 850857 Bolt 3/8-24 x 1-1/4 Grade 8 53 M/30/05000 Nut, Acom M5	X U.8
24 140329 Stripper 130794 Mandrel ASS 600	nbly (Includes Key
20 100/70 O01011, 111d1011 10X13d1	3, 26, 29 and 45-48)
26 129963 Washer .150 Thick 144973 Deck, Serv. 36,	, nr, ln
27 129983 Housing, Mower	
28 129207 Pulley, Mandrel NOTE: All component dimensions of	given in U.S. inches.
29 137266 Nut, Flangelock 9/16 1 inch = 25.4 mm.	
30 136631 Bracket, Deflector	

# **TRACTOR - - MODEL NUMBER 6A1A1C**

### **DANA TRANSAXLE - MODEL NUMBER 4360-77**

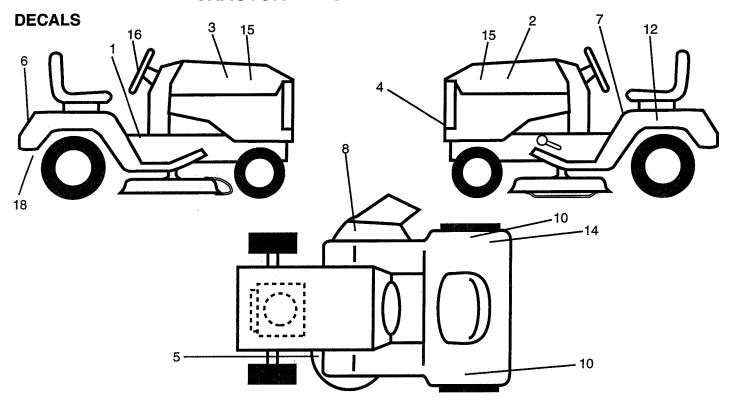


# **TRACTOR - - MODEL NUMBER 6A1A1C**

# **DANA TRANSAXLE - MODEL NUMBER 4360-77**

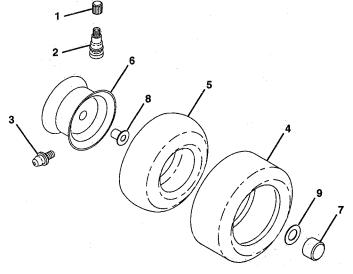
KEY NO.	PART NO.	DESCRIPTION		PART NO.	DESCRIPTION
1	142671	Housing, Upper	39	124639X	Shaft, Idler
2	2274J	Screw, Self-Tapping, Large	40	120472X	Spacer .635 x .875 x .755
_	££170	1/4-20 x .734	41	105928X	Sprocket, 9 Teeth
3	134400	Ball, Detent	42	110084X	Gear, Bevel, 42 Teeth
4	105904X	Spring, Detent	43	134394 *	Assembly, Kit, Shim .750 Shaft
5	105905X	Screw, Set	44	120473X	Shaft, Drive
6	138235	Kit, Shifter Assembly	45	142678	Gear, Spur, 12 Teeth
7	134399	Boot, Shifter	46	120407X	Gear, Spur, 20 Teeth
8	73810500	Locknut 5/16-24	47	106589X	Gear, Spur, 25 Teeth
9	143045	Seal, Oil	48	105937X	Gear, Spur, 31 Teeth
10	142672	Ring, Retaining	49	120523X	Spacer .781 x 1.00 x .750
11	134793 *	Assembly, Kit, Shim .625 Shaft		120951X	Puck, Friction
12	143051	Bearing, Flange	51	2226J	Washer, Plain .632 x 1.00 x .060
13	120415X	Washer, Plain .632 x 1.38 x .046		134401	Washer, Neoprene
14	142674	Key, Woodruff, #9	53	2264J	Washer, Plain .758 x 1.25 x .031
15	138234	Assembly, Kit, Input Shaft		120474X	Axle, L.H.
16	110078X	Pinion, Bevel, 14 Teeth	55	110081X	Gear, Miter, 15 Teeth
17	105909X	Ring, Retaining		105941X	Ring, Retaining
18	105910X	Chain, 24 Pitches	57		Gear, Spur, 32 Teeth
19	105911X	Bearing, Flange	58	120952X	Shaft, Cross
20	142675	Gear, Spur, 14 Teeth		110082X	Gear, Miter, 15 Teeth
21	138246	Collar, Clutch	60	120475X	Axle, R.H.
22	138236	Assembly, Kit, Clutch Keys	61	142680	Housing, Lower
23	134791	Screw, Tapping w/Sealer		120961X	Puck, Friction
24	142676	Shaft, Intermediate	63	7294J	Disc, Brake
25	2244J	Key, Woodruff, #61	64	108989X	Spacer
26	105916X	Ring, Retaining	65	120953X	Jaw, Brake
27	120470X	Sprocket, 18 Teeth	66	120954X	Pin, Dowel
28	110070X	Spacer	67	134799	Screw, Self-Tapping, Large
29	142677	Gear, Spur, 37 Teeth			5/16-18 x 2.25
	120405X	Gear, Spur, 30 Teeth	68	138244	Lever, Actuating
31	108980X	Gear, Spur, 25 Teeth	69	108996X	Washer, Plain .321 x 1.00 x .055
32	134796	Gear, Spur, 19 Teeth		120956X	Bracket, Anti-Rotation
33	138239	Spacer 1.133 x 1.50 x .750	71	120416X	Grease
34	106596X	Screw, Self-Tapping, Large			
U-1	1000000	5/16-18 x 1.44	*	Use in combina	ations to maintain proper clearances
35	105925X	Washer, Plain .640 x 1.37 x .061			
	2232J	Washer, Plain .632 x 1.00 x .026	**	Order Key No.	15
	108978X	Spacer .630 x 1.00 x .169		•	
38	1100970X	Assembly, Gear, Combination of	NOT	E: All compone	ent dimensions given in U.S. inches
30	1100/3/	12 Teeth and 35 Teeth	,-	1 inch = 25.4	4 mm

## **TRACTOR - - MODEL NUMBER 6A1A1C**



KEY	PART		KEY	PART	
NO.	NO.	DESCRIPTION	NO.	NO.	DESCRIPTION
1	145545	Decal, Inst. Oper. E/F	14	125690X	Decal 100 Dba
2	141744	Decal, Stripe, Hood, L.H.	15	127032	Decal, Hood 10 HP 4 Sp.
3	141743	Decal, Stripe, Hood, R.H.	16	127075	Decal, Wheel Steering
4	132627	Decal, Grill	18	145437	Decal, Europe Stan. ČE Tractors
5	136830	Decal, V-Belt Sch.		147061	Manual, Operator's (Eng)
6	132628	Decal, Fender		146974	Manual, Operator's (Fr)
7	145498	Decal, Caution, Read Owner's Man.		147055	Manual, Repair Parts (Eng/Fr)
8	145459	Decal, International Cutfinger	Avail	able accessarie	s not included with tractor:
10	138804	Decal, Fend. Quickshf.		CE36	Grass Catcher
12	145004	Decal, Caution, Battery		MK36	Mulcher Kit

## **TIRES & WHEELS**



KEY NO.	PART NO.	DESCRIPTION
1	59192	Cap, Valve
2	65139	Stem, Valve
2 3 4	278H	Fitting, Grease (Front Only)
4	124142X	Tire, Front
	124143X	Tire, Rear
5	59904	Tube, Tire, Front
	t	(Optional, Service Item Only)
	8134H	Tube, Tire, Rear
	\$	
6	122394X427	
	140325X427	
7	104757X	Cap, Axle
8	9040H	Bearing, Flange (Front Only)
9	121748X	Washer, Axle Cap
	144334	Sealant, Tire (10 oz. Tube)
5	124143X 59904 8134H 122394X427 140325X427 104757X 9040H 121748X	Tire, Rear Tube, Tire, Front (Optional, Service Item Only