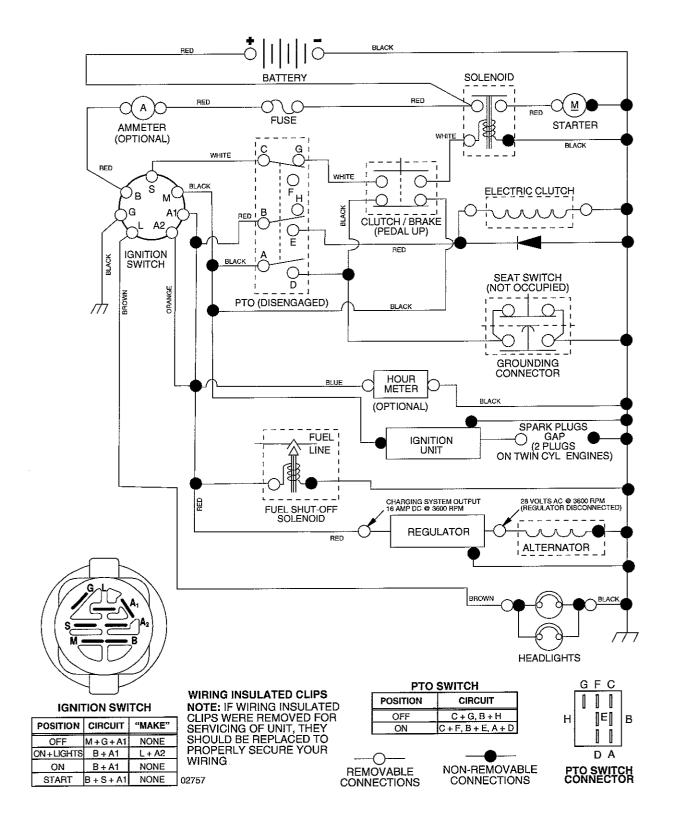
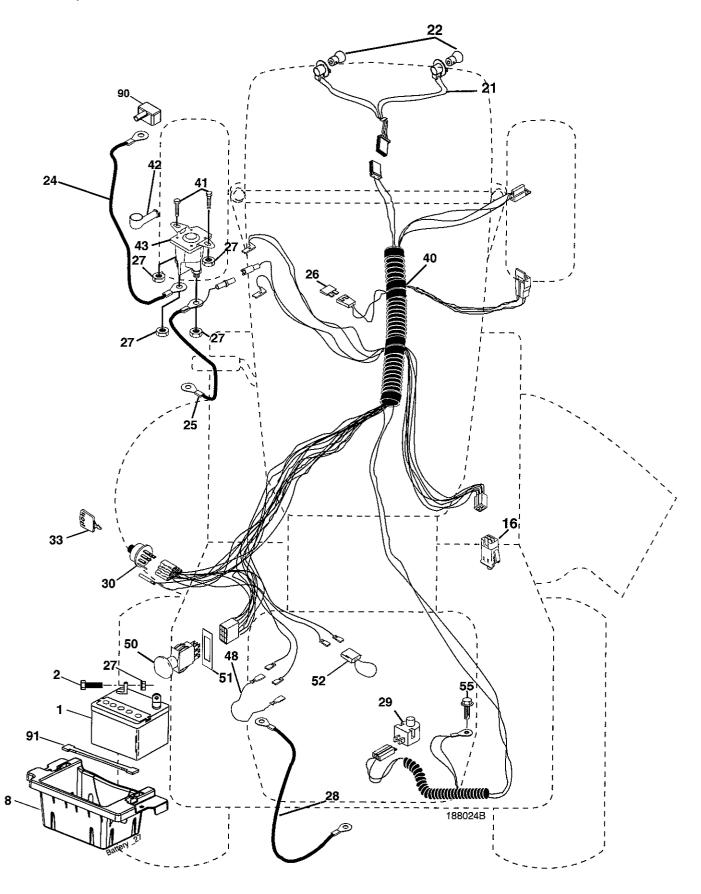
TRACTOR - MODEL NO. RE18H122 (96011005600), PRODUCT NO. 960 11 00-56 SCHEMATIC



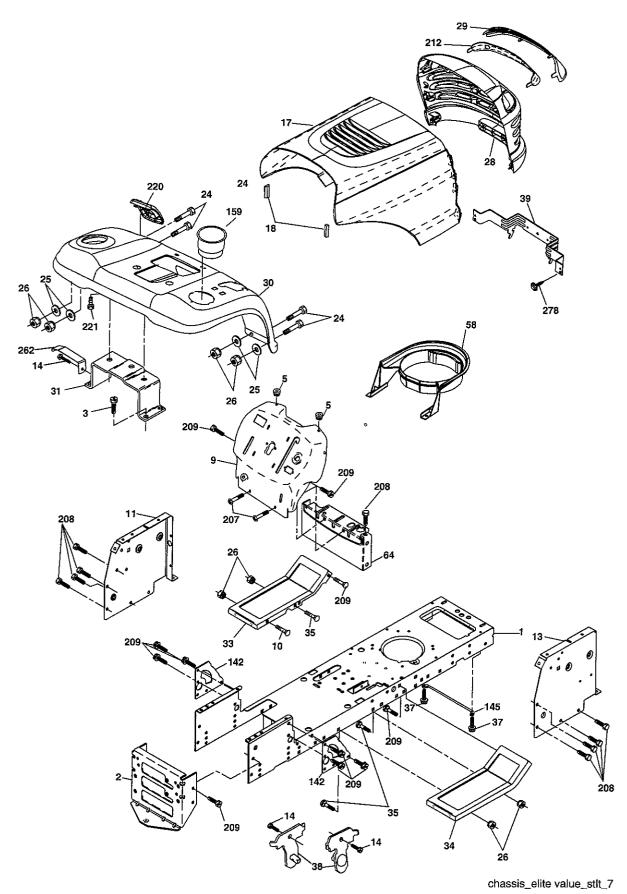
TRACTOR - MODEL NO. RE18H122 (96011005600), PRODUCT NO. 960 11 00-56 ELECTRICAL



TRACTOR - MODEL NO. RE18H122 (96011005600), PRODUCT NO. 960 11 00-56 ELECTRICAL

KEY NO.	PART NO.	DESCRIPTION
1	532 16 34-65	Battery
2	874 76 04-12	Bolt Hex Hd 1/4-20 Unc x 3/4
8	532 18 64-91	Box Battery
16	532 17 61-38	Switch Interlock
21	532 18 37-59	Harness Socket Light
22	532 00 41-52	Bulb, Light # 1156
24	532 12 47-80	Cable Battery
25	532 14 61-48	Cable Battery
26	532 17 51-58	Fuse
27	873 51 04-00	Nut Keps Hex 1/4-20 Unc
28	532 14 54-91	Cable Ground
29	532 12 13-05	Switch Plunger
30	532 17 55-66	Switch Ign
33	532 14 04-01	Key Ign Molded Generic
40	532 18 80-24	Harness Ign
41	871 11 04-08	Bolt Fin Hex 1/4-20 Unc x 1/2
42	532 13 15-63	Cover Terminal Red
43	532 17 88-61	Solenoid
48	532 14 08-44	Adapter Ammeter
50	532 17 46-51	Switch PTO
51	532 14 04-05	Ring Retainer PTO
52	532 14 19-40	Protection Loop
55		Screw Thdrol 5/16-18 x 1/2
90	532 18 04-49	Cover Terminal Battery
91	532 19 02-70	Strap Battery Mount Front

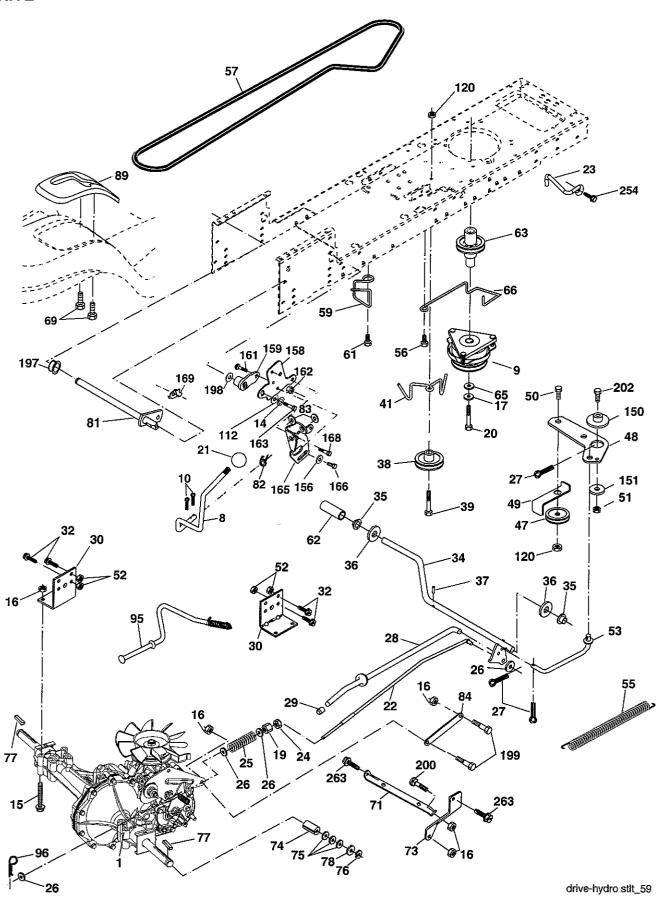
TRACTOR - MODEL NO. RE18H122 (96011005600), PRODUCT NO. 960 11 00-56 CHASSIS



TRACTOR - MODEL NO. RE18H122 (96011005600), PRODUCT NO. 960 11 00-56 CHASSIS

KEY NO.	PART NO.	DESCRIPTION
1	532 17 46-19	Chassis
	532 17 65-54	Drawbar
2 3	817 06 06-12	Screw 3/8-16 x .75
5	532 15 52-72	Bumper Hood/Dash
9	532 19 50-27	Dash
10	872 14 06-08	Bolt Carriage 3/8-16 x 1
11	532 17 49-96	Panel Dash Lh
13	532 18 69-52	Panel Dash Rh
14	817 49 06-08	Screw Thdrol 3/8-16 x 1/2
17	532 18 67-07	Hood
18	532 18 49-21	Bumper Hood
24	874 78 06-16	Bolt Fin Hex 3/8-16 x 1 Gr 5
25	819 13 13-12	Washer 13/32 x 13/16 x 12 Ga
26	873 80 06-00	Nut Lock Hex W/Ins 3/8-16 Unc
28	532 18 35-52	Grille/Lens Asm
29	532 18 58-46	Lens Grille
30	532 19 61-15	Fender Bracket Fender
31 33	532 18 35-69 532 18 11-93	Footrest Pnt Lh
34	532 18 11-94	Footrest Pnt Rh
35	872 11 06-06	Bolt Rdhd Sht Sqnk 3/8-16 x 3/4
37	817 49 05-08	Screw Thdrol 6/16-18 x 1/2 TYT
38	532 17 57-10	Bracket Asm Pivot Mower Rear
39	532 17 47-14	Bracket Pivot Laser LT
58	532 18 44-62	Duct Air
64	532 15 47-98	Dash Lower STLT
142	532 17 57-02	Plate Reinforcement STLT
145	532 15 65-24	Rod Pivot Chassis/Hood
159	532 19 61-16	Cupholder
207	817 67 05-08	Screw Thdrol 5/16-18 x 1/2
208	817 67 06-08	Screw Thdrol 3/8-16 x 1/2
209	817 00 06-12	Screw Hex Wsh Thdrol 3/8-16 x 3/4
212	532 18 35-50	Insert Lens Relect
220	532 18 28-82	Console Fuel Window
221	532 14 24-32	Screw Hex Wsh Hi-Lo 1/4-1/2
262	532 18 35-54	Bracket Support Tank
278	532 19 16-11	Screw 10 x 3/4 Single Lead - Hex
	532 19 39-35	Plug Switch Light

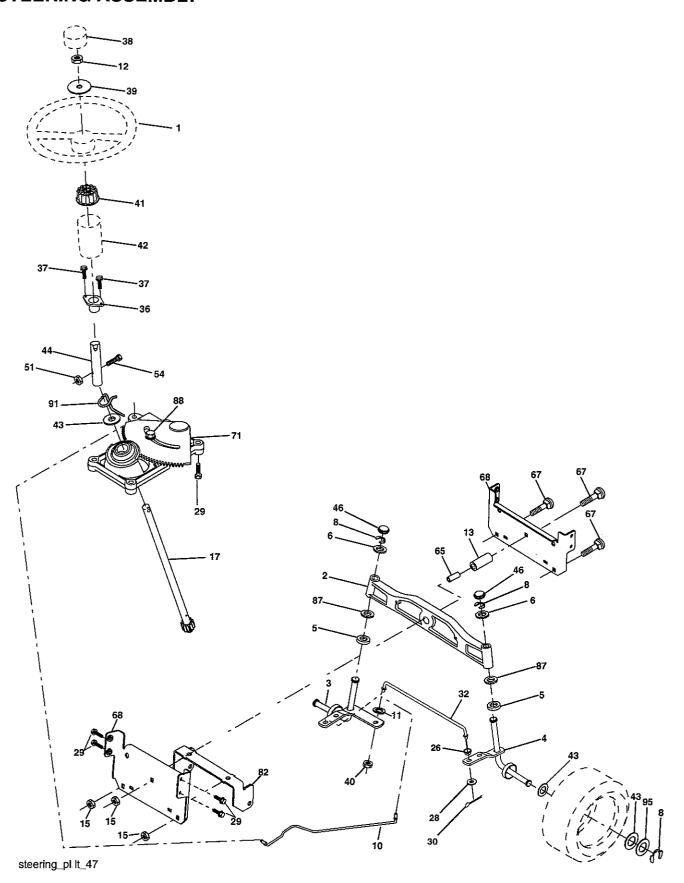
TRACTOR - MODEL NO. RE18H122 (96011005600), PRODUCT NO. 960 11 00-56 DRIVE



TRACTOR - MODEL NO. RE18H122 (96011005600), PRODUCT NO. 960 11 00-56 DRIVE

KEY NO.	PART NO.	DESCRIPTION	KEY NO.	PART NO.	DESCRIPTION
1		Transaxle, Hydro Gear 314-0510 (Order Parts From Transaxle Manufacturer)	61 62 63	817 12 06-14 532 12 48-72 532 17 46-07	Screw 3/8-16 x 875 Cover, Pedal Pulley, Engine
8	532 16 60-20	Rod Shift Fender	65	810 04 07-00	Washer
9	532 17 93-34	Clutch Electric	66	532 15 47-78	Keeper Belt Engine Hydro
10	876 02 04-16	Pin Cotter 1/8 x 1 CAD	69 71	532 14 24-32 532 16 91-83	Screw Hex Wsh Hi-Lo 1/4-1/2
14	810 04 04-00	Washer Lock Hvy Helical	73	532 16 91-82	Strap Torque Lh Hydro Strap Torque Rh Hydro
15 16	874 49 05-44 873 80 05-00	Bolt Hex Flghd 5/16-18 Gr. 5 Nut Lock Hex W/Ins. 5/16-18 unc	74 74	532 13 70-57	Spacer, Axle
19	873 80 05-00	Nut Lock Hex W/Wsh 3/8-16 unc	75	532 12 17-49	Washer 25/32 x 1-1/4 x 16 Ga.
17	532 12 61-97	Washer 1-1/2 OD x 15/32 ID x	76	812 00 00-01	E-Ring
••	002 12 01 07	250	77	532 12 35-83	Key, Square
20	532 17 39-37	Bolt, Hex 7/16-20 x 4	78	532 12 17-48	Washer 25/32 x 1-5/8 x 16 Ga.
21	532 14 08-45	Knob	81	532 16 55-96	Shaft Asm. Cross Hydro
22	532 16 94-98	Rod, Brake Hydro	82	532 16 57-11	Spring Torsion T/A
23	532 19 07-36	Bracket Asm. Anti-Rot	83 84	819 17 12-16 532 16 95-94	Washer 17/32 x 3/4 x 16 Ga. Link Transaxle
24	873 35 06-00	Locknut	89	532 10 95-94	Console, Shift
25 26	532 10 68-88	Spring, Brake Rod Washer	95	532 17 02-01	Control Asm. Bypass Hydro
20 27	819 13 13-16 876 02 04-12	Pin Cotter 1/8 x 3/4 CAD.	96	532 12 47-88	Retainer Spring 1" Zinc/Cad
28	532 17 57-65	Rod, Parking Brake	112		Washer 9/32 x 3/4 x 10 Ga
29	532 07 16-73	Cap, Parking Brake	120	873 90 06-00	Nut Lock 3/8-16
30	532 16 95-92	Bracket, Transaxle	150	532 17 54-56	Spacer Retainer
32	874 76 05-12	Bolt Hex Hd 5/16-18 Unc x 3/4	151	819 13 32-10	Washer 13/32 x 2 x 10 Ga
34	532 17 55-78	Shaft, Foot Pedal Nibbed	156	532 16 60-02	Washer Strited 5/16ID x 1.125
35	532 12 01-83	Bearing, Nylon	158	532 16 55-89	Bracket Shift Mount
36	819 21 16-16	Washer	159 161	532 18 39-00 872 14 04-06	Hub Tapered Flange Shift Lt Bolt Rdhd Sqnk 1/4-20 x 3/4 Gr. 5
37	532 12 49-63	Pin, Roll	162	873 68 04-00	Nut Crownlock 1/4-20 unc
38 39	532 17 91-14 872 11 06-22	Pulley, Idler, Flat Composite Bolt RDHD 3/8-16 unc x 2-3/4	163	874 78 04-16	Bolt Hex Fin 1/4-20 unc x 1 Gr. 5
39	0/2 11 00-22	Gr.5	165	532 16 56-23	Bracket Pivot Lever
41	532 17 55-56	Keeper, Belt Idler Fool-Proof	166	817 49 05-10	Screw 5/16-18 x 5/8
47	532 12 77-83	Pulley, Idler, V-Groove	168	532 16 54-92	Bolt Shoulder 5/16-18 x .561
48	532 15 44-07	Bellcrank Clutch Grnd Drv Stl	169	532 16 55-80	Plate Fastening Lt\
49	532 12 32-05	Retainer, Belt	197	532 16 96-13	Nyliner Snap-In 5/8" ID
50	872 11 06-12	Bolt Carr Sh 3/8-16 x 1-1/2	198	532 16 95-93	Washer Nyliner 7/8 ID x 105
51	873 68 06-00	Nut	199 200	532 16 96-12	Bolt Shoulder 5/16-18 unc
52	873 68 05-00	Nut Crown Lock 5/16-18	202	872 14 05-08 872 11 06-12	Bolt Rdhd Sq Neck 5/16-18 unc x 1 Bolt Carr sh 3/8-16 x 1-1/2 Gr. 5
53	532 10 57-10	Link, Clutch	254	817 00 06-16	Screw 3/8-16 x 1
55 56	532 10 57-09 817 06 06-20	Spring, Return, Clutch Screw 3/8-16 x 1-1/4	263	817 00 06-12	Screw 3/8-16 x 3/4
50 57	532 14 02-94	V-Belt, Ground Drive			
59	532 16 96-91	Keeper, Center Span		E: All compone n = 25.4 mm	nt dimensions given in U.S. inches

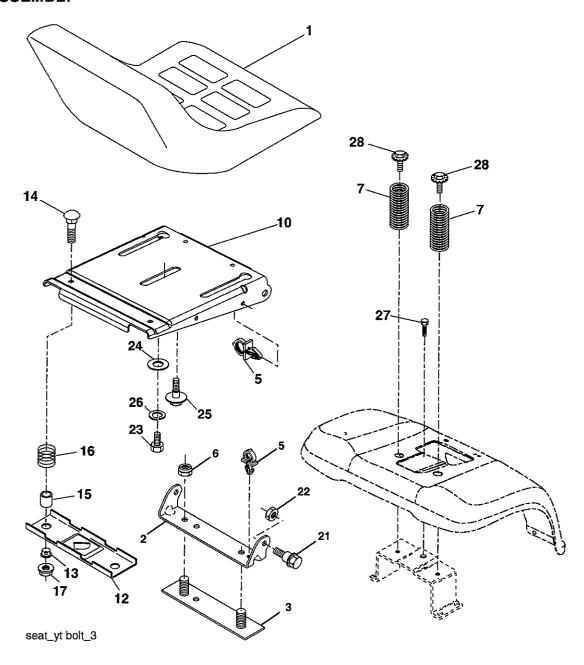
TRACTOR - MODEL NO. RE18H122 (96011005600), PRODUCT NO. 960 11 00-56 STEERING ASSEMBLY



TRACTOR - MODEL NO. RE18H122 (96011005600), PRODUCT NO. 960 11 00-56 STEERING ASSEMBLY

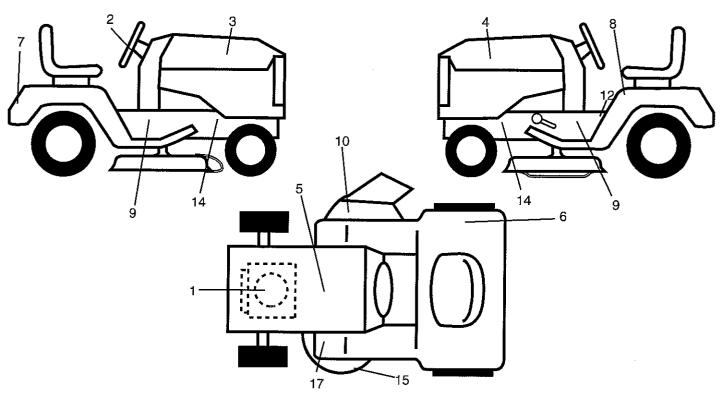
KEY PART	
NO. NO. DESCRIPTION	
1 532 19 45-95 Wheel Steering	
2 532 18 47-06 Axle Casting Iron Lt 3 532 16 98-40 Spindle Asm LH	
4 532 16 98-39 Spindle Asm RH	
5 532 12 49-31 Washer Thrust .75 x 1.230	_
6 532 12 17-48 Washer 25/32 x 1-5/8 x 16	Ga
8 812 00 00-29 Ring Klip #t5304-75 10 532 17 51-21 Draglink	
10 532 17 51-21 Draglink 11 810 04 06-00 Washer Lock Hvy Hlcl Spr	2/0
12 873 94 08-00 Nut Hex Jam Toplock 1/2-2	0/0 0 Linf
13 532 13 65-18 Spacer Bearing Axle Front	O OIII
15 532 14 52-12 Nut Hex Flange Lock	
17 532 18 06-41 Shaft Asm Strg	
26 532 12 68-47 Bushing	
28 819 13 14-16 Washer 13/32 x 7/8 x 16 Ga	a.
29 817 00 06-12 Screw 3/8-16 x 3/4	
30 876 02 04-12 Pin Cotter 1/8 x 3/4	
32 532 19 27-57 Rod Asm Tie	
36 532 15 50-99 Bushing Strg	
37 532 15 29-27 Screw TT #32.5 x 5 x 3/8 FI	lange
38 532 19 46-03 Insert Cap Strg Wh 39 819 18 38-12 Washer 9/16 ID x 2-3/8 OD	10.0-
39 819 18 38-12 Washer 9/16 ID x 2-3/8 OD 40 873 54 06-00 Nut Crownlock 3/8-24	12 Ga.
41 532 18 67-37 Adaptor Wheel Strg	
42 532 16 96-33 Boot Steering	
43 532 12 17-49 Washer 25/32 x 1 1/4 x 16 (Ga
44 532 18 06-40 Extension Steering	
46 532 12 12-32 Cap Spindle Fr Top Blk	
51 873 54 04-00 Nut Crownlock 1/4-28	
54 871 13 04-20 Bolt Hex 1/4-28 Unf x 1-1/4	Gr. 8
65 532 16 03-67 Spacer Axle Brace	
67 872 11 06-18 Bolt Rdhd Sqnk 3/8-16 Unc	x 2-1/4
68 532 16 98-27 Brace Axle 71 532 17 51-46 Steering Asm.	
82 532 16 98-35 Bracket Susp Chassis Front 87 532 17 39-66 Washer Flat .781 x 1-1/2 x	1/1
88 532 17 51-18 Bolt Shoulder 7/16-20	177
91 532 17 55-53 Clip Steering	
95 532 18 89-67 Washer Harden .739 x 1.63	x 060

TRACTOR - MODEL NO. RE18H122 (96011005600), PRODUCT NO. 960 11 00-56 SEAT ASSEMBLY



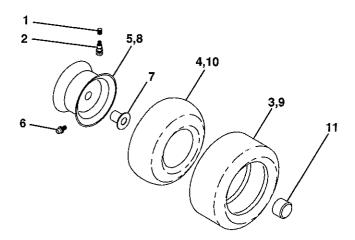
KEY NO.	PART NO.	DESCRIPTION	KEY NO.	PART NO.	DESCRIPTION
1 2 3 5 6 7 10	532 18 87-06 532 18 01-66 532 14 06-75 532 14 50-06 873 80 06-00 532 12 41-81 532 18 01-86	Seat Bracket Pivot Seat Strap Asm Fender Clip Push-In Hinged Nut Lock Hex w/lns. 3/8-16 unc Spring Seat Cprsn 2 250 Blk Zi Pan Seat	17 21 22 23 24 25 26	532 12 39-76 532 17 18-52 873 80 05-00 871 11 08-14 819 17 19-12 532 12 70-18 810 04 08-00	Nut Lock 1/4 Lge Flg Gr. 5 Zinc Bolt Shoulder 5/16-18 unc-2A Nut Lock Hx W/Ins 5/16-18 unc Bolt Hex Washer 17/32 x 1-3/16 x 12 Ga. Bolt Shoulder 5/16-18 x .62 Washer Lock 1/2
12 13 14 15 16	532 12 12-46 532 12 12-48 872 05 04-12 532 12 12-49 532 12 37-40	Bracket Mounting Switch Bushing Snap Blk Nyl 50 Id Bolt Rdhd Sht Nk 1/4-20 x 1-1/2 Spacer Split 28 x 88 Zinc Spring Cprsn Blk Pnt	27 28	817 49 06-08 532 17 18-77	Screw Thdrol 3/8-16 x 1/2 bolt 5/16-18 x 3/4 w/Sems at dimensions given in U.S. inches

TRACTOR - MODEL NO. RE18H122 (96011005600), PRODUCT NO. 960 11 00-56 DECALS



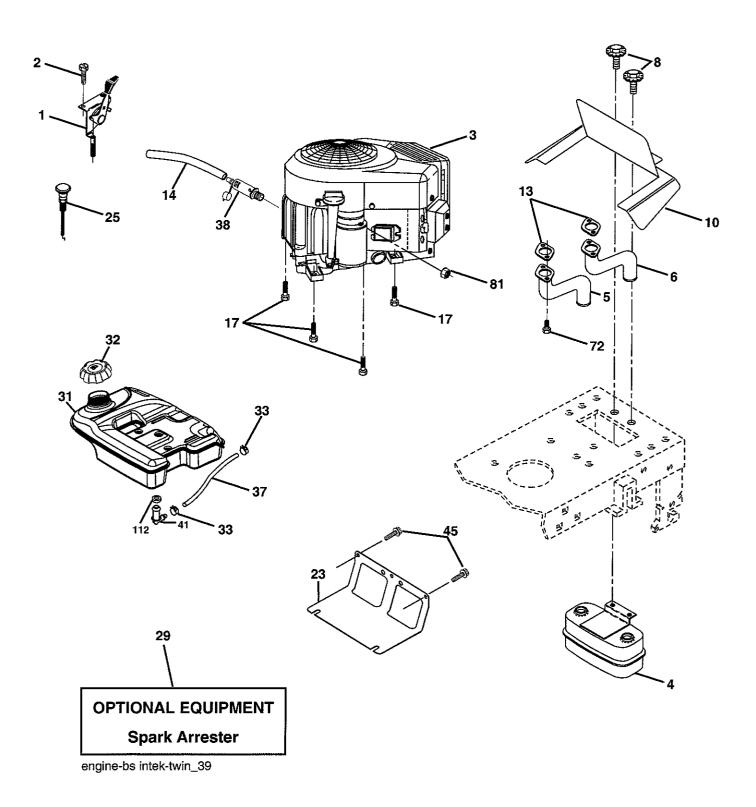
KEY NO.	PART NO.	DESCRIPTION	KEY NO.	PART NO.	DESCRIPTION
1	532 18 95-25	Decal Engine	14	532 15 97-36	Decal Chassis Hot Muffler
2	532 18 66-60	Decal Ins. Strg. Whl.	15	532 17 52-91	Decal V-Belt
3	532 18 76-20	Decal Hood RH	17	532 15 97-37	Decal Brake/Clutch Symbol LT
4	532 18 76-21	Decal Hood LH	-	532 16 25-98	Decal Drawbar Load Limit
5	532 14 50-05	Decal Btry DNGR/PSN P/L Sym.	-	532 13 83-11	Decal Lift Handle(Lift Handle)
6	532 18 04-32	Decal 100 DBA	-	532 16 69-60	Decal By Pass Hydro
7	532 18 11-46	Decal Fender	-	532 18 10-91	Pad Footrest LH
8	532 14 54-98	Decal Read Owners Manual	-	532 18 10-90	Pad Footrest RH
9	532 19 10-84	Decal Chassis 122 Hydro	-	532 19 53-58	Manual Operator (Euro)
10	532 18 21-66	Decal Mower Cutfinger	-	532 19 53-59	Manual Operator (Scan)
12	532 14 08-37	Decal Saddle Brake Parking		532 19 56-97	Manual Parts

WHEELS AND TIRES



KEY NO.	PART NO.	DESCRIPTION
1 2 3 4 5 6	532 05 91-92 532 06 51-39 532 10 62-22 532 05 99-04 532 18 33-37 532 12 49-57	Cap Valve Tire Stem Valve Tire F Tm 15 x 6 0 - 6 Service Tube Front (Service Item Only) Rim Asm 6" front Service Fitting Grease (Front Wheel Only)
7 8 9 10 11	532 12 49-59 532 18 33-38 532 13 84-68 532 12 49-26 532 17 50-39 532 14 43-34	Bearing Flange (Front Wheel Only) Rim Asm 8"rear Service Tire R. TS 20 x 8-8 C. Service Tube Rear (Service Item Only) Cap, Hub Axle Blk 1.50 x 1.00 Tire, Sealant (10 oz. Tube)

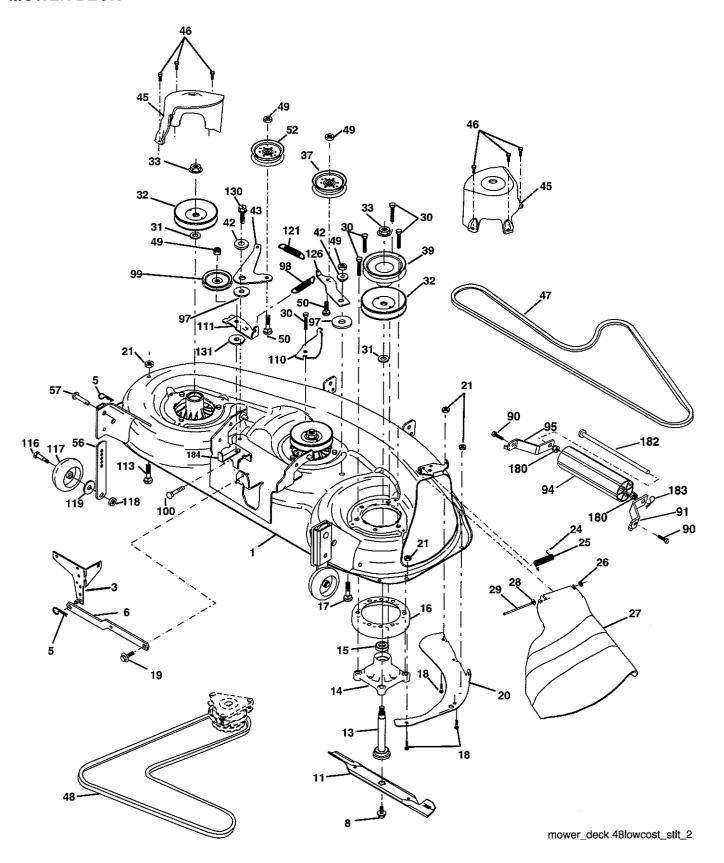
TRACTOR - MODEL NO. RE18H122 (96011005600), PRODUCT NO. 960 11 00-56 ENGINE



TRACTOR - MODEL NO. RE18H122 (96011005600), PRODUCT NO. 960 11 00-56 ENGINE

PART NO.	DESCRIPTION
532 17 07-71	Control Throt
817 72 04-08	Screw Thd Cut 1/4-20 x 1/2 Engine Briggs & Stratton Model 406577
	Order parts from engine manufacturer
532 14 97-23	Muffler Twin Lo-Twin
532 15 99-55	Tube, Manifold Lh
	Tube, Manifold Rh
	Bolt 5/16-18 Unc x 3/4 w/Sems
- -	Shield Browning Intek Gasket Muffler
	Tube Drain Oil Easy
	Screw, Thdrol 3/8-16 x 1-1/2 Tytt
532 16 98-37	Shield Brn/Dbr Guard
532 19 17-17	Choke Control
532 13 71-80	Kit Spark Arrestor (Flat Scrn)
	Tank Fuel 5.0 STLT w/o Sensor
	Cap Asm Fuel
	Clamp Hose Blk Line Fuel
	Plug Drain Oil Easy
	Stem Tank Fuel
817 00 06-12	Screw Hex Wsh Thdrol 3/8-16
532 18 39-06	Screw Socket Head 5/16-18 x 1
873 51 04-00	Nut Keps Hex 1/4-20 Unc
532 00 36-45	Bushing
	532 17 07-71 817 72 04-08 532 14 97-23 532 15 99-55 532 16 05-89 532 17 18-77 532 16 27-97 532 16 53-91 532 14 84-56 817 06 06-24 532 16 98-37 532 19 17-17 532 13 71-80 532 17 91-15 532 18 29-02 532 12 34-87 532 14 21-58 532 18 16-54 532 13 92-77 817 00 06-12 532 18 39-06

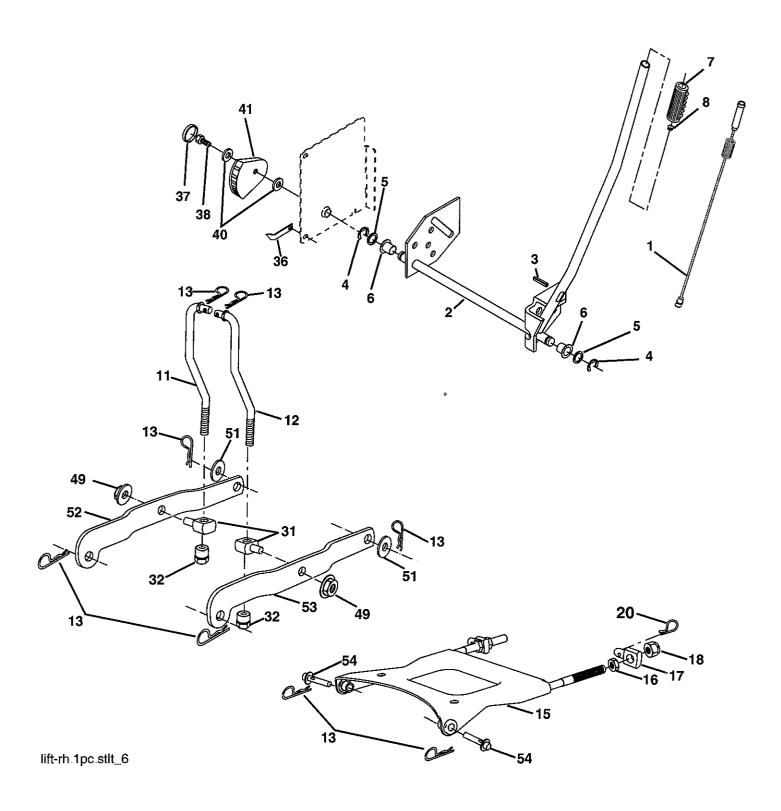
TRACTOR - MODEL NO. RE18H122 (96011005600), PRODUCT NO. 960 11 00-56 MOWER DECK



TRACTOR - MODEL NO. RE18H122 (96011005600), PRODUCT NO. 960 11 00-56 MOWER DECK

KEY NO.		DESCRIPTION	KEY NO.	PART NO.	DESCRIPTION
1	532 18 03-59	Deck Weldment Mower 48			Gr. 5
3	532 13 80-17	Bracket Asm., Sway Bar	52	532 17 58-20	Pulley Idler Flat 46 Pri. Drive
5	532 12 46-70	Retainer Spring	56	532 15 59-86	Bar Pnt Adjusting Wheel Gauge
ě	532 17 80-24	Bar Sway Deck	57	532 15 69-41	Pin Head Rivet
8	532 17 43-65	Bolt, 7/16 Asm. Blade	90	874 76 05-16	Bolt, Fin, Hex 5/16-18 x 1.0
11	532 18 00-54	Blade	91	532 18 05-35	Bracket, Asm Noseroller, RH 48
13	532 17 51-47	Shaft Asm	94	532 17 60-66	Roller, Nose 48"
14	532 17 43-58	Housing Mandrel 48"	95	532 18 05-34	Bracket, Asm Noseroller LH 48
15	532 11 04-85	Bearing, Ball, Mandrel	97	532 17 85-15	Washer Hardened
16	532 17 44-93	Stripper, Mower	98	532 17 94-79	Spring Primary Drive
17	872 11 06-10	Bolt Rdhd Sq Neck 3/8-16 x 1.25	99	532 18 99-93	Pulley Idler "V"
18	872 14 05-05	Bolt, Carriage 5/16-18 x 5/8	100	872 11 06-16	Bolt ŘDHD Sqnk 3/8-16 unc x 2
19	532 13 28-27	Bolt, Hex Head, Shoulder 5/16-18	110	532 17 50-16	Arm Spring Secondary
20	532 17 43-78	Baffle, Vortex Mower	111	532 17 46-10	Arm Spring Fixed Tension 48"
21	873 68 05-00	Nut, Crownlock 5/16-18 unc	113	872 11 05-06	Bolt Rdhd Sqnk 5/16-18 x 3/4
24	532 10 53-04	Cap, Sleeve	116	532 19 34-06	Bolt, Shoulder
25	532 17 81-02	Spring, Torsion	117	532 17 48-73	Gauge Wheel
26	532 11 04-52	Nut, Push	118	873 93 06-00	Nut, Centerlock 3/8-16 unc
27	532 18 17-07	Shield, Deflector Mower	119	819 12 14-14	Washer 3/8 x 7/8 x 14 Ga.
28	819 11 10-16	Washer 11/32 x 5/8 x 16 Ga.	121	532 17 43-71	Spring Secondary Drive
29	532 13 14-91	Rod, Hinge	126	532 17 43-72	Arm, Idler, Primary Deck
30	532 17 39-84	Screw, Thdroll, Washer Head	130	817 00 06-16	Screw 3/8-16 x 1.0
31	532 18 76-90	Washer, Spacer	131	819 13 16-06	Washer 13/32 x 1 x 6 Ga.
32	532 15 35-35	Pulley, Mandrel	180	873 80 05-00	Nut Lock 5/16-18
33	532 17 83-42	Nut, Flg. Top Lock Cntr. 9/16	182	532 17 91-27	Rod Roller Nose
37	532 17 79-68	Pulley, Idler, Flat	183	532 16 35-52	Retainer Spring
39	532 17 43-75	Pulley, Idler, Driven	184	532 17 39-79	Keeper Belt Idler
42	532 16 57-23	Spacer, Retainer		532 17 43-57	Mandrel Assembly (Includes
43	532 17 43-73	Arm, Idler Secondary			Housing, Shaft and Shaft Hard-
45	532 18 08-06	Cover, Mandrel Deck		500 40 47 04	ware Only-Pulley Not Included)
46	532 13 77-29	Screw, Thdroll. 1/4-20 x 5/8		532 18 17-04	Replacement Mower, Complete
47	532 18 08-08	V-Belt, Mower, Secondary			(Std deck-oreder separately nose
48	532 17 43-68	V-Belt, Mower, Primary			roller components key nos. 90, 91,
49	873 90 06-00	Nut 3/8-16 unc			94, 95, 180, 182, 183)
50	872 11 06-12	Bolt, Carriage 3/8-16 x 1-1/2	NOTE	: All componer	nt dimensions given in U.S. inches

TRACTOR - MODEL NO. RE18H122 (96011005600), PRODUCT NO. 960 11 00-56 MOWER LIFT



TRACTOR - MODEL NO. RE18H122 (96011005600), PRODUCT NO. 960 11 00-56 MOWER LIFT

KEY NO.	PART NO.	DESCRIPTION
1	532 15 94-61	Wire Asm Inner/Spring W/Plunger LT
2	532 15 94-76	Shaft Asm Lift RH w/Inf
3	532 18 88-22	Pin Groove 1 500 Zinc
4	812 00 00-02	E Ring #5133-62
5	819 21 16-21	Washer 21/32 x 1 x 21 Ga
6	532 12 01-83	Bearing Nylon Blk 629 Id
7	532 12 56-31	Grip Handle Fluted Blk
8 11	532 12 45-26 532 17 53-70	Button Plunger Link Lift LH
12	532 17 53-70	Link Lift RH
13	532 12 46-70	Retainer Spring
15	532 17 55-62	Plate Asm Susp Front
16	873 35 08-00	Nut Jam Hex 1/2-13 Unc
17	532 17 56-89	Trunnion
18	873 80 08-00	Nut Lock w/Wsh 1/2-13unc
20	532 16 35-52	Retainer Spring
31	532 17 62-05	Trunnion
32	532 17 59-94	Nut Lift Link 7/16-20
36	532 15 50-97	Indicator Height STLT
37	532 12 39-35	Plug Hole Blk 1.485/1.515 Dia.
38	817 06 05-16	Screw 5/16-18 x 1
40 41	819 11 24-10 532 15 50-98	Washer 11/32 x 1-1/2 10 Ga.
49	532 14 52-12	Scale Ind. Height Blk. Nut Hex Flange Lock
51	819 17 14-16	Washer 17/32 x 7/8 x 16 Ga.
52	532 17 53-78	Arm Susp. Rear Lh
53	532 17 58-02	Arm Susp. Rear Rh
54	532 17 55-60	Pin Flange