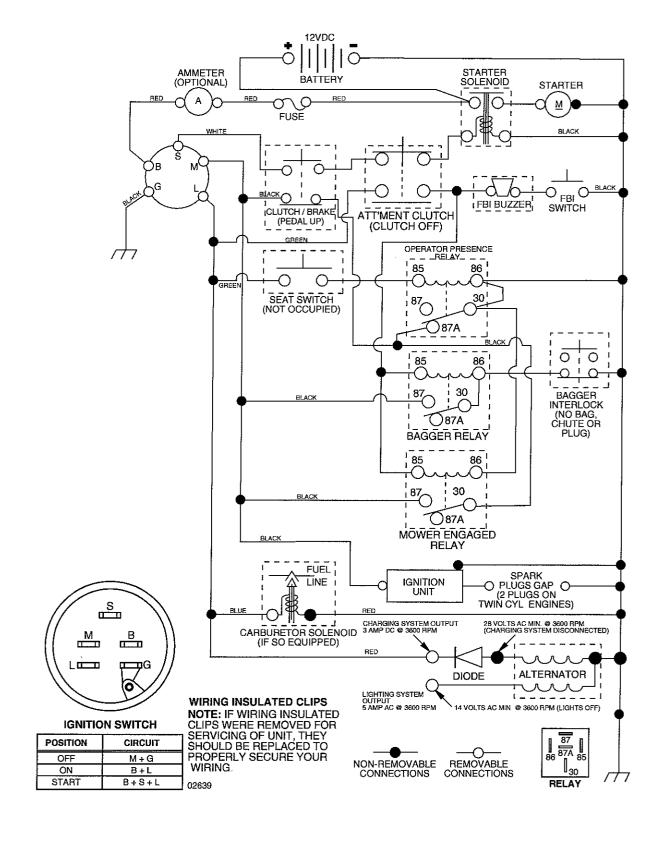
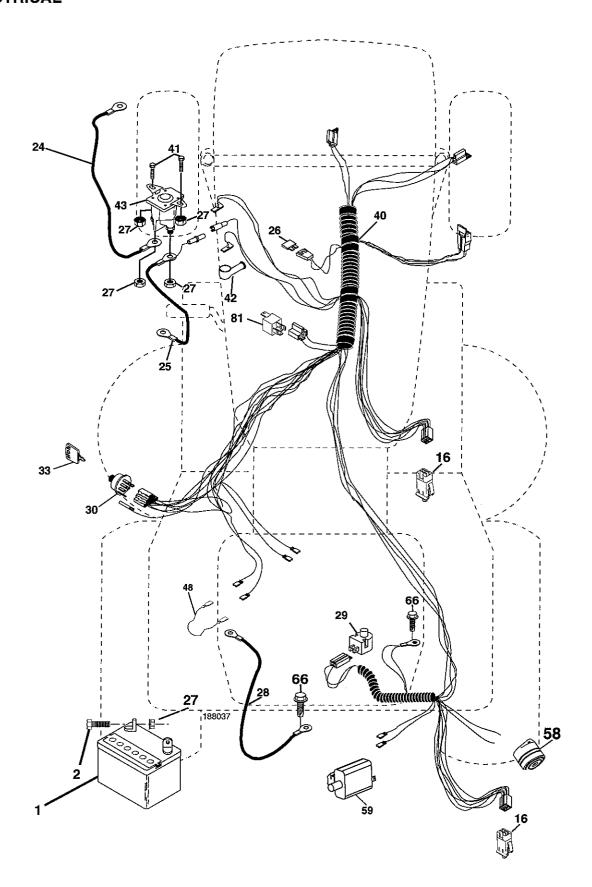
TRACTOR- -MODEL NO. RB135B92 (96061004200), PRODUCT NO. 960 61 00-42 SCHEMATIC



TRACTOR- -MODEL NO. RB135B92 (96061004200), PRODUCT NO. 960 61 00-42 ELECTRICAL

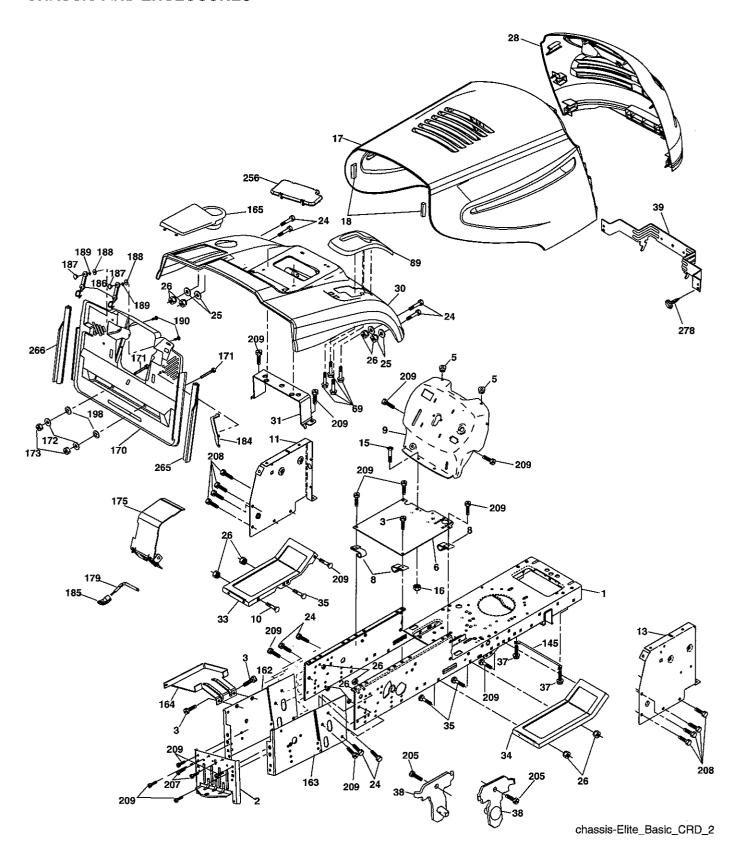


TRACTOR- -MODEL NO. RB135B92 (96061004200), PRODUCT NO. 960 61 00-42 ELECTRICAL

KEY NO.	PART NO.	DESCRIPTION
1	532 16 34-65	Battery
2	874 76 04-12	Bolt Hex Hd 1/4-20 unc x 3/4
16	532 17 61-38	Switch Interlock Push-In
24	532 12 47-80	Cable Starter 6 Ga. 11" Red
25	532 16 59-87	Cable Battery Crd 56" Red
26	532 17 51-58	Fuse 20 Amp
27	873 51 04-00	Nut Keps Hex 1/4-20 unc
28	532 12 77-25	Cable Ground 6 Ga 18" Black
29	532 12 13-05	Switch Plunger Normal Op Olive
30	532 17 55-67	Switch Ignition
33	532 14 04-01	Key Ign
40	532 18 80-37	Harness Ign
41	871 11 04-08	Bolt Flk Fin Hex 1/4-20 unc x 1/2
42	532 13 15-63	Cover Terminal Red
43	532 17 88-61	Solenoid
48	532 14 08-44	Adapter Ammeter Rectangular
58	532 16 94-19	Buzzer Crd
5 9	532 18 03-79	Switch FBI CRD
66	817 49 06-08	Screw Thdrol 3/8-16 x 1/2 Ty-Tt
81	532 10 97-48	Relay Asm

NOTE: All component dimensions given in U.S. inches. 1 inch = 25.4 mm.

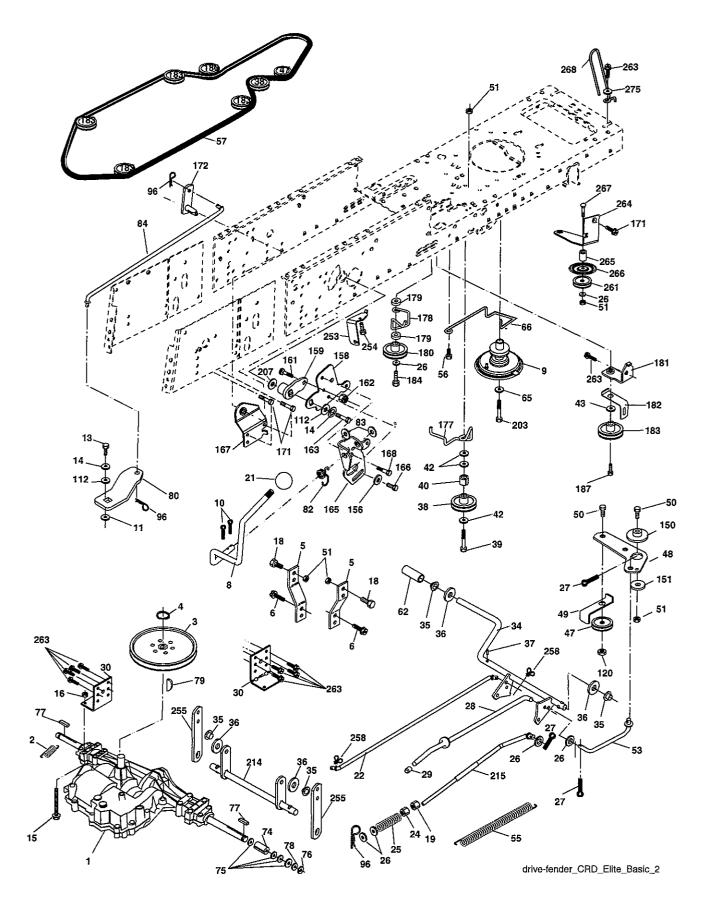
TRACTOR- -MODEL NO. RB135B92 (96061004200), PRODUCT NO. 960 61 00-42 CHASSIS AND ENCLOSURES



TRACTOR- -MODEL NO. RB135B92 (96061004200), PRODUCT NO. 960 61 00-42 CHASSIS AND ENCLOSURES

KEY NO.	PART NO.	DESCRIPTION	KEY NO.	PART NO.	DESCRIPTION
1	532 17 46-20	Chassis	164	532 16 56-05	Support Battery CRD
2	532 18 03-84	Drawbar	165	532 18 13-56	Cover Battery CRD Lt
3	817 06 06-12	Screw 3/8-16 x .75	170	532 17 88-62	Backplate CRD
5	532 15 52-72	Bumper Hood/Dash	171	872 14 06-20	Bolt Rdhd Sqnk 3/8-16 x 2-1/2
6	532 18 44-19	Saddle	,,,	0/2 / / 00 20	Gr. 5
8	532 12 64-71	Clip Insulator 13/32 Mtg. Hole	172	819 13 20-16	Washer 13/32 x 1-1/4 x 16 Ga.
9	532 19 46-88	Dash	173	873 51 06-00	Nut, Keps Hex 3/8-16 unc
10	872 14 06-08	Bolt, Carriage 3/8-16 x 3/4	175	532 18 82-03	Trap Door CRD
11	532 17 49-96	Panel, Dash, L.H.	179	532 18 82-02	Rod Pivot FBI CRD
13	532 18 69-52	Panel, Asm. Dash R.H.	184	532 17 46-62	Bracket Actuator Bagger CRD
15	874 18 05-12	Screw, Machine, Truss Head	185	532 18 11-01	Knob Rod
		5/16-18 unc x 3/4	186	532 16 07-93	Latch Asm Multch Bagger
16	873 51 05-00	Nut	187	532 12 50-04	Nut Weld .327/.304 #10-24
17	532 18 67-07	Hood Assembly	188	819 06 12-16	Washer #10
18	532 18 49-21	Bumper Hood	189	810 07 10-00	Washer Lock #10
24	874 78 06-16	Bolt	190	871 08 10-10	Screw Pan Hd Phillips 10-24 x 5/8
25	819 13 13-12	Washer 13/32 x 13/16 x 12 Ga.	198	532 16 89-37	Nut Push
26	873 80 06-00	Nut	205	817 49 06-08	Screw 3/8-16 x 1/2
28	532 18 67-18	Grille Lens Asm	207	817 67 05-08	Screw 5/16-18 x 1/2
30	532 18 13-59	Fender	208	817 67 06-08	Screw Thdrol 3/8-16 x 1/2
31	532 16 51-56	Bracket, Fender Support	209	817 00 06-12	Screw Hex Wsh Thdrol
33	532 18 11-93	Footrest, L.H.			3/8-16 x 3/4
34	532 18 11-94	Footrest, R.H.	256	532 18 13-61	Cover Fender Rack CRD
35	872 11 06-06	Bolt	265	532 18 57-04	Seal RH Side Bagger
37	817 49 05-08	Screw Thdrol 5/16-18 x 1/2 TYT	266	532 18 57-03	Seal LH Side Bagger
38	532 18 17-48	Bracket Asm Pivot Mower Rear	278	532 19 16-11	Screw 10 x 3/4 Single Lead Hex
39	532 17 47-14	Bracket Pivot		532 00 54-79	Plug, Button
69	532 14 24-32	Screw Hex 1/4-1/2		532 19 39-35	Plug Switch Light
89	532 18 13-88	Console			
145	532 15 65-24	Rod Pivot Chassis/Hood		- 411	
162	532 18 03-82	Bracket Exten Chassis Lh CRD	NOTE		at dimensions given in U.S. inches.
163	532 18 03-83	Bracket Exten Chassis Rh CRD		1 inch = 25.4	mm.

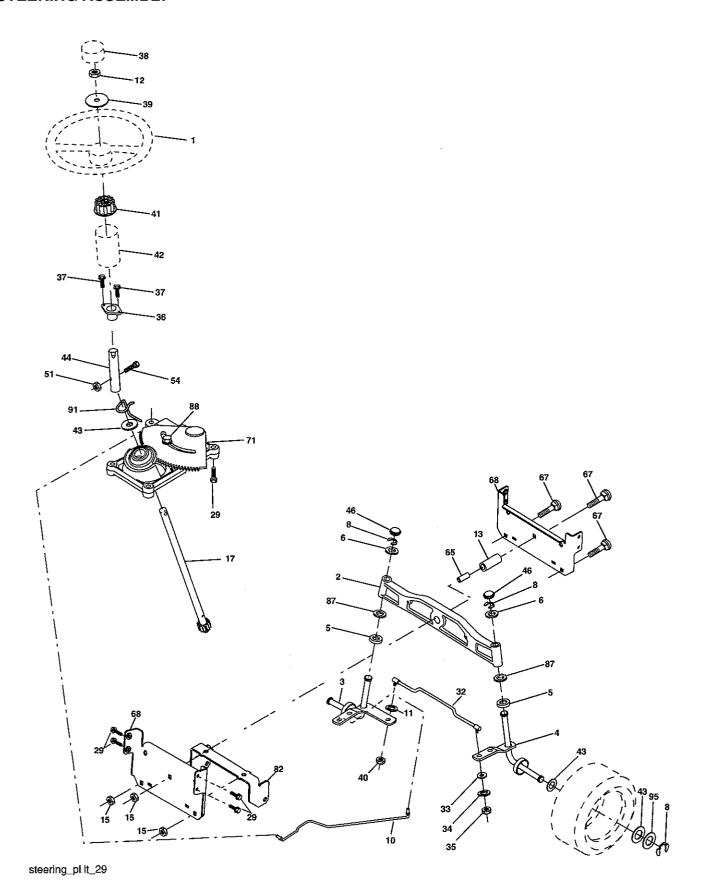
TRACTOR- -MODEL NO. RB135B92 (96061004200), PRODUCT NO. 960 61 00-42 DRIVE



TRACTOR- -MODEL NO. RB135B92 (96061004200), PRODUCT NO. 960 61 00-42 DRIVE

KEY NO.	PART NO.	DESCRIPTION	KEY NO.	PART NO.	DESCRIPTION
1		Transaxie Peerless 206-546	79	532 12 50-96	Key Woodruff
		Order parts from transaxle manu-	80	532 14 50-90	Arm Shift PMST 20" Tires
•	E00 44 00 00	facturer	82	532 16 57-11	Spring, Torsion
2	532 14 66-82	Spring Brake Return	83	819 17 12-16	Washer 17/32 x 3/4 x 16 Ga.
3 4	532 16 59-99	Pulley Transaxle	84	532 16 56-21	Link Shift CRD Pmst 18" Tires
5	812 00 00-28 532 12 15-20	Ring Retainer #5100-62	96	532 12 47-88	Spring, Retainer 1"
6	817 06 05-12	Strap torque 30 degrees Screw 5/16-18 x 3/4	112 120		Washer 9/32 x 3/4 x 10 Ga Nut Lock 3/8-16
8	532 16 56-19	Rod Shift Fender Adjust Lt	150		Bushing, Bellcrank Grnd Dr
9	532 18 03-54	Clutch Asm Noram	151	819 13 32-10	Washer 13/32 x 2 x 10 Ga.
10	876 02 04-16	Pin, Cotter 1/8 x 1	156	532 16 60-02	Washer Srred 5/16 ID x 1,125
11	532 10 57-01	Washer Plate Shf .3888 sq hole	158		Bracket Shift Mount
13	874 55 04-12	Bolt 1/4-28 unf Gr. 8 w/patch	159	532 18 39-00	Hub Tapered Flange Shift Lt
14	810 04 04-00	Washer, Lock Hvy Helical	161	872 14 04-06	Bolt Rdhd Sqnk 1/4-20 x 3/4 Gr 5
15 16	874 49 05-44	Bolt Hex FGHD 5/16-18 x Gr. 5	162		Nut Crownlock 1/4-20 unc
16 18	873 80 05-00 874 78 06-16	Nut, Lock Hex w/Ins 5/16-18 unc	163		Bolt Hex Fin 1/4-20 unc x 1 Gr 5
19	873 80 06-00	Bolt Hex 3/8-16 UNC x 1 Gr. 5 Nut, Lock Hex w/Wsh 3/8-16 unc	165 166		Bracket Pivot Lever
21	532 10 69-33	Knob Round 1/2-13 unc Blk	167		Screw 5/16-18 x 5/8 Bracket Support Shift CRD
22	532 17 56-07	Rod, Brake CRD Main	168		Bolt Shoulder 5/16-18 x .561
24	873 35 06-00	Nut	171		Screw Thdrol 3/8-16 x 1/2 Ty-Tt
25	532 10 68-88	Spring, Rod, Brake	172	532 16 56-35	Shaft Asm Shift Front CRD PMST
26	819 13 13-16	Washer 13/32 x 13/16 x 16 Ga.	177		Keeper Flat Idler 3.06" CRD
27	876 02 04-12	Pin, Cotter 1/8 x 3/4	178	532 16 59-33	Keeper Belt Idler 1.88" CRD
28 29	532 17 57-65 532 07 16-73	Rod, Parking Brake	179	532 12 09-58	Washer Sintered
30	532 07 10-73	Cap, Parking Brake Bracket, Mfg. Transaxle	180 181	532 16 56-30	Pulley Flat Composite 3.06"
34	532 17 55-78	Shaft, Asm Pedal Foot CRD	182	532 18 02-11 532 18 26-82	Bracket Idler Ground Drive CRD Keeper Belt 2.5" Od V-Idler CRD
35	532 12 01-83	Bearing, Nylon	183	532 18 60-07	Pulley V-Idler 2.50" Od CRD
36	819 21 16-16	Washer 21/32 x 1 x 16 Ga	184	817 49 06-44	Screw Hex wsh Thdrol 3/8-16 x
37	532 12 49-63	Pin, Roll 3/16 x 1"			2-3/4
38	532 16 59-36	Pulley, Flat	187	817 58 05-20	Screw 5/16-18 x 1,25
39	874 76 06-44	Bolt Fin Hex 3/8-16 unc x 2-3/4	203	871 17 07-80	Bolt Hex 7/16-20 x 5
40 42	532 12 49-65	Spacer, Split 395 x 59 Bzp	207		Washer Nylon
43	819 13 13-12 819 11 10-12	Washer 13/32 x 13/16 x 12 Ga. Washer 11/32 x 5/8 x 12 Ga.	214 215	532 17 56-09	Shaft Asm. Brake
47	532 12 77-83	Pulley, Idler, V Groove Plasito	253		Rod Brake Secondary Bracket Cable Chassis
48	532 15 44-07	Bellcrank Clutch Grnd Drv	254		Screw 3/8-16 x 1
49	532 12 32-05	Retainer, Belt Style Spring	255	532 17 56-08	Brace Shaft Brake
50	872 11 06-12	Bolt Carr Sh 3/8-16 x 1-1/2 Gr. 5			Clip Retainer
51	873 68 06-00	Nut, Crownlock 3/8-16 unc	261	532 13 14-94	Pulley Idler Flat Plated
53	532 10 57-10	Link, Clutch 7.66	263	817 00 06-12	Screw Hex Wsh THDR 3/8-16 x
	532 10 57-09	Spring, Return, Clutch	004		3/4
	817 06 06-20 532 16 56-31	Screw 3/8-16 x 1-1/4 V-Belt Kev PMST CRD	264	532 18 19-95	Bracket Clutch
	532 12 48-72	Cover, Pedal	265 266	532 18 20-13	Spacer Idler Chassis
		Washer	267	532 18 20-61 872 14 06-26	Shield Idler Bolt Rd Sqk 3/8-16 x 3-1/4
	532 15 47-78	Keeper, Belt Engine F-Proof	268	532 18 24-02	Guard Muffler OHV B&S RH
74	532 13 70-57	Spacer Axle	275	819 13 16-14	Washer 13/32 x 1 x 14 Ga.
75	532 12 17-49	Washer 25/32 x 1-1/4 x 16 Ga			The state of the s
		Ring, E	NOTE	: All componen	t dimensions given in U.S. inches
		Key, Square		1 inch = 25.4	mm
78	532 12 17-48	Washer 25/32 x 1-5/8 x 16 Ga.			

TRACTOR- -MODEL NO. RB135B92 (96061004200), PRODUCT NO. 960 61 00-42 STEERING ASSEMBLY

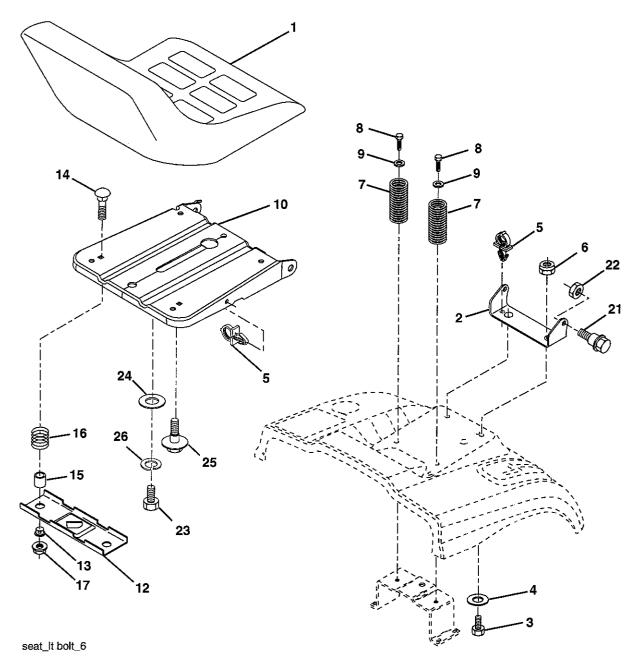


TRACTOR- -MODEL NO. RB135B92 (96061004200), PRODUCT NO. 960 61 00-42 STEERING ASSEMBLY

KEY	PART	
NO.	NO.	DESCRIPTION
1	532 18 67-80	Steering Wheel
2	532 18 47-06	Cast Iron Axle Assembly
3	532 16 98-40	Spindle Assembly, L.H.
4	532 16 98-39	Spindle Assembly, R.H.
5	532 12 49-31	Bearing, Race, Thrust, Hardened
6	532 12 17-48	Washer 25/32 x 1-5/8 x 16 Ga.
8	812 00 00-29	Ring, Klip
10	532 17 51-21	Link, Drag
11	810 04 06-00	Washer, Lock
12	873 94 08-00	Nut Hex Jam Toplock 1/2-20
13	532 13 65-18	Spacer Brg Axle Front
15	532 14 52-12	Nut, Hexflange Lock
17	532 18 06-41	Shaft Assembly, Steering
29 32	817 00 06-12	Screw, 3/8-16 x 3/4
32 33	532 17 01-62 819 11 12-16	Rod, Tie Washer 11/32 x 3/4 x 16 Ga.
34	810 04 05-00	Washer Lock Hvy Hlcl Spr 5/16
35	873 54 05-00	Nut Crownlock 5/16-24 unf
36	532 15 50-99	Bushing, Steering
37	532 15 29-27	Screw TT #I0-32 x 5 x 3/8 Flange
38	532 19 29-16	Cap Wheel Steer
39	819 18 38-12	Washer 9/16 x 2-3/8 x 12 Ga
40	873 54 06-00	Nut Crownlock 3/8-24
41	532 18 67-37	Adaptor, Steering Wheel
42	532 16 96-33	Boot, Steering Dash P/L Mtl
43	532 12 17-49	Washer 25/32 x 1-1/4 x 16 Ga.
44	532 18 06-40	Extension Steering
46	532 12 12-32	Cap, Spindle
51	873 54 04-00	Nut Crownlock 1/4-28
54	871 13 04-20	Bolt Hex 1/4-28 unf x 1-1/4
65	532 16 03-67	Spacer Brace Axle
67	872 11 06-18	Bolt Rdhd Sq 3/8-16 unc x 2-1/4
71	532 17 51-46	Steering Asm.
68	532 16 98-27	Brace Axle
82	532 16 98-35	Bracket Susp Chassis Front
87	532 17 39-66	Washer Flat .781 x 1-1/2 x .14
88	532 17 51-18	Bolt Shoulder 7/16-20 unc
91 05	532 17 55-53 532 18 89-67	Clip Steering
95	JJZ 10 09-0/	Washer Harden .793 x 1.637 x 060

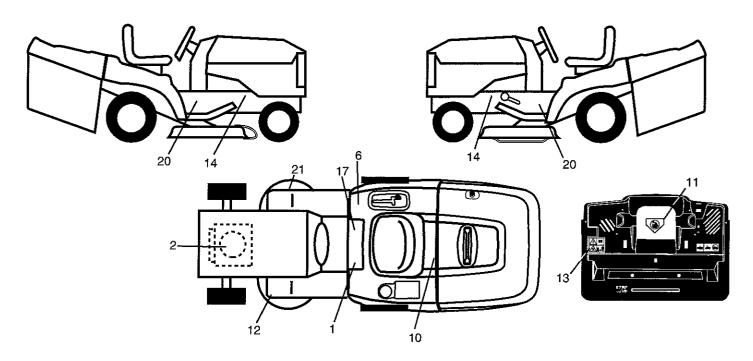
NOTE: All component dimensions given in U.S. inches. 1 inch = 25.4 mm.

TRACTOR--MODEL NO. RB135B92 (96061004200), PRODUCT NO. 960 61 00-42 SEAT ASSEMBLY



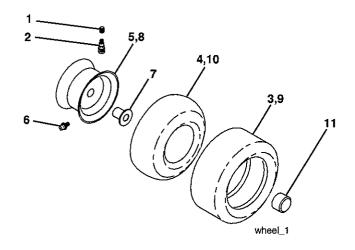
KEY NO.	PART NO.	DESCRIPTION	KEY NO.	PART NO.	DESCRIPTION
1 2 3 4 5 6 7 8 9 10 12	532 17 53-89 532 14 05-51 871 11 06-16 819 13 16-10 532 14 50-06 873 80 06-00 532 12 41-81 817 00 06-16 819 13 16-14 532 18 24-93 532 12 12-46	Seat Bracket Pnt Pivot Seat (blk) Bolt Fin Hex 3/8-16 unc x 1 Washer Flat 13/32 x 1 x 10 Ga. Clip Push In Hinged Nut Lock Hex 3/8-16 unc Spring Seat Cprsn 2 250 Blk Zi Screw 3/8-16 x 1-1/2 Washer 13/32 x 1 x 14 Ga. Pan Pnt Seat (blk) Bracket Pnt Mounting Switch	14 15 16 17 21 22 23 24 25 26	872 05 04-12 532 13 43-00 532 12 12-50 532 12 39-76 532 17 18-52 873 80 05-00 871 11 08-14 819 17 19-12 532 12 70-18 810 04 08-00	Bolt Rdhd Sht Nk 1/4-20 x 1-1/2 Spacer Split Spring Cprsn Plate SW 1.3 10 Ga. Nut Lock 1/4 Lge Flg Gr. 5 Zinc Bolt Shoulder 5/16-18 unc-2A Nut Hex Lock w/lns 5/16-18 Bolt Hex Black Washer 17/32 x 1-3/16 x 12 Ga. Bolt Shoulder 5/16-18 x 62 Washer Lock Hvy Hlcl Spr 1/2 at dimensions given in U.S. inches.
13	532 12 12-48	Bushing Snap Blk Nyl 50 Id		1 inch = 25.4	mm

TRACTOR- -MODEL NO. RB135B92 (96061004200), PRODUCT NO. 960 61 00-42 DECALS



KEY NO.	PART NO.	DESCRIPTION	KEY NO.	PART NO.	DESCRIPTION
13	532 14 54-98 532 18 94-55 532 18 04-32 532 14 50-05 532 18 21-66 532 15 97-37 532 18 04-35 532 15 97-36 532 14 08-37	Decal Read Owner's Manual Sym Decal Hp Engine Decal Fender 100 OB/CE Decal Bat Dan/Poi P/L Sym Wpn Decal Mower Cut Finger Symbol Decal Brake/Clutch Symbol Lt Decal Warn Back Plate CRD Decal Chassis Hot Muffler Decal Saddle Brake Parking	20 21 — — — — —	532 18 96-96 532 16 62-86 532 18 10-90 532 13 83-11 532 18 26-21 532 18 10-91 532 19 33-59 532 19 52-42	Decal Chassis Decal Hex Belt Sch 92 CRD Pad Footrest RH Decal Lift Handle Decal Bagger Frame Pad Footrest LH Manual Operator's (Euro) Manual Parts

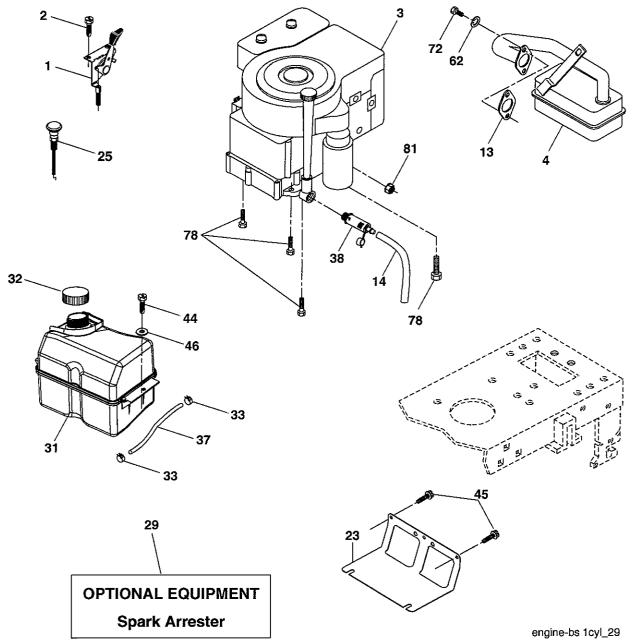
WHEELS & TIRES



KEY NO.	PART NO.	DESCRIPTION
1	532 05 91-92	Cap Value Tire
2	532 06 51-39	Stem Value
3	532 12 41-57	Tire FTs 15 x 6 0 - 6 Service
4	532 05 99-04	Tube Inner Front #35060
5	532 18 33-37	Rim Asm 6" front Service
6	532 12 49-57	Fitting Grease
7	532 12 49-59	Bearing Flange
8	532 18 33-38	Rim Asm 8" rear Service
9	532 12 39-69	Tire RTs 18 x 9.5-8 C. Service
10	532 12 49-26	Tube Rear 9 5 x 8 Service
11	532 17 50-39	Cap Axle Blk 1 50 x 1 00
	532 14 43-34	Sealant, Tire (10 oz. tube)

NOTE: All component dimensions given in U.S. inches 1 inch = 25.4 mm

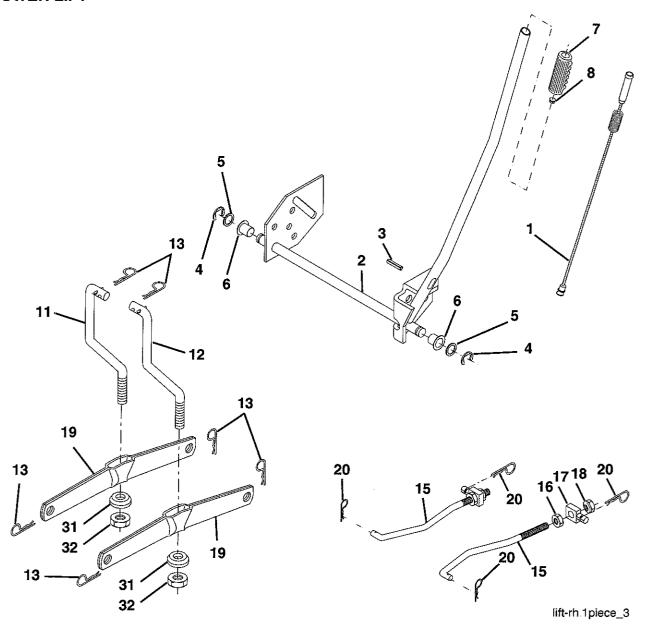
TRACTOR- -MODEL NO. RB135B92 (96061004200), PRODUCT NO. 960 61 00-42 ENGINE



KEY PART KEY PART NO. NO. **DESCRIPTION DESCRIPTION** NO. NO. 532 17 05-51 Control Throttle /Choke 33 Clamp Hose Blk 532 12 34-87 2 817 72 04-08 Screw Hex Thd Cut 1/4-20 x 5/8 T 532 13 70-40 Line Fuel 20" 37 3 Engine B&S Model 21B807 532 18 16-54 Plug Drain Oil Easy 38 (Order Parts from Engine Manu-817 67 04-12 Screw Hexwsh Thdrol 44 facturer) 3/8-16 x 3/4 532 17 97-58 Muffler Exhaust Screw 3/8-16 x 3/4 45 817 00 06-12 532 16 52-91 Washer 9/32 x 7/8 x 16 Ga... 13 Gasket 46 819 09 14-16 532 14 84-56 Tube Drain Oil Easy 810 04 05-00 14 62 Washer Lock Hvy HLCL Spr 5/16 23 532 16 98-37 Shield Browning/Debris Guard 72 871 07 05-12 Screw Hex HD Cap 5/16-18 x 3/4 25 532 19 06-95 Control Choke Screw 3/8-16 x 1-1/4 817 06 06-20 78 29 532 13 71-80 Arrestor Spark 873 51 04-00 Nut Keps Hex 1/4-20 unc 31 532 18 55-34 Tank Fuel NOTE: All component dimensions given in U.S. inches 32 532 14 05-27 Cap Asm Fule Top Vent N/Lany

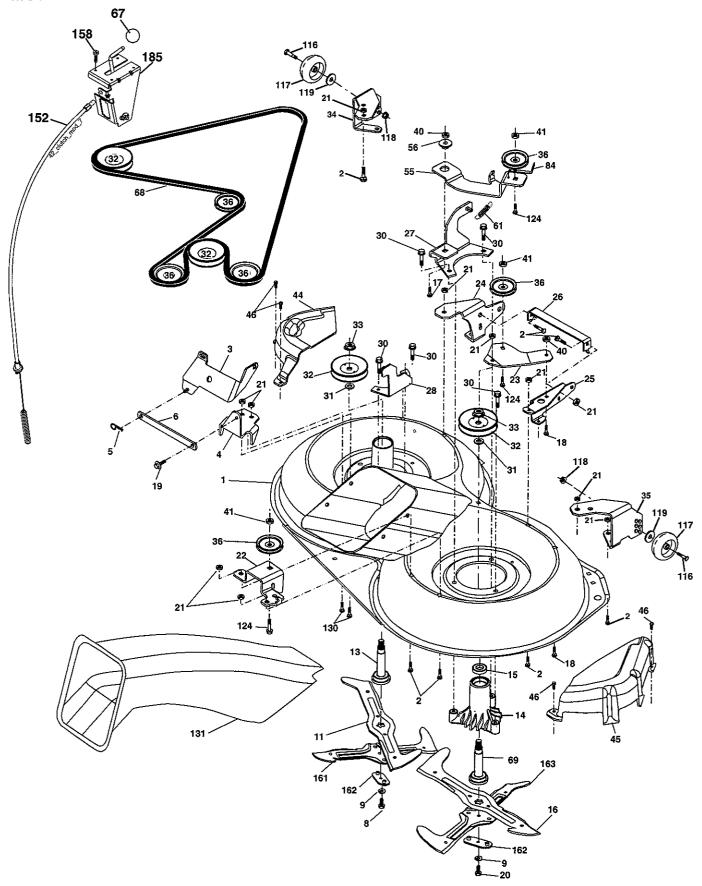
1 inch = 25.4 mm

TRACTOR- -MODEL NO. RB135B92 (96061004200), PRODUCT NO. 960 61 00-42 MOWER LIFT



KEY NO.	PART NO.	DESCRIPTION	KEY NO.	PART NO.	DESCRIPTION
1	532 15 94-61	Washer Asm Inner Spring W/	13	532 12 46-70	Retainer Spring
		Plunger	15	532 17 32-88	Link Front
2	532 15 94-76	Shaft Asm. Lift	16	873 35 08-00	Nut Jam Hex 1/2-13 unc
3	532 18 88-22	Pin Groove	17	532 17 56-89	Trunnion Blk Zinc
4	812 00 00-02	E Ring #5133-62	18	873 80 08-00	Nut Lock w/Wsh 1/2-13 unc
5	819 21 16-21	Washer 21/32 x 1 x 21 Ga.	19	532 13 98-68	Arm Suspension Mower
6	532 12 01-83	Bearing Nylong	20	532 16 35-52	Retainer Spring
7	532 10 94-13	Grip Handle Bicycle	31	532 16 98-65	
8	532 12 45-26	Button Plunger Black	32	873 54 06-00	Nut Crownlock 3/8-24
11 12	532 16 58-29 532 16 58-31	Link Asm Lift L.H. Link Asm Lift R.H.	NOTI	E: All componer	nt dimensions given in U.S. inches

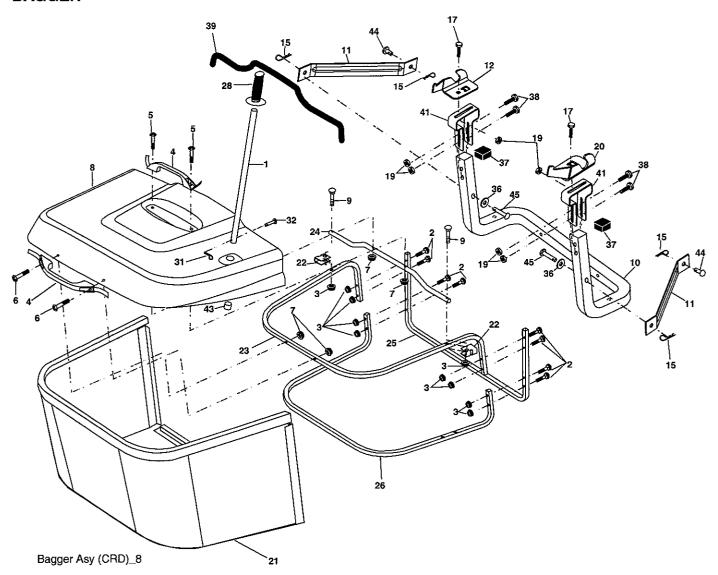
TRACTOR- -MODEL NO. RB135B92 (96061004200), PRODUCT NO. 960 61 00-42 MOWER



TRACTOR- -MODEL NO. RB135B92 (96061004200), PRODUCT NO. 960 61 00-42 MOWER

KEY		DECORIDATION		PART	
NO.	NO.	DESCRIPTION	NO.	NO.	DESCRIPTION
1	532 16 55-52	Housing Asm. Mower	40	873 68 06-00	Nut Crownlock 3/8-16 unc
2	872 14 05-06	Bolt Rdhd Sqnk 5/16-18 unc x 3/4	41	873 90 06-00	Nut Lock FLg 3/8-16 unc
3	532 16 55-69	Bracket Asm. S-Bar Chass	44	532 17 55-38	Cover Mandrel Lh
4	532 16 55-58	Bracket Bar Sway Deck	45	532 17 55-39	Cover Mandrel Rh
5	532 12 46-70	Retainer Spring	46	532 13 77-29	Screw Thd Roll 1/4-20 x 5/8
6	532 16 55-57	Bar Sway	55	532 16 54-45	Arm Idler
8	532 18 17-12	Bolt 3/8-24 x 1.25 Gr. 8 Patched	56	532 16 57-23	Spacer Retainer PM Mower
9	810 03 06-00	Washer Lock Hvy 3/8 Unplated	61	532 16 59-45	Spring Tension Belt
11	532 18 63-85	Blade 3-1 Lh	67	532 10 69-32	Knob Rd 3/8-16 Plstc Thds Blk
13	532 13 76-45	Shaft Asm, W/Lower Bearing	68	532 18 02-17	Hex-Belt 92 Mower
14	532 12 87-74	Housing Mandrel Vented (Machd)	69	532 16 54-82	Shaft Asm W/Lwr Brg Rh Thd CRD
15	532 11 04-85	Bearing Ball Mandrel	84	532 15 60-85	Keeper Belt Idler
16	532 18 63-86	Blade 3-1 Rh	116	532 18 42-19	Bolt Shoulder
17	872 14 06-10	Bolt Carriage 3/8-16 x 1-1/4	117	532 17 48-73	Wheel Gage Donut Wide
18	872 11 06-06	Bolt Rdhd Sqnk 3/8-16 x 3/4	118	873 93 06-00	Nut Centerlock 3/8-16 unc
19	532 13 28-27	Bolt Shoulder 5/16-18 Thd Form	119	819 12 14-14	Washer 3/8 x 7/8 x 14 Ga.
20	532 18 17-13	Bolt 3/8-24 x 1 25 Gr 8 Ptch Lhthd	124	872 11 06-12	Bolt Carr Sh 3/8-16 x 1-1/2 Gr. 5
21	873 68 05-00	Nut Crown Lock 5/16-18	130	872 11 05-06	Bolt Rdhdsqnk 5/16-18 unc x 3/4
22	532 16 52-43	Bracket Idler Sprt RR	131	532 16 56-61	Chute Bagger CRD
23	532 16 54-46	Bracket Idler Sprt RF	152	532 17 60-74	Cable Clutch CRD Service
24	532 16 52-42	Bracket Suspension LF	158	817 72 04-08	Screw Hex Thdcut 1/4-20 x 5/8
25	532 16 52-44	Bracket Suspension RF	161	532 18 63-87	Blade Cross Lh 92
26	532 16 52-37	Brace Support Susp Frt CRD	162	532 18 08-78	Adpater Blade Cross
27	532 16 55-68	Bracket Asm. Susp RR	163	532 18 63-88	Blade Cross Rh 92
28	532 16 55-67	Bracket Asm. Susp LR	185	532 18 82-34	Head Asm Cable Clutch
30	532 17 39-84	Screw Thd Rolling Washer Head		532 18 18-57	Mandrel Asm Service
31	532 18 76-90	Washer Spacer		532 18 18-58	Mandrel Asm CRD Lh Threads SVC
32	532 15 35-31	Mandrel Pulleys 36 & 46		532 18 85-23	Replacement Mower Complete (Std.
33	532 17 83-42	Nut Flg Top Lock			deck order separately gauge wheel
34	532 16 52-39	Bracket Gauge Wheel Lf			components key nos. 116-119)
35	532 16 52-38	Bracket Gauge Wheel Rf	NOTE	i Alloomponon	t dimensione given in H.C. inches
36	532 14 67-63	Pulley Idler V-Groove Dim 4.25	NUIE	:: All componen 1 inch = 25.4	t dimensions given in U.S. inches
				, 111011 - 20.T	

TRACTOR- -MODEL NO. RB135B92 (96061004200), PRODUCT NO. 960 61 00-42 BAGGER



KEY NO.	PART NO.	DESCRIPTION	KEY NO.	PART NO.	DESCRIPTION
1	532 16 52-49	Tube Handle Bagger CRD	24	532 16 57-83	Tube Pivot Bagger CRD
2	872 14 04-16	Bolt Carriage 1/4-20 x 2.0 Gr. 5	25	532 18 01-24	Tube Front Bagger CRD
3	532 12 39-76	Nut Lock 1/4 Lge Flg Gr. 5 Zinc	26	532 16 57-85	Tube Lower Bagger CRD
4	532 16 99-16	Handle Bagger w/Lvrs Gr. 5 Zinc	28	532 16 57-87	Grip Handle Black
5	874 98 10-24	Screw Pan Head #10-24 x 1.50 Blk	31	532 16 94-84	Retainer Clip
6	874 98 10-32	Screw Pan Hd	32	532 12 68-75	Rivet Rd Hd Drilled 3/8 Dia
7	873 40 10-00	Nut Wiz Lock Hex Serr/Hd #10-24	36	819 13 20-12	Washer 13/32 x 1-1/4 x 12 Ga.
8	532 18 13-54	Cover Bagger Steel	37	532 17 54-01	Plug Support Bagger CRD
9	872 14 04-18	Bolt Carriage 1/4-20 x 2.25d x Gr.5	38	872 01 05-20	Bolt 5/16-18 x 2-1/2
10	532 18 12-82	Tube Support Bagger CRD	39	532 18 09-85	Seal Trim 37"
11	532 16 57-19	Bracket Support Upper Bag CRD	41	532 16 96-83	Bracket Vert Adj Bagger CRD
12	532 18 88-48	Bracket Pivot LH	43	532 17 40-83	Plug Tubing End
15	532 12 46-70	Retainer Spring	44	532 19 33-12	Pin Clevis 3/8 x 11/16
17	872 14 05-06	Bolt Rdhd Sht Sank 5/16-18 unc x	45	532 19 33-13	Pin Clevis 3/8 x 2.00
1.7	072 14 00 00	3/4			
19	873 90 05-00	Nut Lock Hex Flange 5/16-18			
20	532 18 88-47	Bracket Pivot RH			
21	532 18 08-80	Bag Asm CRD	NOTE		4 -ti
22	532 16 57-81	Bracket Side Bagger CRD	NOIE		nt dimensions given in U.S. inches
23	532 16 57-82	Tube Upper Bagger CRD		1 inch = 25.4	IIIII