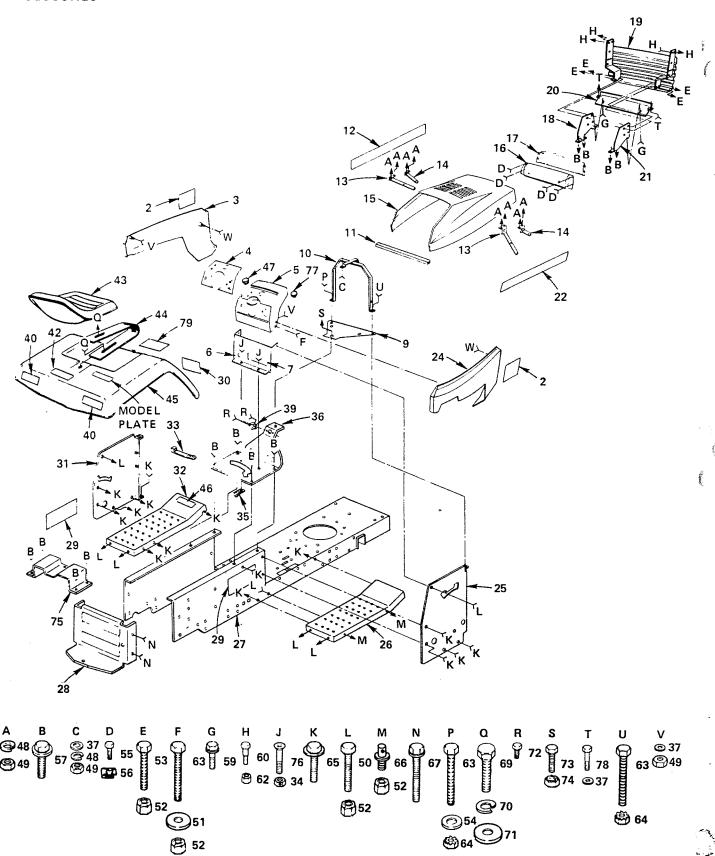


ROPER LAWN TRACTOR-MODEL NUMBER LT110ER

ELECTRICAL

KEY NO.	PART NO.	DESCRIPTION	KEY NO.	PART NO.	DESCRIPTION
		*Wing Nut 1/4 - 20 Washer 9/32 x 5/8 x 16 Ga. Guard - Terminal Battery Bolt (Bolt - Carriage, Rd. Hd. Sq. Neck 1/4 - 20 x 7 - 1/2) Battery Battery Tray Harness - Ignition Clip 3/8 Insulated Clip Harness - Light Socket Bulb - Light Tube - Battery Tray Cable Tie Switch - Interlock Cable - Battery (Battery to Solenoid) Ignition Switch Lockwasher - Internal Tooth 5/8 Nut - Hex 5/8 - 32 Key Solenoid Switch - Light Nut - Hex 1/4 - 20	NO. 24 26 27 30 31 32 33 34 35 36 37 39 40 43 45 46 47 48 49 51 52	NO. 5907J 719J 2955J 17541208 2751R 6999R 10090400 73350400 74780408 73510400 11050400 11050400 10040400 6374R 9433R 6009J 6952J 6953J 6951J 102501X 235R	Cable - Battery (Solenoid to Starter) Terminal Cover (For Solenoid) Cable - Battery (Battery to Ground) Screw - Hex Washer Hd, Thd. Rolling Type TT No. 12 - 24 x 1/2 Clip - Fuel Line Clamp - Hose Lockwasher 1/4 *Nut - Hex Jam 1/4 - 20 *Bolt - Hex 1/4 - 20 x 1/2 Gr. 5 Nut - Keps, Hex 1/4 - 20 *Bolt - Hex 1/4 - 20 x 3/4 *Nut - Hex 1/4 - 20 Washer - Lock 1/4 Ext. Tooth *Lockwasher 1/4 Fuse - 30 Amp. Ammeter Bracket - Ammeter Lockwasher No. 10 Nut No. 10 Washer 7/32 x 1 2 x 18 Ga. Loop - Wire Clip - Insulated
23	7320R	Nut - Hex Face -	53 54 	11030400 105737X 101539X 109144X	Lockwasher - Int. Ext. 1-4 Switch - Interlock Sheet - Instruction, Tractor 15 ⁰ Slope Owners Manual

^{*}STANDARD HARDWARE-PURCHASE LOCALLY



ROPER LAWN TRACTOR-MODEL NUMBER LT110ER

ENCLOSURES

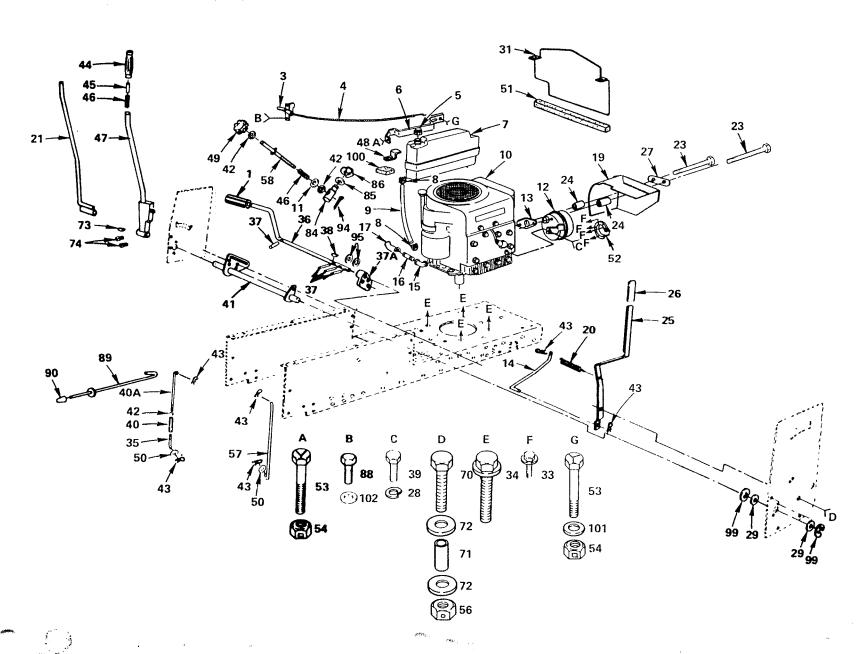
KEY NO.	PART NO.	DESCRIPTION	KEY NO.	PART NO.	DESCRIPTION
2	108563X	Decal - Side Panel, 11 H.P.	42	104810X	Decal - Fender, Roper
3	104803X358	Panel - Side, L.H.	43	106855X	Seat
4	105414X	Decal - Dash	44	4132J	Spring - Seat
5	106099X	Dashboard	45	105540X	Fender
6	104783X	Dash Assembly - Lower	46	4900J	Decal - Clutch/Brake
7	8497J	Decal - Instruction	47	8022J	Plug - Dash
9	7578J	Plate - Support, Battery	48	10090400	*Washer - Lock 1/4
10	104786X	Support Assembly - Dash	49	73220400	*Nut - Hex 1/4 - 20
11	105037X	Foam - Strip	50	74760612	*Bolt - Hex 3/8 - 16 x 3/4
12	104643X	Decal - Hood, L.H.	51	19131312	Washer 13/32 x 13/16 x 12 Ga.
13	106784X	Strap Assembly - Hinge, Rear	52	73680600	Nut - Crownlock 3/8 - 16
14	104618X	Strap Assembly - Hinge, Front	53	74760616	*Bolt - Hex 3/8 - 16 x 1
15	104612X358	Hood	54	19131316	*Washer 13/32 x 13/16 x 16 Ga.
16	104613X	Bezel Assembly	55	17211010	Screw - Hex Washer Hd. Tapping
17	106395X	Lens			10 - 16 × 5/8
18	104632X	Support - Grill, L.H.	56	104755X	"J" Fastener
19	104801X	Grill Assembly	57	17490612	Screw - Hex Washer Hd. Thd. Rolling
20	104634X358				3/8 - 16 x 3/4 Type TT
21	104633X	Support - Grill, R.H.	59	17490512	Screw - Hex Washer Hd. Thd. Rolling
22	104644X	Decal - Hood, R.H.			5/16 - 18 x 3/4 Type TT
24		Panel - Side, R.H.	60	7605J	Bolt - Shoulder 1/4 - 20
25	101599X	Panel - Dash, R.H.	62	73680400	Nut - Crownlock 1/4 - 20
26		Footrest - R.H.	63	74760620	*Bolt - Hex 3/8 - 16 x 1 - 1/4
27	108308X	Chassis	64	73510600	Nut - Keps 3/8 - 16
28	102481X	Drawbar	65	17490608	Screw - Hex Washer Hd. Thd. Forming
29	104808X	Decal - Frame			3/8 - 16 x 1/2 Type TT
30	4910J	Decal - Caution	66	100663K	Pin - Suspension
31	102505X	Panel - Dash, L.H.	67	17490616	Screw - Hex Washer Hd. Thd. Rolling
32	100657N358				3/8 - 16 x 1 Type TT
33	7192J	Tie - Cable	69	74780816	*Bolt - Hex 1/2 - 13 x 1 Gr. 5
34	73680500	Locknut - Gripco 5/16 -18	70	10110800	*Washer - Lock 1/2
35	2751R	Clip - Fuel Line	71	19171912	Washer 17/32 x 1 - 3/8 x 12
36	108263X	Saddle	72	17431008	Screw - Hex Head Self Tapping No.
37	19091216	Washer 9/32 x 3/4 x 16 Ga。			10 - 16 x 1/2 Type B
39	1554J	Bushing - Steering	73	74780512	*Bolt - Hex 5/16 - 18 x 3/4 Gr. 5
40	104637X	Reflector - Tailight	74 75 ~	73510500	Nut - Keps 5/16 - 18_
-70			75 [~]	677A527	Bracket Assembly - Fender
			76	74180512	Screw - Mach. Cr. Tr. Hd. 5/16 - 18 x 3/4
			77	5479J	Plug - Dash
	•	•	78	17490412	Screw - Hex Washer Hd. 1/4 - 20 x 3/4
			79	106974X	Decal - Opei - Caution

^{*}STANDARD HARDWARE--PURCHASE LOCALLY

© 37 © 37 © 49

ROPER LAWN TRACTOR-MODEL NUMBER LT110ER

POWER & MECHANICAL CONTROLS GROUP



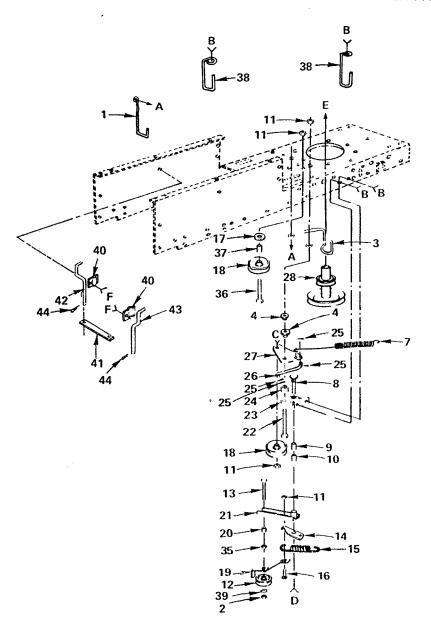
.

ROPER LAWN TRACTOR-MODEL NUMBER LT110ER

POWER & MECHANICAL CONTROLS GROUP

KEY NO.	PART NO.	DESCRIPTION	KEY NO.	PART NO.	DESCRIPTION
1	8883R	Pedal Cover	41	108374X	Shaft Assembly - Lift
3	61159	Knob - Throttle Control	42	73350600	* Nut - Hex Jam 3/8 - 16
4	101336K	Control - Throttle (Inc. Key No. 3)	43	4939M	Retainer Spring
5	8504J	Fuel Cap	44	2895H	Grip - Handle
6	104800X	Support -Tank, Fuel	45	105723X	Plunger - Lever, Hand
7	3615J	Tank - Fuel	46	2876H	Spring
8	6999R	Hose Clamp	, 47	104597X	Lever Assembly, Hand Kit (Inc. Key
9	7833R	Fuel Line	, ,,	10.00,	No's, 45, 46 and 2 each 74)
10	253707	Engine Briggs & Stratton 11 H.P	48	104799X	Brace - Tank
, 0	200.0.	Type No. 0154-01	49	100734K	Handle - Adjust, Lift
11	19131016	Washer 13/32 x 5/8 x 16 Ga.,	50	19131316	*Washer 13/32 x 13/16 x 16 Ga.
12	101273M	Muffler	51	104915X	Strip - Foam 14.5"
13	1407J	Gasket - Exhaust	52	101326L	Deflector - Muffler
14	105021X	Rod - Clutch, Mower	53	74780512	*Bolt - Hex 5/16 - 18 x 3/4 Gr. 5
15	13240300	90° Street Elbow 3/8 NPT	54	73680500	Locknut 5/16 - 18 Gr. B
16	13280328	Std. Pipe Nipple 3/8 - 18 NPT x 3 - 1/2	56	73680600	Locknut 3/8 - 16
17	13200300	90° Elbow 3/8 NPT	57	106663X	Link - Lift, Nonadjust
19	104910X	Baffle Assembly - Muffler	58	100735K	Rod - Adjust, Lift
20	102727X	Spring - Extension	70	74760620	* Bolt - Hex 3/8 - 16 x 1 - 1/4
21	104598X	Rod Assembly - Lever	71	100644K	Bushing - Handle, Clutch
23	74780572	Bolt - Hex 5/16 - 18 x 4 - 1/2	72	19121612	Washer $3/8 \times 1 \times 12$ Ga.
24	101496X	Spacer - Split	73	8330H	Woodruff Key 1/4 x 1
25	104790X	Handle - Clutch Attachment .	74	23180606	Set Screw - Hex Socket Forged Headless
26	4617J	Grip - Handle			3/8 - 16 x 3/8
27	104909X	Clip - Muffler	84	101272K	Trunion - Stop, Depth
28	10040400	* Lockwasher 1/4	85	19151216	Washer 15/32 x 3/4 x 16 Ga.
29	19292016	Washer 29/32 x 1 - 1/4 x 16 Ga.	86	12000037	Klip Ring
31	104913X	Baffle - Vertical	88	17720410	Screw Hex Washer Head Thread Cutting
33	17210806	Screw - Hex Washer Hd. No. 8 - 32 x 3/8	0.0	00001	$1/4 \cdot 20 \times 5/8$
34	17490620	Screw - Hex Washer Hd. Thread	89	8680J	Rod - Brake, Park
		Rolling 3/8 - 16 x 1 - 1/4 Type TT	90	71673	Plunger Cap
35	106662X	Link - Lift, Lower, L.H.	94	76020308	Cotter Pin 3/32 x 1/2
36	8334J	Shaft - Pedal, Foot	95	19252016	Washer 25/32 x 1 - 1/4 x 16 Ga.
37	1572H	Roll Pin 3/16 x 1	99	12000029	Klip Ring Pad Spacei
37A	100639C	Arm - Brake	100 101	6431J 19111416	Washer 11/32 x 7/8 x 16 Ga.
38	2228M	Woodruff Key	102	19091016	*Washer 9/32 x 5/8 x 16 Ga.
39	74780408	*Bolt - Hex 1/4 - 20 x 1/2 Gr. 5	102		RD HARDWARE PURCHASE LOCALLY
40	6417H	Turnbuckle		.,,,,,,,,,,,,,,,,,,,,,,,,,,,,,,,,,,,,,,	1 1 1 1 1 1 1 1 1 1 1 1 1 1 1 1 1 1 1 1
40A	106185X	Link Lift, Upper, L.H.		(012)	TOTAL COURPMENT

DRIVE GROUP



- 28

ROPER LAWN TRACTOR-MODEL NUMBER LT110ER

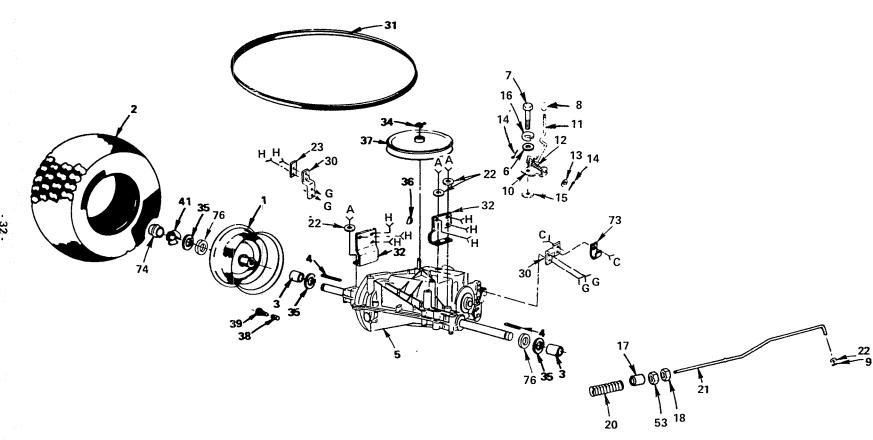
DRIVE GROUP

KEY NO.	PART NO.	DESCRIPTION		KEY NO.	PART NO.	DESCRIPTION
1	100697C	Guide • Belt, Lower, Engine Pulley		24	101278K	Spacer
2	73850600	Nut - Centerlock 3/8 - 16		25	76020412	Pin - Cotter 1/8 x 3/4
3	100505C	Guide - Belt, Pulley, Engine		26	105374X	Link - Bellcrank, Clutch
4	102975X	Spacer - Bellcrank		27	105373X	Bellcrank - Clutch
6	19131312	Washer 13/32 x 13/16 x 12 Ga.		28	100613N	Pulley - Engine
7	100640L	Spring - Clutch		29	74760616	*Bolt - Hex 3/8 - 16 x 1
8	72140620	Bolt Rd, Hd. Sq. Neck Carriage		31	72240606	Bolt - Rd. Hd. Sq. Neck
8	/2140620	3/8 16 x 2 - 1/2 Gr. 5				3/8 - 16 × 3/4
0	70001			32	72140612	Bolt - Rd. Hd, Sq. Neck Carriage
9	7835J	Bearing - Idler				3/8 - 16 × 1 - 1/2
10	7834J	Liner - Bearing		33	74770720	Bolt - Hex 7/16 - 20 x 1 - 1/4
11	73680600	Nut - Crownlock 3/8 - 16		34	10040700	*Washer - Lock 7/16
12	102932X	Idler - Flat		35	73220600	*Nut - Hex 3/8 - 16
13	74930644	Bolt - Hex 3/8 - 16 x 2 - 3/4 Full Thd.		36	74760644	*Bolt - Hex 3/8 - 16 x 2 - 3/4
14	100837L	Bellcrank - Clutch		37	101279K	Spacer - Split
15	101383X	Spring - Extension		38	104777X	Retainer - Belt, Chassis
16	72140612	Bolt - Rd. Hd. Sq. Neck Carriage		39	19131316	*Washer 13/32 x 13/16 x 16 Ga.
		3/8 - 16 x 1 - 1/2		40	106190X	Clamp
17	19132012	Washer 13/32 x 1 - 1/4 x 12 Ga.		41	106294X	Strap - Locator
18	39 26 J	Idler - Flat	•	42	108331X	Keeper, Belt, L.H.
19	100681K	Guard - Belt, Mower		43	108332X	Keeper, Belt, R.H.
20	100682K	Spacer - Split		44	4921H	Spring - Retainer
21	100679L	Arm Assembly Idler		45	74760512	*Bolt, Hex 5/16 - 18 x 3/4
22	74760656	Bolt - Hex 3/8 - 16 x 3 - 1/2		46	73680500	Nut, Lock 5/16 - 18
23	100677L	Bracket - Support, Clutch		40	73000300	rut, Lock of 10 - 10

^{*}STANDARD HARDWARE--PURCHASE LOCALLY

ROPER LAWN TRACTOR-MODEL NUMBER LT110ER

TRANSAXLE AND REAR WHEEL

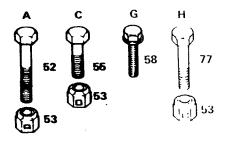


٠

ROPER LAWN TRACTOR-MODEL NUMBER LT110ER

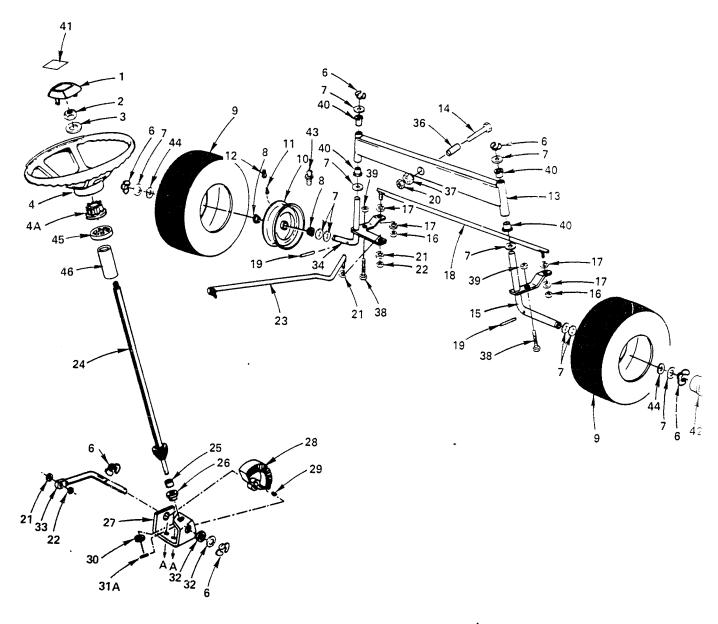
TRANSAXLE AND REAR WHEEL

KEY NO.	PART NO.	DESCRIPTION	KEY NO.	PART NO.	DESCRIPTION
1	106108X	Rim Assembly - 8" Rear	30	105842X	Strap - Torque
2	106268X	Tire - 18 x 9.50 - 8 (Tubeless)	31	108310X	Belt - Ground Drive
	7152J	Tube - Tire (not furnished with Tractor)	₄ 32	3723J	Bracket - Transaxle
3	2935J	Spacer	34	12000028	Ring - Klip
4	2703J	Key - Square 3/16 x 2	35	19252016	Washer 25/32 x 1 · 1/4 x 16 Ga.
5	109141X	Transaxle, 5 Speed, Foote Model No.			(2 to 4 as required)
Ŭ	1007777	4150-26 (see pages 36 and 37 for parts	36	2228M	Woodruff Key 3/16 x 3/4
		breakdown)	37	106192X	Pulley - Input
6	19091210	Washer 9/32 x 3/4 x 10 Ga.	38	59192	Cap - Valve
7	71040412	Bolt - Hex 1/4 - 28 x 3/4	39	65139	Stem - Valve
8	106933X	Knob - Control	41	12000001	E-Ring
9	76020412	Cotter Pin 1/8 x 3/4	52	74760644	*Bolt - Hex 3/8 16 x 2 - 3/4
10	106919X	Plate - Rod, Shift	53	73680600	Nut - Crownlock, 3/8 - 16
11	105699X	Rod - Shifter	55	74760612	*Bolt - Hex 3/8 - 16 x 3/4
12	105700X	Spring - Torsion	58	17490512	Screw Hex Washer Hd, Thd. Form.
13	19151216	Washer 15/32 x 3/4 x 16 Ga.			Type TT 5/16 18 UNC x 3'4
14	76020416	*Pin, Cotter 1/8 x 1	73	5320R	Clip - Insulated
15	105701X	Washer - Shift Plate	74	104757X	Cap - Hub, Rear
16	10040400	*Washer - Lock 1/4 .	76	19252616	Washer 25/32 x 1 - 5/8 x 16 Ga.
17	9454 R	Spacer 3/8 x 5/8 x 1.00	77	74760616	*Bolt - Hex 3/8 - 16 x 1
18	73350600	Nut - Jam 3/8 - 16			
20	106888X	Spring - Rod, Brake			
21	105752X	Rod - Brake		'STANDAF	RD HARDWARE PURCHASE LOCALLY
22	19131316	*Washer 13/32 x 13/16 x 16 Ga.			
23	106157X	Plate - Strap, Torque			



ROPER LAWN TRACTOR-MODEL NUMBER LT110ER

STEERING, FRONT AXLE AND WHEELS

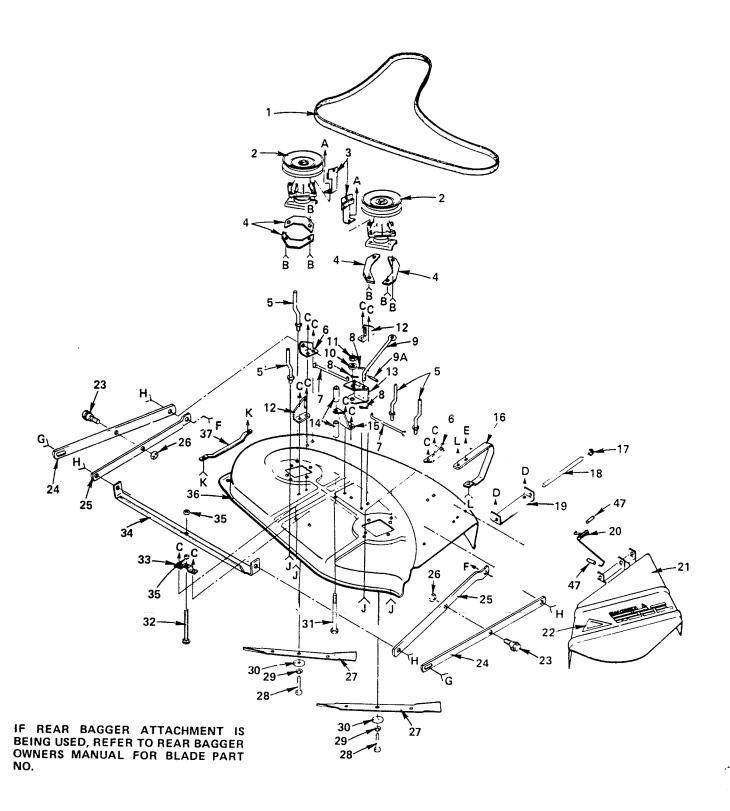


ROPER LAWN TRACTOR-MODEL NUMBER LT110ER

STEERING, FRONT AXLE AND WHEELS

KEY NO.	PART NO.	DESCRIPTION
-		Insert - Steering Wheel *Nut - Hex Jam 1/2 - 20 Washer 17/32 x 2 · 1/4 x .160 Steering Wheel 13" Adapter - Wheel, Steering Klipring Washer 25/32 x 1 · 1/4 x 16 Ga. Bearings · Wheel, Front Tire - Rib Tread 15 x 6.00 · 6 (Tubeless) Tube - Tire (not furnished with Tractor) Rim Assembly · 6" Front (Inc. 2 each Key No. 8) Stem · Valve Cap · Valve Axle Assembly · Front Bolt · Hex 5/8 · 11 x 3 · 1/4 Spindle Assembly · R.H. *Nut · Hex 5/16 · 24 *Lockwasher 5/16 Tie Rod Grooved Pin 3/16 x 1 · 1/4 Nut · Crownlock 5/8 · 11 *Lockwasher 3/8 *Nut · Hex 3/8 · 24 Drag Link Shaft Assembly · Steering Spacer Bushing · Steering Rod Bracket Assembly · Steering Gear · Sector Woodruff Key 3/16 x 3/4 Washer 21/32 x 1 · 1/4 x 16 Ga. Drive Pin 3/16 x 1 Hardened Washer (1 · 3 as required) Rod · Steering Spindle Assembly · L.H. Screw · Hex Washer Hd. Thread Forming Type TT 3/8 · 16 x 3/4 Tube · Pivot, Inner
37	156J	Shoulder Nut 5/8 - 11
38 39	74930644 73510600	Bolt - Hex 3/8 - 16 x 2 - 3/4 Nut - Hex Keps 3/8 - 16
40	3366R	Bearing
41	104590X	Decal - Steering Wheel
42	104757X	Cap - Hub, Front Grease Fitting
43 44	278H 19252616	Washer 25/32 x 1 - 5/8 x 16 Ga.
45	106943X	Spacer - Shaft, Steering
46	106944X	Tube - Shaft, Steering

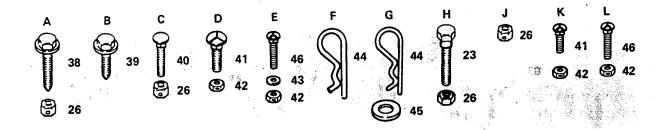
^{*}STANDARD HARDWARE--PURCHASE LOCALLY



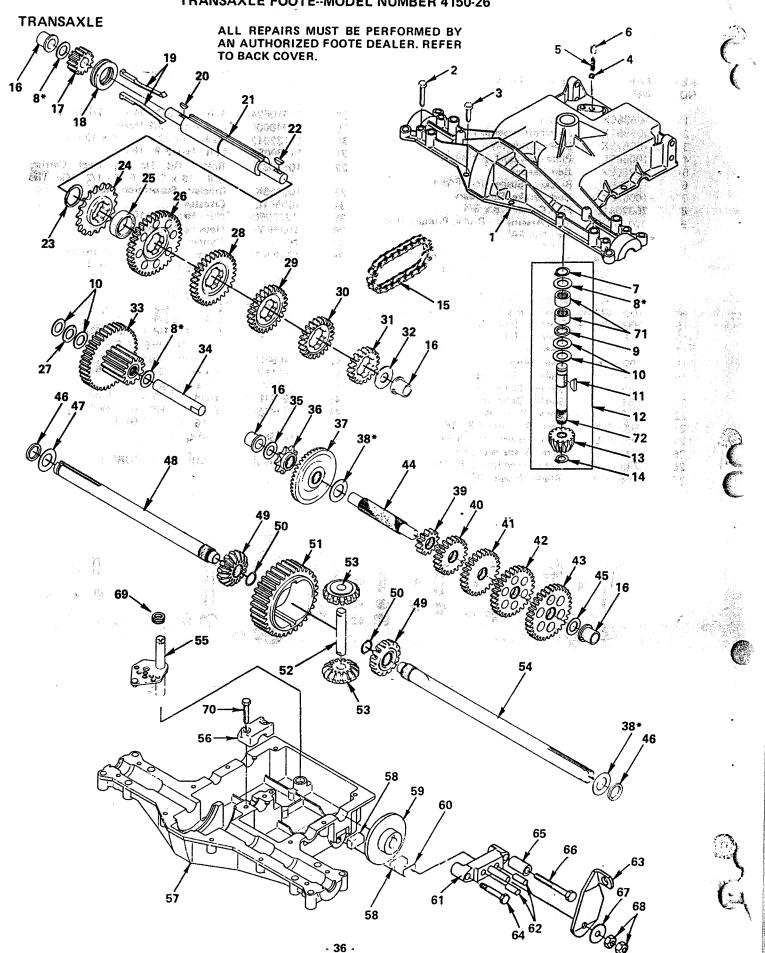
ROPER LAWN TRACTOR-MODEL NUMBER LT110ER

MOWER

KEY NO.	PART NO.	DESCRIPTION	KEY NO.	PART NO.	DESCRIPTION
			28	74610624	*Bolt - Hex 3/8 - 24 x 1 - 1/2 Gr. 5
1	106085X	V-Belt	29	10040600	*Lockwasher 3/8 Heavy
2	105891X	Jackshaft Assembly	30	19132012	Washer 13/32 x 1 ⋅ 1/4 x 12 Ga.
3	106578X	Brake Assembly	31	74760680	Bolt - Hex 3/8 - 16 × 5
4	100668L	Plate - Support, Jackshaft	32	106203X	Bolt - Rd. Hd. Sq. Neck Carriage
5	102669X	Belt Keeper	-32	1002037	3/8 · 16 x 3 Gr. 5 · 2 · 1/2" Min. Thd.
6	100659L	Bracket - Suspension, Front	33	100836K	Bracket Suspension, Rear
7	100675K	Rod - Brake, Secondary	33 34	100650K	Crossbar
8	76020412	Pin - Cotter 1/8 x 3/4	35	73220600	*Nut · Hex 3/8 - 16
9	101992X	Rod Assembly - Brake, Primary (Inc.	36	100666M	
	1	Key No. 9A)	36 37	7631J	Runner - L.H.
9A	1793H	Roll Pin		17490620	Screw - Hex Washer Hd. Thread
10	19131316	*Washer 13/32 x 13/16 x 16 Ga.	38	1,7490020	Cutting 3/8 · 16 × 1 · 1/4 Type TT
11	73930600	Locknut - Center 3/8 - 16		47400010	Screw - Hex Washer Hd. Thread
12	100665L	Bracket - Lift	39	17490612	Out - 2/0 16 × 2/4 Type TT
13	100674L	Bracket - Brake, Pivot			Cutting 3/8 - 16 x 3/4 Type TT
14	100672K	Spacer - Brake	40	72240606	*Bolt - Rd. Hd. Sq. Neck Carriage
15	100673L	Bracket - Support	2		3/8 - 16 x 3/4
16	8417J	Runner - R.H.	41	72140505	Bolt - Rd. Hd. Sq. Neck Carriage
17	5846R	Pushnut			5/16 - 18 x 5/8 Gr. 5
18	100731K	Rod - Hinge	42	73680500	Locknut - Gripco 5/16 - 18
19	4672J	Bracket - Deflector	43	19111216	Washer 11/32 x 3/4 x 16 Ga.
20	4897J	Spring - Deflector	44	4939M	Retainer - Spring
21	6815J	Shield - Deflector	45	19171616	Washer 17/32 x 1 x 16 Ga.
22	78850	Decal - Warning	46	72140506	Bolt - Rd. Hd. Sq. Neck Carriage
23	100662K	Bolt - Shoulder 3/8 - 16	7.8	5	5/16 - 18 x 3/4 Gr. 5
24	100661L	Arm - Suspension, Outer	47	105304X	Cap - Sleeve
25	100660L	Arm · Suspension, Inner	**		
26	73680600	Nut - Crownlock 3/8 - 16		*STANDAF	RD HARDWARE-PURCHASE LOCALLY
27	106634X	Blade - Mower 38"			



ROPER LAWN TRACTOR-MODEL NUMBER LT110ER TRANSAXLE FOOTE-MODEL NUMBER 4150-26



ROPER LAWN TRACTOR-MODEL NUMBER LT110ER TRANSAXLE FOOTE-MODEL NUMBER 4150-26

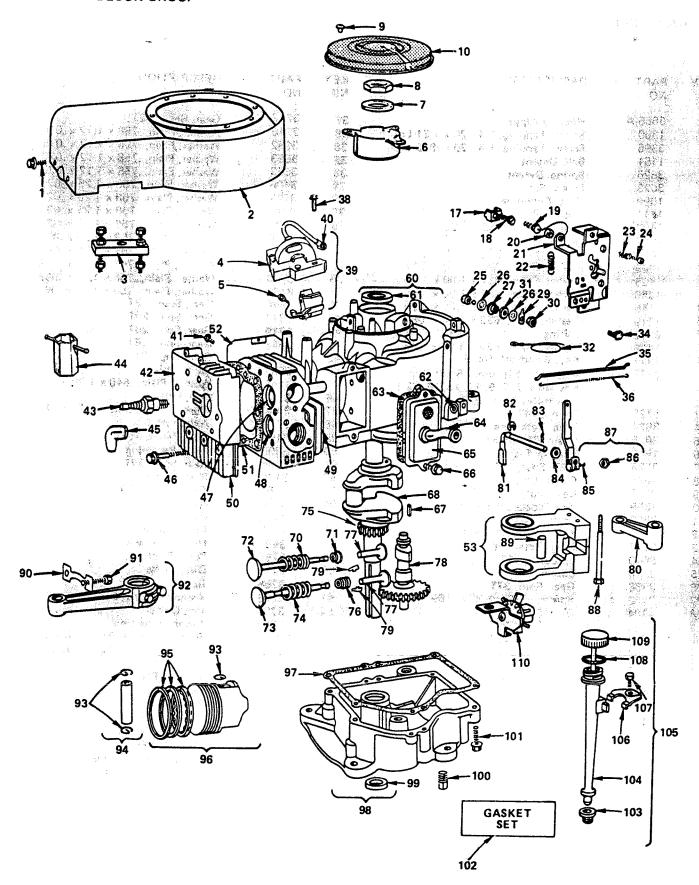
TRANSAXLE

11	MINSAXLE		- 1 ± ± ±			
		· an to		es note		
		. *	A STATE OF THE STA	- J.		
KEY	PART	DESCRIPTION	The Street and Control of the Street and Con	KEY	PART	DESCRIPTION
NO.	NO.	DESCRIPTION	Section of the sectio	NO.	NO.	
NO.	140.		to a second			The second secon
1	3655-A	Housing, Upper	***	37	3772 🛬	Gear, Bevel, 42T.
	1360	Screw, Tapping, 1/4 - 20	x 1.31 Lg.	38	3749	Washer, Plain, .758 x 1.12 x .010
2	3396	Screw, Tapping, 1 4 - 20	x .875 Lg.	38	3652	Washer, Plain, .758 x 1:12 x .015
4	1151	Ball, Detent	The William of Brighth ?	38	3693	Washer, Plain, .758 x 1.12 x .020
5	3626	Spring, Detent		38	3653	Washer, Plain, .758 x 1.12 x 025
6 7	3623	Screw, Set		38	3408	Washer, Plain, 758 x 1.25 x 020
7	1099	Ring, Retaining		38	3732	Washer, Plain, .758 x 1.25 x .025
8	1441	Washer, Plain, .632 x 1.0		38	3184	Washer, Plain, .758 x 1.25 x .031 Washer, Plain, .758 x 1.25 x .035
8	1423	Washer, Plain, .632 x 1.0		38	3733 3198	Washer, Plain, .758 x 1.25 x .040
8	1082	Washer, Plain, .632 x 1.0	U X .U3 !	38 38	3734	Washer, Plain, .758 x 1.25 x .045
8	1424	Washer, Plain, .632 x 1.0	J X .030	38	3735	Washer, Plain, :758 x 1.25 x .050
Ö	1068	Washer, Plain, .632 x 1.0 Washer, Plain, .632 x 1.0		38	3736	Washer, Plain, .758 x 1.25 x .055
0	1425	Washer, Plain, .632 x 1.0	0 X .040	38	3180	Washer, Plain, .758 x 1.25 x .062
888888888	1358 1145	Washer, Plain, .632 x 1.0		39	3646	Gear, Spur, 12T
8	1319	Washer, Plain, .632 x 1.0	0 x .082	40	3637	Gear, Spur, 20T
9	3312	O-Ring	The second of	41	3719	Gear, Spur, 25T
10	1425	Washer, Plain, .632 x 1.0	0 x .046	42	3648	Gear, Spur, 28T
11	1374	Key, Woodruff, No. 9		43	3683	Gear, Spur, 31T
12	4171	Assembly, Kit, Input Sha	ift (Inc's.	44	3657	Shaft, Drive
, –	P.	Key No's. 7, 8, 9, 11, 13		45	1145	Washer, Plain, .640 x 1.00 x .060
		2 each Key No's. 10.8. 7		46	3191	Seal, Felt
13	3725	Pinion, 14T		47	3184	Washer, Plain, .758 x 1.25 x .031
14	3624	Ring, Retaining		48	3777	Axle, L.H.
15	3625	Chain, 24 Pitches		49 50	3155	Gear, Miter, 15T Ring, Retaining
16	1542	Bearing, Flange			3395 3154	Gear, Spur, 32T
17	3773	Gear Spur, 14T	And the second second	51 52	3179	Shaft, Cross
18	3631	Collar, Clutch		53	3156	Gear, Miter, 15T.
19	3676 1369	Key, Clutch	\$ * · · · · · · · · · · · · · · · · · ·	54	3778	Axle, R.H.
20 21	3663	Key, Woodruff, No. 3 Shaft, Intermediate	46.	55	4192	Ass'y., Shifter
22	1375	Key, Woodruff, No. 61		56	3775	Cap, Support
23	3627	Ring, Retaining		57	3654-B	Housing, Lower
24	3640	Sprocket, 18T	Manual States	58	3757	Puck, Friction
25	3710	Spacer		59	3276	Disc, Brake
26	3786	Gear, Spur, 37T		60 😁	3758	Spacer
27	3422	Spacer, .630 x 1.00 x .16	39	61	4188	Assembly, Jaw, Brake
28	3784	Gear, Spur, 30T	and the state of t	62	3754	Pin, Dowel
29	3783	Gear, Spur, 25T		63	3768	Lever, Actuating
30	3782	Gear, Spur, 22T		64	3770	Screw, Tapping, 5/16 - 18 x 1.50 Lg.
31	3741	Gear, Spur, 19T		65 66	3752	Spacer, .323 x .563 x 1.00 Lg. Screw, Tapping 5/16 - 18 x 2.50 Lg.
32	3628	Washer, Plain, .640 x 1.3	/ X .UD 10T 0. 2FT	66 67	3771 3760	Washer, Plain, .321 x 1.00 x .055
33	4193	Assembly, Gear, Comb.,	121 & 331	67 68	3760 3750	Nut, Lock 5/16 - 24
34	3658	Shaft, Idler Washer, Plain, .631 x 1.0	0 × 010	69	3759 3789	V-Ring
35 36	1959	Sprocket, 9T	0 A .010	70	3709 3724	Screw, Tapping, 5/16 - 18 x 1.44 Lg.
36	3645	Sprocker, 31		71	1709	Danian Moodla
				72		+Input Shaft
		*				

^{*}USE IN VARIOUS COMBINATIONS TO MAINTAIN PROPER CLEARANCES

⁺NOT SOLD SEPARATELY--ORDER KEY NO. 12

ROPER LAWN TRACTOR--MODEL NUMBER LT110ER
ENGINE BRIGGS AND STRATTON--MODEL NUMBER 253707, TYPE NUMBER 0154-01
CYLINDER BLOCK GROUP



ROPER LAWN TRACTOR-MODEL NUMBER LT110ER ENGINE BRIGGS AND STRATTON-MODEL NUMBER 253707, TYPE NUMBER 0154-01

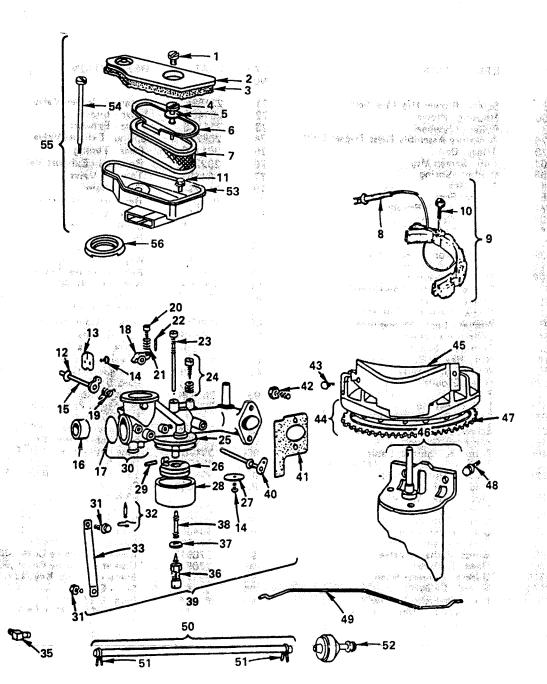
CYLINDER BLOCK GROUP

KEY NO.	PART NO.	DESCRIPTION	KEY NO.	PART NO.	DESCRIPTION
1	93158	Screw - Blower Hsg. Mtg. Sem	71	221596	Retainer - Intake Valve
	391556	Housing - Blower	.72	261462	Valve - Intake
3	19203	Puller · Flywheel	. 73		Valve - Exhaust
. 4	395326	Armature Assembly (Less Trigger Coil)	74	00000	Spring - Exhaust Valve
5	394970	Trigger Coil	75	26828 261196 292260	Gear - Timing
6	222561	Cup - Screen Mtg.	76	292260	Rotocoil - Exhaust Valve
7	220865	Washer - Spring	77	261183	Tappet • Valve
2 3 4 5 6 7 8 9	92284	Nut - Hex	78	212296	Gear • Cam
9	93805	Screw - Sem	79	93630	Retainer - Exhaust Valve Rotocoil (2)
10 17	222562	Screen - Flush Rotating	80	212359	Link - Counterweight
17	221535	Clamp - Casing		231058	Carala Gaussian
18	93496	Screw · Sem	81	93307	Crank - Governor Retainer - E-Ring
19	93572	Screw - Control Brkt. Mtg.	82		Cotter - Hairpin
20	231039	Spacer - Control Brkt. Mtg.	83 84	93306 222450	Washer - Governor Crank
21	396199	Plate - Gov. Contol	85	92613	Bolt - Governor Lever
22	261306	Spring - Governor	86	231082	Nut - Hex 10 - 24
20 21 22 23 24 25	26157	Spring - Throttle Adjustment	87		Lever Assy Governor (Inc. Key
24	90200	Screw - Fill. Hd.	0/	391733	
25	91920	Screw - Terminal (Fill. Hd.)	00	00075	110 3. 00 0. 00/
26 27 29 30	92791	Washer - Lock - Shakeproof	88	93875	Screw - Counterweight
27	66554	Collar - Insulating	89	298909	Pin - Counterweight
29	93722	Terminal - Spade	90	222299	Lock - Conn. Rod Screw
30 31	90576	Nut · Hex 8 · 32	91	92909	Screw Conn. Rod
31	66068	Washer - Insulating Wire - Ground	92	391775	Rod Assy Conn. (Inc. Key No's.
32	299500	wire - Ground			90 & 91)
34 35	93572	Screw	93	260924	Lock - Piston Pin
36	261609 260584	Link Governor Spring Governor Link	94	299691	Pin Assy Piston - Std. (Inc. Key
30		Spring Governor Link	**************************************	004000	No. 93)
38	93381	Screw · Armature Mtg. Sem	94	391286	Pin Assy Piston .005" O.S.
39 40	395492	Armature Group	95	394665 391781	Ring Set - Piston - Std. Ring Set - Piston .010" O.S. Ring Set - Piston .020" O.S.
	221798	Terminal - Ignition Cable	95	391/81	ning Set - riston .010, 0.5.
41 42	93163 222725	Screw - Cylinder Shield Mtg. Sem	95 95	391782	Ring Set - Piston .020 O.S.
43	293918	Cover - Cýlinder Head Plug - Spark	95 96	391783 394661	Piston Assy Std. (Inc. Key No's.
44	89838	Plug - Spark - Wrench	90	394001	93 & 95)
45	66538	Elbow - Spark Plug	96	394662	Piston Assy010" O.S.
46	93723	Screw - Cylinder Head	96	394663	Piston Assy020" O.S.
47	261463	+Seat - Intake Valve	96	394664	Piston Assv. 030 U.S.
48	210940	+Seat - Exhaust Valve	97	270808	Gasket - Crankcase Cover 1/64" thick Gasket Crankcase Cover .005" thick Gasket Crankcase Cover .009" thick
49	291961	+Guide - Exhaust Valve	07	270915	*Gasket Crankcase Cover .005" thick
50	212300	Head - Cylinder		270916	*Gasket Crankcase Cover ,009" thick
51	271075	*Gasket - Cylinder Head	98	391784	Sump · UII (Inc. Key Ivo s. 3/ a 33)
52	222744	Gasket - Cylinder Head Shield - Cylinder Counterweight Assembly	99 "	291675	Seal - Oil * **
53	391373	Counterweight Assembly	100	91084	Plug - Oil Drain
		(Inc. Key No. 89)	101	93585	Screw - Sump Mtg. Sem
60	395705	Cylinder Assy. (Inc. Key No. 61)	102	393411	Gasket Set
61	391086	Seal - Oil	103	68838	Seal - Filler Tube
62	231055	Bushing - Gov. Crank	104	280134	Tube Oil Filler
63	27803	*Gasket - Valve Cover	105	392067	Fill Group - Oil (Inc. Key No's. 103, 104,
64	280100	Tube - Breather	455		106, 107, 108 & 109)
65	391406	Breather Assembly	106	222502	Clamp - Oil Filler Tube
66	93394	Screw - Sem	107	93804	Screw - Clamp Mtg.
67	222698	Key - Flywheel	108	270920	Seal - Oil Filler Cap
68	392299	Crankshaft	109	391841	Cap & Dipstick - Oil Filler Oil Slinger, Gov. Gear & Bracket Assy.
70	65906	Spring - Intake Valve	110	391764	Oil Silliger, GOV. Gear of Dischel 1989.

⁺Special Tools Required to Install
*Included in Gasket Set - Part No. 393411

ROPER LAWN TRACTOR-MODEL NUMBER LT110ER ENGINE BRIGGS AND STRATTON-MODEL NUMBER 253707, TYPE NUMBER 0154-01

CARBURETOR

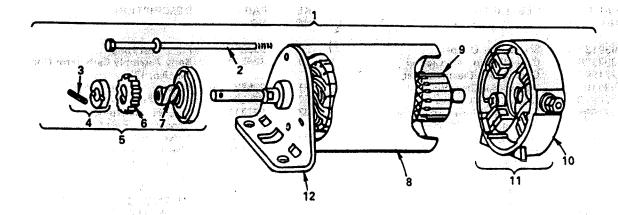


The same of the same of the same ROPER LAWN TRACTOR-MODEL NUMBER LT110ER ENGINE BRIGGS AND STRATTON-MODEL NUMBER 253707, TYPE NUMBER 0154-01 **CARBURETOR**

KEY NO.	PART NO.	DESCRIPTION	KEY	PART NO.	DESCRIPTION
		griden i spaggarania.		· van boun	na ngalannanana angalanna 🚅 💯 angalannanana angalannanan
1	93913	Screw - Air Cleaner	29	230896	+Pin • Float Hinge
2	396966	Cover Group - Air Cleaner	30	396574	Body Assembly Carburetor (Inc.
3	271591	Gasket - Air Cleaner Cover			/Key No. 17) A
4	93910	Screw - Air Cleaner	31	93572	Screw (1992)
5	270978	Washer - Air Cleaner ∞	32	299096	+Valve : Fuel Inlet
6	222898	Plate - Air Cleaner Cartridge	33	222311	Bracket - Carburetor
7	393725	Cartridge - Air Cleaner	35	67218	Connector : Fuel Pipe
8	393814	Diode & Connector	36	396568	+Valve - Needle
9	391529	Stator - Alternator (Inc. Key No's.	37	222014	+Washer - Float Bowl
		8 & 10)	38	231323	+Screw - Nozzle
10	93621	Screw - Sem	39	396501	Carburetor Assy. (Inc. Key No's, 12,
11	94018	Screw - Sem	i i		13, 14, 15, 16, 17, 18, 19, 20, 21, 22,
12	270382	Washer - Choke Shaft			23, 24, 25, 26, 27, 28, 29, 30, 31, 32,
13	222010	Valve · Choke			33, 36, 37 & 38)
14	93499	Screw · Throttle & Choke Valve	40	391512	Shaft & Lever - Throttle
		Mtg. Sem	41	270872	*Gasket - Carburetor Mounting
15	390684	Shaft & Lever - Choke	42	93357	Screw - Carburetor Mounting
16	211960	Venturi - Carburetor	43	93984	Screw - Sem
17	221997	+Plug - Welch	44	391988	Flywheel & Ring Gear Assy Magneto
18	211712	Stop - Throttle			(Inc. Key No. 47)
19	261116	Spring - Choke Return	45	395405	Cover & Shield - Starter
20	91920	Screw - Machine, Fill: Hd. 8 - 32 x 5/8	46	394805	Motor · Starting
21	26157	Spring - Throttle Adjustment	47	392134	Gear - Ring (Inc. Mounting parts)
22	93043	Pin - Throttle Stop	48	93535	Screw - Sem
23	299740	+ Nozzle · Carburetor	49	261610	Link - Choke
24	292681	+ Valve Assembly - Carburetor Idle	50	299146	Line - Fuel (cut to desired length)
25	270511	+Gasket · Float Bowl		1	(Inc. Key No. 51)
26	299707	Float - Carburetor	51	93053	Clamp - Fuel Pipe
27	222858	Valve - Throttle	52	298090	Filter - Fuel
28	221995	Bowl - Float	53	393726	Body - Air Cleaner
20	,000	Domini Tions	54	93911	Screw - Air Cleaner
			55	393749	Cleaner - Air (Inc. Key No's, 1, 2, 3,
			55	550745	4, 5, 6, 7, 11, 53 & 54)
			56	270853	Gasket - Air Cleaner
				394698	Carburetor Overhaul Kit
				004090	

⁺Included in Carburetor Overhaul Kit - Part No. 394698 *Included in Gasket Set - Part No. 393411

ROPER LAWN TRACTOR-MODEL NUMBER LT110ER ENGINE BRIGGS AND STRATTON-MODEL NUMBER 253707, TYPE NUMBER 0154-01 STARTER - MOTOR



	•	A Depth A De			
KEY	DA OT		₹.	1.12	
NO.	PART NO.	DESCRIPTION	KEY NO.	PART NO.	DESCRIPTION
			110.	140.	and the second of the second
1	394805	Motor Starting (Inc. Key No's. 2, 3,	7	391135	Clutch Assembly
		4, 5, 6, 7, 8, 9, 10, 11 & 12)	8	393825	Housing Assembly
2	94003	Thru Bolt Assembly	9	392747	Armature Assembly
3	93754	Roll Pin	10	395538	Brush Assembly
4	391462	Retainer & Pin (Inc. Key No. 3)	11	395537	End Cap Assy. Commutator (Inc. Key
5	391461	Drive Assembly (Inc. Key No's 3,	• •	000007	No. 10)
		4,6&7)	12	394856	End Cap Assy. Drive
6	280104	Gear 4 -		004000	Ello Cap Assy. Drive
		The safety of th			
	. **	Control of the second of the s			•