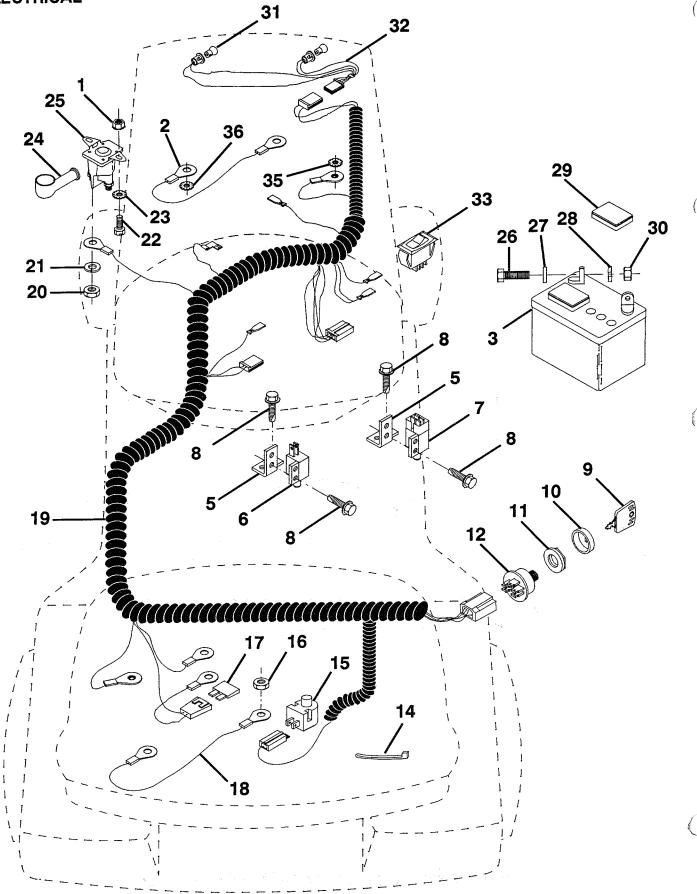
12.5 HP 38" LAWN TRACTOR-MODEL NO. LT120 (HA125R38B), PRODUCT NO. 954 00 04-92 ELECTRICAL



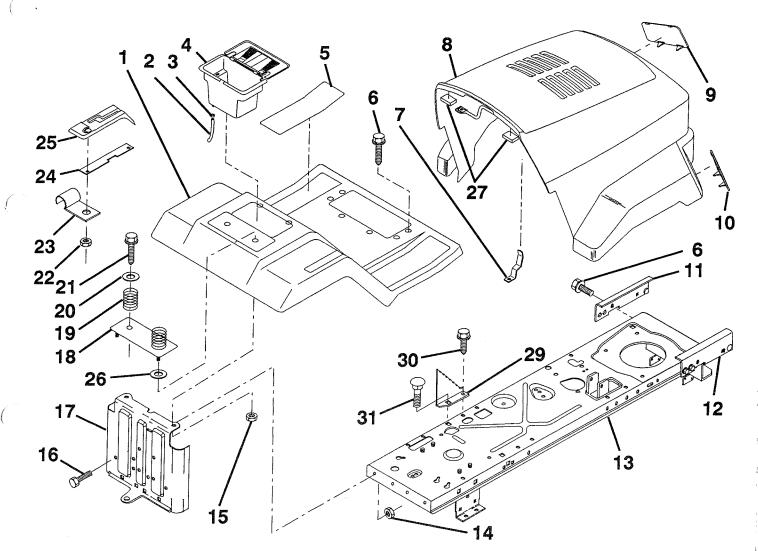
12.5 HP 38" LAWN TRACTOR-MODEL NO. LT120 (HA125R38B), PRODUCT NO. 954 00 04-92 ELECTRICAL

KE' NO		DESCRIPTION
1	873510400 532108423	Nut, Hex, Keps 1/4-20 Assembly, Cable
2 3 5 6	532133909	Battery
š	532108236	Bracket, Switch
6	532104445	Switch, Interlock, 2 Terminal
7	532109553	Switch, Interlock, 4 Terminal
8	817021008	Screw, Hex Head, Self-Tapping #10-24 x 1/2
. 9	532122147	Key, Molded
10	532123620	Cover, Ignition Key
11	532124211	Nut, Ignition
12	532125104	Switch, Ignition
14	532124756	Tie, Cable
15		Switch, Plunger
16	873510500 532108824	Nut, Hex, Keps 5/16-18
17	532108824	Fuse
	532126555	Assembly, Cable Harness, Ignition
	873350400	Nut, Hex, Jam 1/4-20
	810090400	Washer, Lock 1/4
22		Bolt, Hex, Fin.
		1/4-20 UNC x 1/2 Grade 5
23	811050400	Washer, Lock, External Tooth 1/4
	532131563	Cover, Terminal
25	532138406	Solenoid
26		Bolt, Hex Head 1/4-20 UNC x 3/4
27	819091016	Washer 9/32 x 5/8 x 16 Gauge
	810040400	Washer, Lock 1/4
	532121264	Cap, Battery
	873220400 532131078	Nut, Hex, Fin. 1/4-20 UNC Harness, Headlight
	532004152	Bulb, Light
	532110712	Switch, Light
	811050600	Washer, Lock, External Tooth 3/8
36	811150400	Washer, Lock, Internal Tooth 1/4

NOTE: All component dimensions given in U.S. inches 1 inch = 25.4 mm

12.5 HP 38" LAWN TRACTOR-MODEL NO. LT120 (HA125R38B), PRODUCT NO. 954 00 04-92 FENDER/CHASSIS

苔



KE NO		DESCRIPTION	KEY NO.	Y PART NO.	DESCRIPTION
1	532125434	Fender/Footrest	17	532127880	Drawbar
2	532109238	Tube, Battery Drain	18	532125142	Plate Assembly, Battery
3	532109596	Clamp, Hose	19	532124181	Spring, Compression, Seat
4	532129965	Case, Battery	20	819132012	Washer 13/32 x 1-1/4 x 12 Gauge
5	532126700	Pad, Footrest	21	817490612	Screw, Hex Washer Head, Thd.,
6	817490516	Screw, Hex Washer Head, Thd.,			Roll. 3/8-16 x 3/4
		Roll. 5/16-18 x 1	22	532124346	Nut, Self-Threading, Washer Head
7	532131318	Latch, Hood			3/16
8	532131053	Hood/Grill Assembly	23	532126470	Clip, Insulated
		(Includes Key Numbers 21 and 22)		532124307	Bar, Shift Lock
9	532130986	Lens, L.H.	25	532126995	Console, Shift Control
10	532130985	Lens, R.H.		819091413	Washer 9/32 x 7/8 x 13 Gauge
11	532128449	Pivot Bracket Assembly, L.H.		532126938	Bumper, Hood
12	52128808	Pivot Bracket Assembly, R.H.		532132562	Plate, Depth Stop
13	532137097	Assembly, Frame		817490508	Screw, Thd., Roll. 5/16-18 x 1/2
14	873680500	Nut, Hex, Crownlock 5/16-18		872110506	
15	873510400	Nut, Hex, Keps 1/4-20 UNC			Bolt, Carriage 5/16-18 x 3/4
16	874760512	Bolt, Hex Head 5/16-18 UNC x 3/4	NOT		ent dimensions given in U.S. inches
10	0/4/00012	DUIL, HEX HEAU 3/10-16 UNC X 3/4		1 inch = 25	.4 [1][1]

7

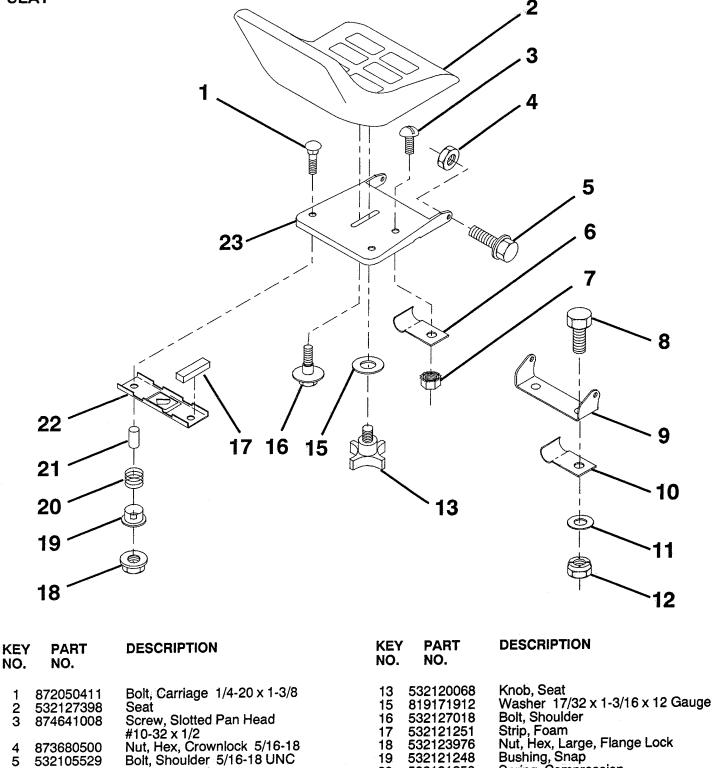
Clip, Insulated

Nut, Hex, Keps #10-32 UNF Bolt, Hex, Fin. 3/8-16 UNC x 3/4 Bracket, Pivot, Seat Clip, Insulated

Nut, Hex, Crownlock 3/8-16 UNC

Washer 12/32 x 2 x 10 Gauge

12.5 HP 38" LAWN TRACTOR-MODEL NO. LT120 (HA125R38B), PRODUCT NO. 954 00 04-92 SEAT



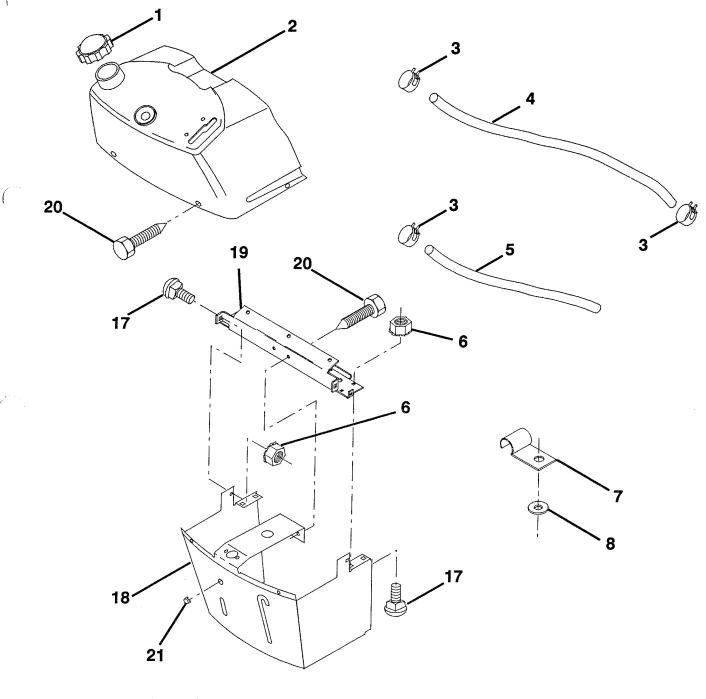
22123310	Inul, Her, Laige, Hange Le	~~
5221212/8	Rushing Shan	

- Spring, Compression Spacer, Split, Large .28 Id. x .96 Bracket, Switch Mounting
- Pan, Seat
- NOTE: All component dimensions given in U.S. inches 🛝 1 inch = 25.4 mm

HARDWARE SHOWN LARGER FOR EASIER IDENTIFICATION

-cata

12.5 HP 38" LAWN TRACTOR-MODEL NO. LT120 (HA125R38B), PRODUCT NO. 954 00 04-92 DASH



	PART NO.	DESCRIPTION	KEY NO.	PART NO.	DESCRIPTION
2 532 3 532 4 532 5 532 6 873 7 532	2132735 2138395 2123487 2008544 2008548 2510400 2124996 091216	Cap, Fuel Tank Assembly, Dash & Fuel Tank Clamp, Hose Line, Fuel Line, Fuel Nut, Hex, Keps 1/4-20 Clip, Fuel Line Washer 9/32 x 3/4 x 16 Gauge		872110404 532131886 532134744 817060408 532134014 E: All compone 1 inch = 25.	Bolt, Carriage 1/4-20 x 1/2 Grade 5 Support Assembly, Dash Brace, Cross Screw, Self-Tapping 1/4-20 x 1/2 Plug, Dome, Black ent dimensions given in U.S. inches 4 mm

KEY

NO.

1

2

3

4

5

6

7

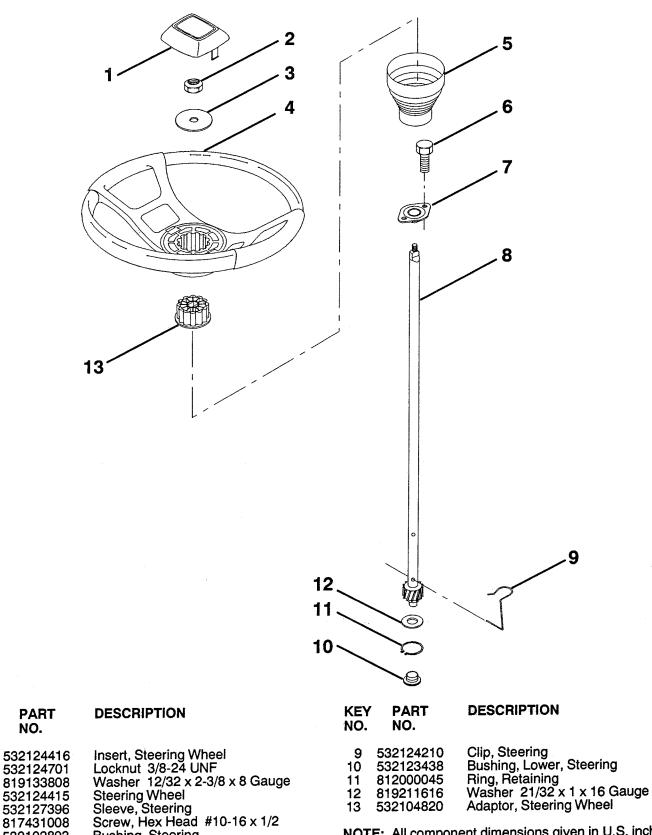
8

532102803

532123651

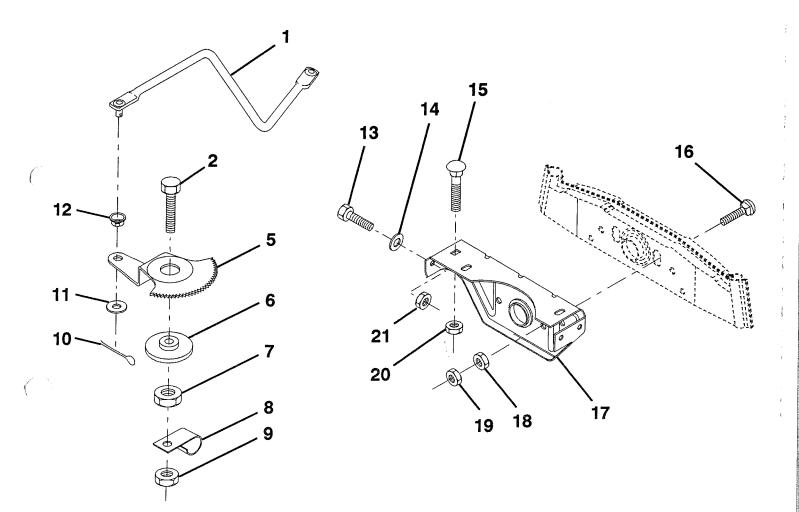
Bushing, Steering Shaft, Steering

12.5 HP 38" LAWN TRACTOR-MODEL NO. LT120 (HA125R38B), PRODUCT NO. 954 00 04-92 STEERING WHEEL



NOTE: All component dimensions given in U.S. inches

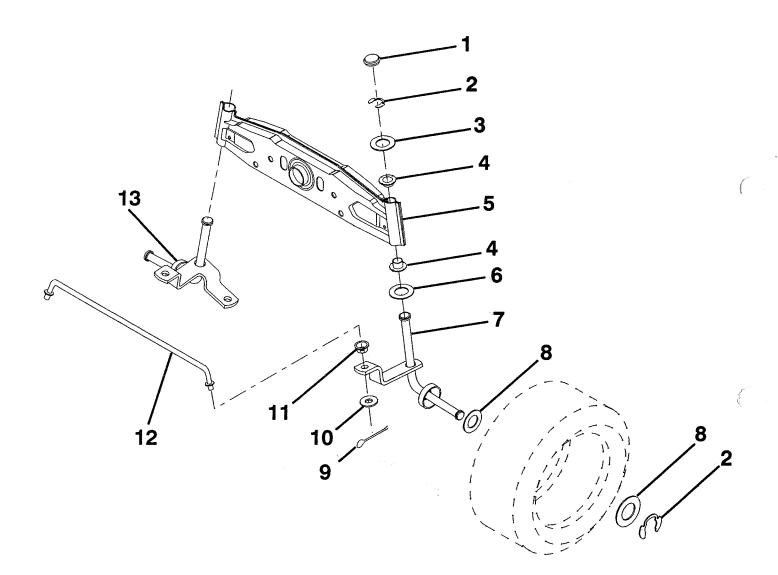
12.5 HP 38" LAWN TRACTOR-MODEL NO. LT120 (HA125R38B), PRODUCT NO. 954 00 04-92 SECTOR GEAR / AXLE SUPPORT



	KEY NO.	Y PART NO.	DESCRIPTION	KEY NO.	1	PART NO.	DESCRIPTION
	1 2 5 6 7	532132566 874780828 532121926 532121927 873030800	Link, Drag Bolt, Hex, Fin. 1/2-13 x 1-3/4 Gear, Sector Bushing Nut, Heavy Hex, Top Lock 1/2-13 UNC	13 14 15 16 17	81 87 87 53	74760516 9111416 2110606 2140622 2121912	Bolt, Hex Head 5/16-18 UNC x 1 Washer 11/32 x 7/8 x 16 Gauge Bolt, Carriage 3/8-16 UNC x 3/4 Bolt, Carriage Support, Front Axle Nut, Hex, Fin. 3/8-16 UNC
	8 9 10 11 12	532126472 873680800 876020412 819131316 532126847	Clip, Insulated Nut, Crownlock 3/8-16 Pin, Cotter 1/8 x 3/4 Washer 13/32 x 13/16 x 16 Gauge Bushing	18 19 20 21 NOT	87 87 87		Nut, Hex, Centerlock 3/8-16 UNC Nut, Hex, Crownlock 3/8-16 UNC Nut, Hex, Crownlock 5/16-18 ent dimensions given in U.S. inches
$\left(\right)$	j.						

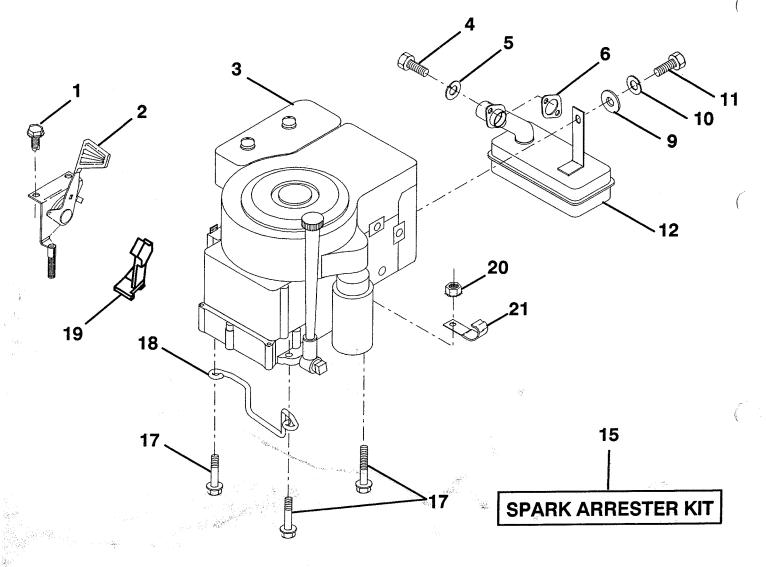
12.5 HP 38" LAWN TRACTOR-MODEL NO. LT120 (HA125R38B), PRODUCT NO. 954 00 04-92 FRONT AXLE

(



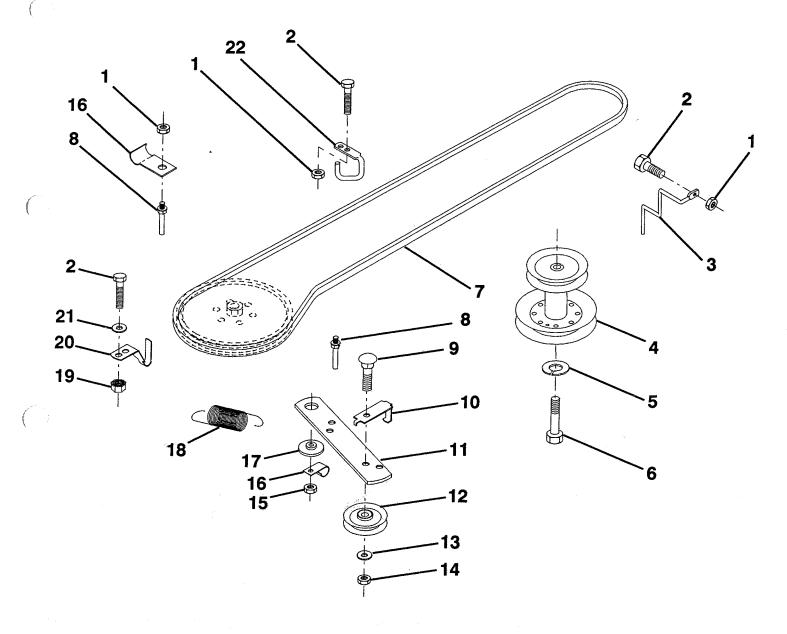
KEY NO.	PART NO.	DESCRIPTION	KEY NO.	PART NO.	DESCRIPTION
1 2 3 4 5 6	532121232 812000029 532121748 532121922 532121914 532124931	Cap, Spindle Ring, Clip Washer 25/32 x 1-5/8 x 16 Gauge Nyliner Axle, Front Bearing, Thrust	9 10 11 12 13	876020412 819131316 532126847 532121924 532121916	Pin, Cotter 1/8 x 3/4 Washer 13/32 x 13/16 x 16 Gauge Bushing Tie Rod Spindle Assembly, L.H.
7 8	532121919 532121749	Spindle Assembly, R.H. Washer 25/32 x 1-1/4 x 16 Gauge	NOT	E: All compon 1 inch = 25.	ent dimensions given in U.S. inches 4 mm

12.5 HP 38" LAWN TRACTOR-MODEL NO. LT120 (HA125R38B), PRODUCT NO. 954 00 04-92 ENGINE



KEY NO.	PART NO.	DESCRIPTION	KEY PAP NO. NO.	T DESCRI	PTION
1	817060408	Screw, Hex Head, Thread Cutting 1/4-20 x 1/2	11 87476 12 53213		, Fin. 1/4-20 UNC x 3/4
2	532133025	Control, Throttle	15 53213		
3		Engine, Briggs & Stratton, 12.5 HP, Model #286707, Type #0441-01	17 81749)624 Šcrew, H	Equipment) ex Washer Head, Thd.,
4	871070512	Screw, Hex Cap Hd. 5/16-18 x 3/4			-16 x 1-1/2
5	810040500	Washer, Lock, Heavy Helical Spring	18 53212		Ground Drive Belt
_		5/16	19 53212		
6	532125593	Gasket, Exhaust	20 87351	Nut, Hex,	Keps 3/8-16
9	819101216	Washer 5/16 x 3/4 x 16 Gauge	21 53212	1996 Clip, Fuel	Line
10	810040400	Washer, Lock, Heavy Helical Spring 1/4	NOTE: All c 1 inc	omponent dimens h = 25.4 mm	ions given in U.S. inches

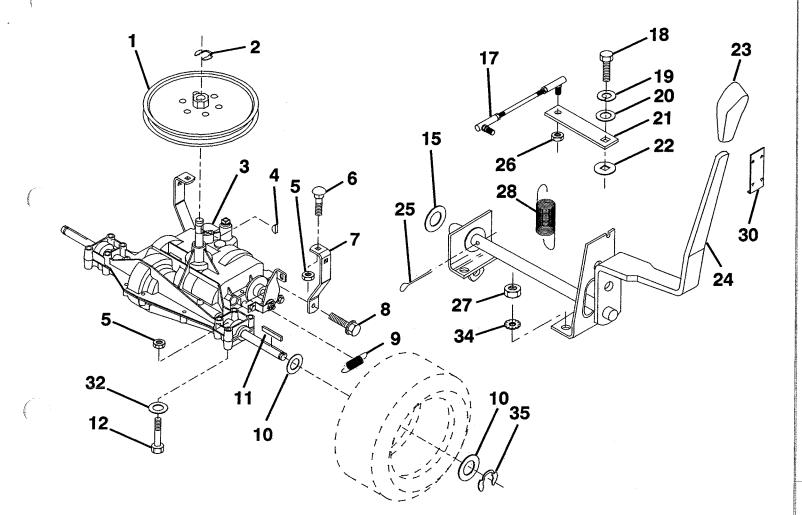
12.5 HP 38" LAWN TRACTOR-MODEL NO. LT120 (HA125R38B), PRODUCT NO. 954 00 04-92 GROUND DRIVE



KEY NO.	Y PART NO.	DESCRIPTION	KEY NO.	PART NO.	DESCRIPTION
1	873680500	Nut, Crownlock 5/16-18	13	819131316	Washer 13/32 x 13/16 x 16 Gauge
2	874760512	Bolt, Hex Head 5/16-18 UNC x 3/4	14	873930600	Nut, Hex, Centerlock 3/8-16 UNC
3	532132946	Keeper, Mower Drive, R.H.	15	873680600	Nut, Hex, Crownlock 3/8-16 UNC
4	532135036	Pulley, Engine	16	532126471	Clip, Insulated
5	810040700	Washer, Lock 7/16	17	532122052	Spacer, Retainer
6	871130748	Bolt, Hex Hd. 7/16-20 UNF Grade 8	18	532131459	Spring, Extension
7	532126520	Traction, V-Belt Drive	19	873510500	Nut, Hex, Keps 5/16-18 UNC
8	532123405	Keeper, T/A, Ground Drive Belt		532123891	Keeper, T/A, Ground Drive Belt
9	872140612	Bolt, Carriage 3/8-16 UNC x 1-1/2		819111016	Washer 11/32 x 5/8 x 16 Gauge
10	532123396	Keeper, Ground Drive Belt Idler		532123404	Keeper, Frame Ground Drive Belt
211	532123395	Arm, Ground Drive Clutch			ent dimensions given in U.S. inches
12	532004859	Idler, Flat		1 inch = 25	.4 mm

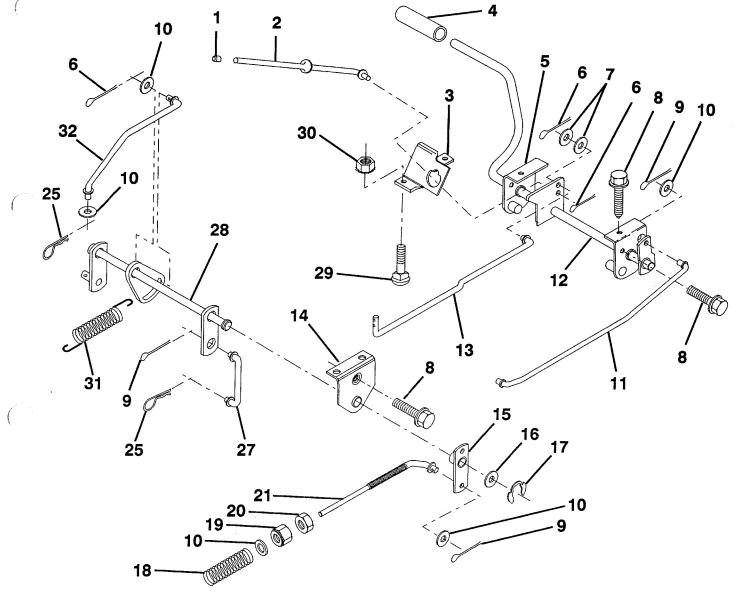
 $\langle \rangle$

12.5 HP 38" LAWN TRACTOR-MODEL NO. LT120 (HA125R38B), PRODUCT NO. 954 00 04-92 TRANSAXLE



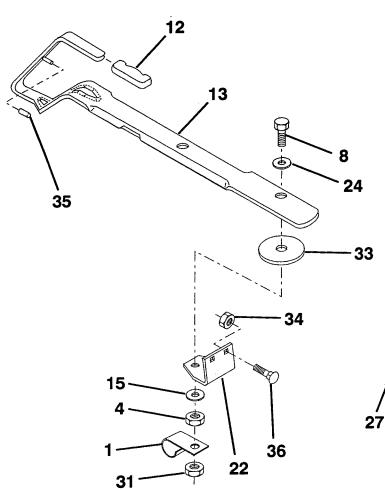
KEY NO.	NO.	DESCRIPTION	KEY NO.	-	PART NO.	DESCRIPTION
1 2	532123385 812000028	Pulley Ring, Retainer	19 20		0040400 9091210	Washer, Lock 1/4 Washer 9/32 x 3/4 x 10 Gauge
3	532127054	Transaxle, Peerless, 6 Speed, Model Number 930-028	21 22	53	2126292 2105701	Arm, Shift Washer, Shift Plate
4	532125096	Key, Woodruff #9	23		2122011	Knob, Golfclub
5 6	873680500 872140506	Nut, Crownlock 5/16-18 Bolt, Carriage 5/16-18 UNC x 3/4	24 25		2128202 6020416	Handle Assembly, Shift Pin, Cotter 1/8 x 1
7	532123378	Strap, Torque	26	87	3810500	Locknut 5/16-24 UNF
8 9	817490512 532110422	Screw 5/16-18 x 3/4 Spring, Brake	27 28		3510500 2128085	Nut, Hex, Keps 5/16-18 Extension, Spring
10	532121749	Washer 25/32 x 1-1/4 x 16 Gauge	30	53	2123692	Retainer Knob
11 12	532123583 874760540	Key, Square Bolt, Hex, Fin. 5/16-18 x 2-1/2	32		9111116	Washer 11/32 x 11/16 x 16 Gauge
15 17	819171616 532126293	Washer 17/32 x 1 x 16 Gauge Link, Shift	34 35		1050500 2000001	Washer, External Tooth 5/16 E-Ring
	871040412	Bolt, Hex, Fin. 1/4-28 UNF x 3/4 Grade 8	NOT		All compon 1 inch = 25.	ent dimensions given in U.S. inches 4 mm

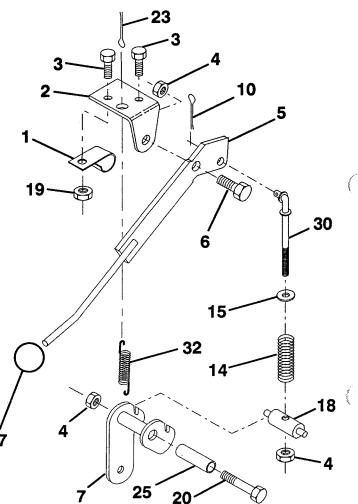
12.5 HP 38" LAWN TRACTOR-MODEL NO. LT120 (HA125R38B), PRODUCT NO. 954 00 04-92 BRAKE / REAR MOWER LIFT ASSEMBLY



KE\ NO.		DESCRIPTION	KEY PART NO. NO.	DESCRIPTION
1	532071673	Cap, Plunger	16 819251816	Washer 25/32 x 1-1/8 x 16 Gauge
2	532123436	Rod, Parking Brake	17 812000034	Ring, Klip
3	532123437	Bracket, Parking Brake	18 532106888	
4	532008156	Cover, Pedal	19 873350600	Nut, Hex, Jam 3/8-16 UNC
5	532132205	Bracket, Clutch/Brake Pedal, L.H.	20 873800600	Locknut, Hex, with Washer Insert
6	876020312	Pin, Cotter 3/32 x 3/4		3/8-16 UNC
7	819131016	Washer 13/32 x 5/8 x 16 Gauge	21 532131460	Rod, Brake, Rear
8	817490508	Screw, Hex Head, Thd., Roll.	25 532124961	Spring, Retainer
		5/16-18 x 1/2	27 532136780	Línk, Lift, Rear
9	876020412	Pin, Cotter 1/8 x 3/4	28 532136779	Assembly, Rear Mower Lift
10	819131316	Washer 13/32 x 13/16 x 16 Gauge	29 872110506	
11	532123543	Rod, Brake, Front	30 873510500	
12	532136263	Assembly, Clutch/Brake Pedal	31 532133095	Spring, Counterbalance
13	532123394	Rod, Clutch	32 532133721	
14	532121978	Bracket, Lift Shaft	NOTE: All comp	onent dimensions given in U.S. inches
15	532123641	Assembly, Brake, Pivot, Arm	1 inch = 2	25.4 mm

12.5 HP 38" LAWN TRACTOR-MODEL NO. LT120 (HA125R38B), PRODUCT NO. 954 00 04-92 MOWER LIFT LEVER



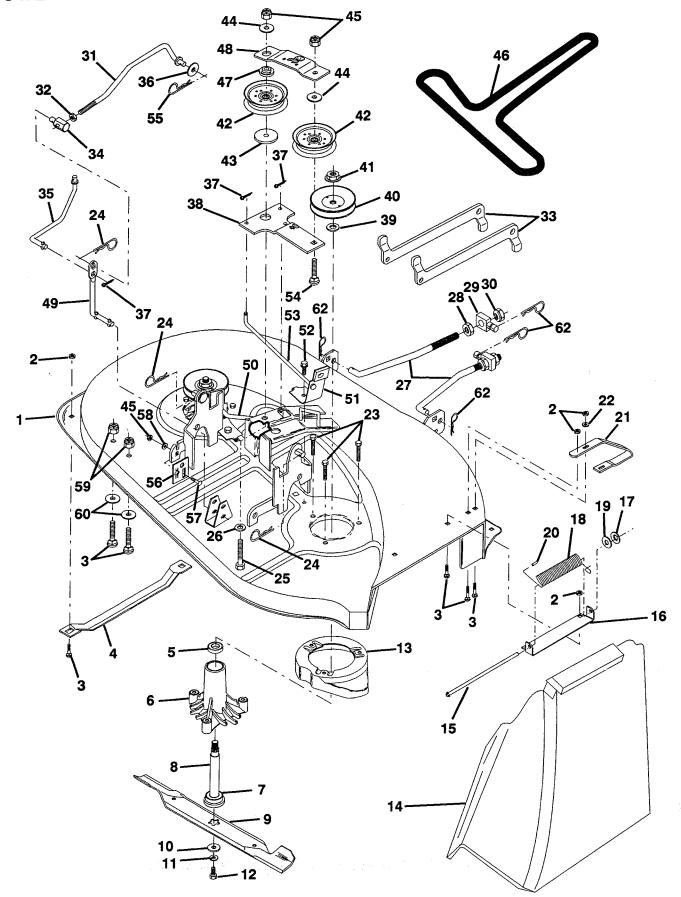


-

1

KEY NO.	Y PART NO.	DESCRIPTION	KEY NO.	PART NO.	DESCRIPTION
1 2 3 4	532126470 532122018 874780408 873680600	Clip, Insulated Bracket, Mower Clutch Bolt, Hex Head, Fin. 1/4-20 UNC x 1/2 Grade 5 Nut, Crownlock 3/8-16 UNC	20 22 23 24	874760644 532132561 876020312 532007672	Bolt, Hex Head, Fin. 3/8-16 UNC x 2-3/4 Bracket, Lift Lever Pin, Cotter 3/32 x 3/4 Washer 25/64 x 1-1/4 x 12 Gauge
5 6 7 8	532132552 532106451 532135110 874930624	Assembly, Clutch Lever Bolt, Shoulder Assembly, Mower Clutch Arm Bolt, Hex Head 3/8-16 UNC x 1-1/2	25 27 30 31	532121933 532121466 532135039 873930600	Tube, Spacer Knob Rod, Tension, Clutch Nut, Centerlock
10 12 13 14 15	876020412 532122027 532136658 532133939 819131616	Pin, Cotter 1/8 x 3/4 Handle, Lift Lever Assembly, Lift Handle Spring, Compression Washer 13/32 x 1 x 11 Gauge	32 33 34 35 36	532133435 532062333 873680500 532133603 872140506	Spring, Extension, Return Washer .390 x 1.437 x .074 Nut, Crownlock 5/16-18 Cap, Vinyl, Red Bolt, Carriage 5/16-18 x 3/4
18 19	532135107 873680400	Trunnion, Threaded 3/8-16 Nut, Crownlock 1/4-20		••••	ent dimensions given in U.S. inches

12.5 HP 38" LAWN TRACTOR-MODEL NO. LT120 (HA125R38B), PRODUCT NO. 954 00 04-92 MOWER DECK



12.5 HP 38" LAWN TRACTOR-MODEL NO. LT120 (HA125R38B), PRODUCT NO. 954 00 04-92 MOWER DECK

KE NO		DESCRIPTION
1 2 3 4 5 6 7 8	532138356 873680500 872140506 532125074 532110485 532128774 532129895 532137645	Mower Deck Assembly Nut, Crownlock 5/16-18 Bolt, Carriage 5/16-18 x 3/4 Runner, L.H. Bearing Housing, Mandrel Bearing Shaft and Bearing Assembly, Mandrel (Includes Kay Number 7)
901112131415161718190212234256	532138497 532129962 810030600 532850857 532136929 532106736 532106735 532137607 532110452 532106734 819111016 532105304 532128772 819111216 532078158 532124670 874600636	Mandrel (Includes Key Number 7) Blade, High Performance Washer, Hardened Washer, Lock 3/8 Bolt, Hex 3/8-24 x 1-1/4 Grade 8 Stripper, Mower, Vented Shield, Deflector Rod, Hinge Bracket Assembly, Deflector Pushnut Spring, Deflector Washer 11/32 x 5/8 x 16 Gauge Cap, Sleeve Runner, R.H. Washer 11/32 x 3/4 x 16 Gauge Bolt, Hex Head 5/16-18 x 1-1/4 Retainer, Spring Bolt, Carriage 3/8-16 x 2-1/4 Washer 13/32 x 1 x 12 Gauge
27 28 29 30	532132556 873350800 532130171 873800800	Link Assembly, Front Nut, Hex, Jam 1/2-13 UNC Trunnion Locknut with Washer Insert 1/2-13 UNC
31 32 33 34	532132553 873350600 532132559 532133604	Clutch Rod, Primary Nut, Hex, Jam 3/8-16 Arm, Suspension, Rear Trunnion 3/8-16

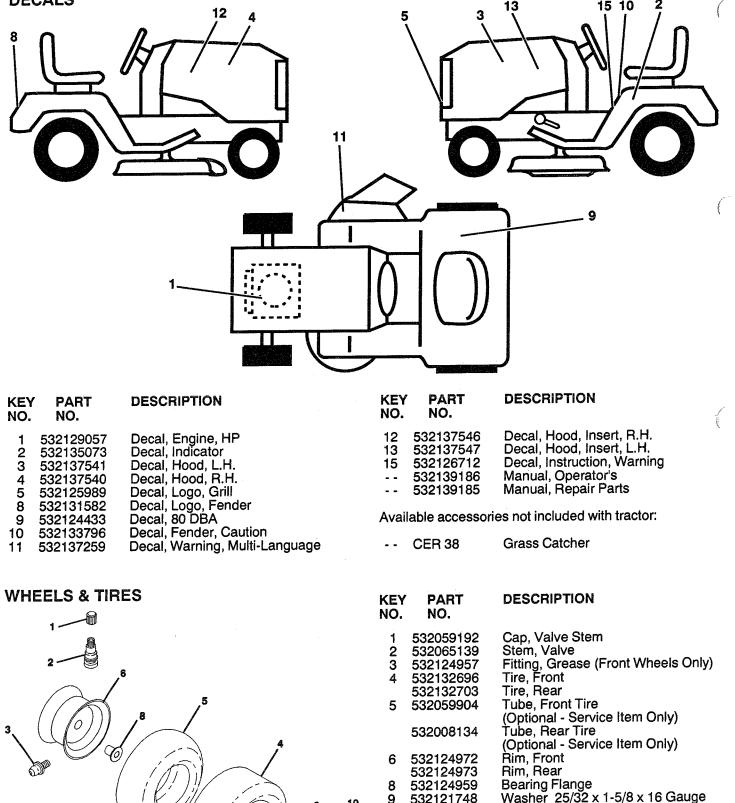
KEY PART NO. NO.

DESCRIPTION

35 36 37 39 40 42 44 45 47 49 51 52	819131316 876020312 532133840 532129963 532129206 532137266 532131494	Clutch Rod, Secondary Washer 13/32 x 13/16 x 16 Gauge Pin, Cotter 3/32 x 3/4 Idler Arm Washer .150 Thick Pulley, Mandrel Nut, Flangelock 9/16 Pulley, Flat Idler Spacer, Retainer Washer 13/32 x 1 x 12 Gauge Nut, Crownlock 3/8-16 Belt Spacer, Idler Arm Stiffener, Idler Arm Rod, Pivot Rod, Brake, L.H. Brake Assembly Screw, Hex Washer Head, Thd., Roll. 5/16-18 x 3/4
53	532131288	Rod, Brake, R.H.
54	872110614	Bolt, Carriage 3/8-16 x 1-3/4 Grade 5
55	532124788	Spring, Retainer
56	532136782	Adjustment Plate, Rear Link, L.H.
57	872140606	Bolt, Carriage 3/8-16 x 3/4
58		Washer 13/32 x 3/4 x 12 Gauge
59	873800500	Locknut, Hex, with Washer Insert 5/16-18
60	819111112	Washer 11/32 x 11/16 x 12 Gauge
	532124660	Retainer Spring
	532130794	Mandrel Assembly (Includes Key
		Numbers 5-8, 10-12, 39 and 41)
	532138422	Mower Deck, Complete

NOTE: All component dimensions given in U.S. inches 1 inch = 25.4 mm

12.5 HP 38" LAWN TRACTOR-MODEL NO. LT120 (HA125R38B), PRODUCT NO. 954 00 04-92 DECALS 15 10 2



- Washer 25/32 x 1-5/8 x 16 Gauge Cover, Wheel, Front, 6" 532121748
- 532124577 Cover, Wheel, Rear, 8" 532124578

NOTE: All component dimensions given in U.S. inches 1 inch = 25.4 mm

10

10