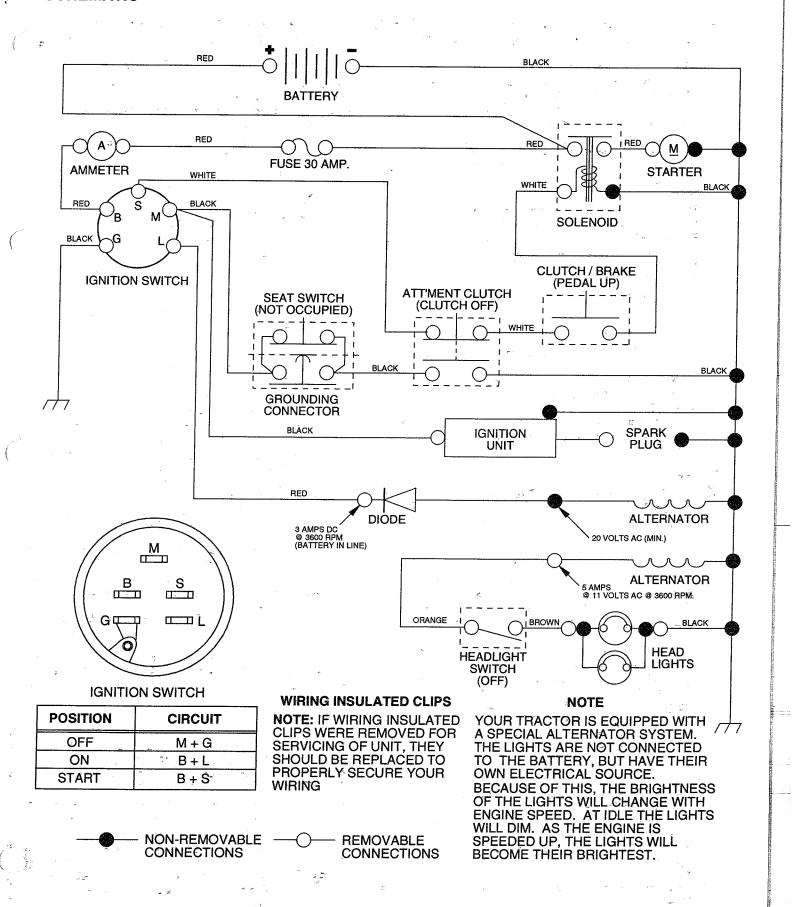
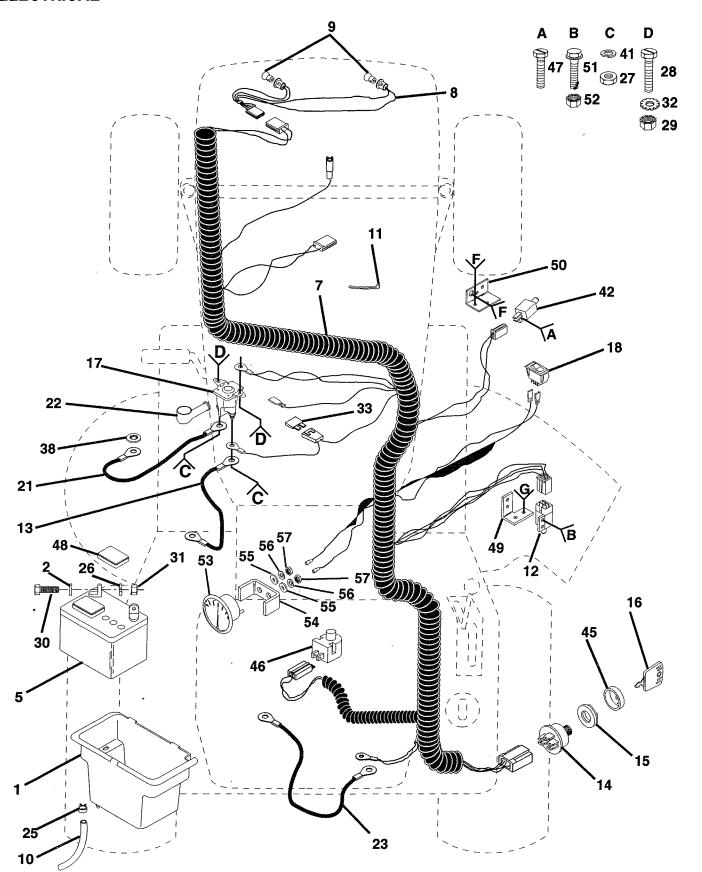
12.5 HP 42" TRACTOR-MODEL NO. LT125 (H12542A), PRODUCT NO. 954 00 05-42 SCHEMATIC



12.5 HP 42" TRACTOR-MODEL NO. LT125 (H12542A), PRODUCT NO. 954 00 05-42 ELECTRICAL



12.5 HP 42" TRACTOR-MODEL NO. LT125 (H12542A), PRODUCT NO. 954 00 05-42 ELECTRICAL

KE NC	EY PART D. NO.	DESCRIPTION	KEY NO.	PART NO.	DESCRIPTION
1	532133753	Case Battery W/o Lid	29	873510400	Nut Keps Hex 1/4-20 Unc
2	819091016	Washer 9/32 X 5/8 X 16 Ga		874760412	Bolt Hex Hd 1/4-20unc X 3/4
5	532121265	Battery 12 VOLT 25 AMP	31 8	873220400	Nut Fin Hex 1/4-20 Unc
7	532135603	Harness Ign B&S Fend HI Amm	32 8	811050400	Washer Lock Ext Tooth 1/4
8	532136850	Harness Asm Light W/4152j	33 !	532108824	Fuse 30 AMP Auto Green
9	532004152	Bulb Light #1156	38 8	311150400	Washer Lock Internal Tooth 1/4
10	532109238	Tube Plastic 12"	41 8	310090400	Washer Lock 1/4
11	532124756	Tie Cable	42 5	532104445	Switch Intlk Clutch Red 2 Term
12	532109553	Switch Intlk Clutch Red 4 Term	45 5	532123620	Cover Sw Key Blk 1 25 Text SLT
13	532124964	Cable Battery 6 Ga 39"red	46 5	532121305	Switch Plunger Nc Gray
14	532125104	Switch Ign 5 Term Wo/wash/nut	47 8	317021008	Screw Tap Hex #10-24unc X 1/2
15	532124211	Nut Ignition	48 5	532121264	Caps Battery 20/25/30 AMP
16	532122147	Key Ign Molded Generic	49 5	532108236	Bracket Switch Clutch
17	532109081	Solenoid	50 5	532130890	Bracket Switch Interlock
18	532110712	Switch Light Blk Blk Red	51 8	371031008	Screw Hex Washer Hd 10-32 X 1/
21	532108423	Cable Battery 6 Ga 16"red		373951000	Nut Keps #10-32 Unf
22	532131563	Cover Terminal Red	53 5	532124900	Ammeter Round 15 AMP
23	532124773	Cable Ground 6 Ga 12"black		32131708	Bracket Ammeter 2 242 X 1 180
25	532109596	CLAMP Hose Olive	55 8	319070818	Washer 7/32 X 1/2 X 18 Ga
26	810040400	Washer Lock Hvy Helical 1/4		310101000	Washer Lock
27	873350400	Nut Jam Hex 1/4-20 Unc	57 8	73911000	Nut
28	874780408	Bolt Fin Hex 1/4-20uncx1/2 Gr5			

NOTE: All component dimensions given in U.S. inches. 1 inch = 25.4 mm

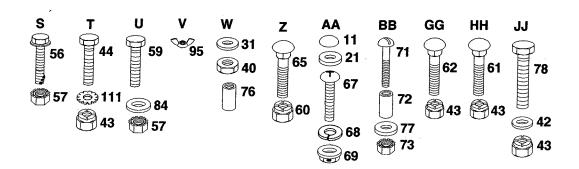
REPAIR PARTS 12.5 HP 42" TRACTOR-MODEL NO. LT125 (H12542A), PRODUCT NO. 954 00 05-42 **ENCLOSURES** GG **I**GG

30

12.5 HP 42" TRACTOR-MODEL NO. LT125 (H12542A), PRODUCT NO. 954 00 05-42 ENCLOSURES

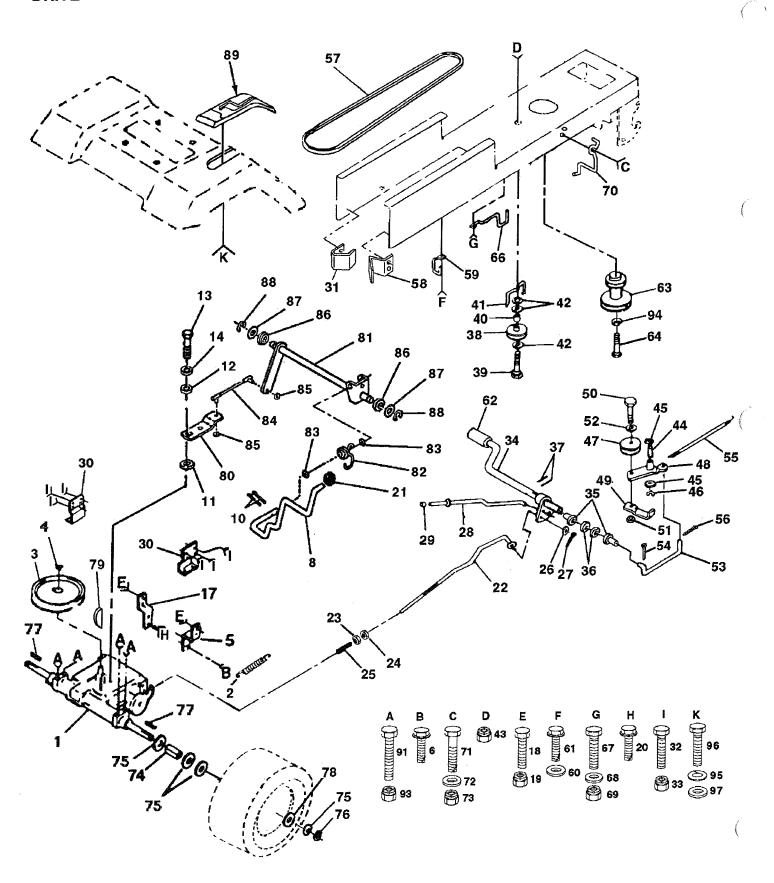
	EY PART O. NO.	DESCRIPTION	KI Ne	ΕΥ	PART NO.	DESCRIPTION
1	811050400	Washer Lock Ext Tooth 1/4	47		17490612	Screw Thdrol 3/8-16x3/4 Ty-tt
2	873510400	Nut Keps Hex 1/4-20 Unc	48		74760440	Bolt Hex Fin 1/4-20 Unc 2-1/2
3	532125393	Panel Side LH LT Husq Grey	49		32123481	Bolt Shoulder 1/4-20 Unc
4	532125455	Plate Sikscr D M Yp Wa Ni Nc G	50		73680400	
5	532124182	Dash Yp Gray Hole "a" 88	51		4760620	Nut Crownlock 1/4-20 Unc Bolt Fin Hex 3/8-16unc X 1-1/4
6	532104783	Dash Lower	52		3510600	
7	532127321	Grille Asm Husqvarna LT Gray	53		7490608	Nut Keps Hex 3/8-16unc
8	532137654	Plate Sprt Brty LT Wide(str Hy	56		4780512	Screw Thdrol 3/8-16x1/2 Ty-tt Bolt Fin Hex 5/16-18unc X 3/4
9	532124130	Support Dash	57		3510500	
10	532104915	Strip Foam	58		32136619	Nut Keps 5/16-18 Unc
11	532110356	Cap Snap Black	59			Bracket Fender Repl 109873x
12	532106784	Strap Asm Hinge Rear	60		'4180512 '3800600	Screw Mach TRHD 5/16-18uncx3/4
13	532104618	Strap Asm Hinge Front	61			Nut Lock Hex W/wsh 3/8-16unc
14	532125454	Hood Husqvarna LT/YT/GT Ms422	62		2140608	Bolt Rdhd Sqnk 3/8-16unc X 1
15	532124250	Lens Headlight LH Smoked	63		2110606	Bolt Rdhd Sht Sqnk 3/8-16 X3/4
16	532124251	Lens Headlight RH Smoked	65		2121794	Cover Access Black Square
17	532121610	Bracket Asm Frame Pivot LH	66		2140606	Bolt Rdhd Sqnk 3/8-16unc X3/4
18	532127324	Grille LT	67		2108256	Pad Footrest Rbr Sq Generic
19	532126025	Support Asm Grille	68		4191008	Screw Mach Cr Pan #10-24 X 1/2
20	532110852	Bracket Asm Frame Pivot Hinge	69	01	0071000	Washer Lock #10
21	532110357	Cap Washer Snap Nat	70		2125004	Nut Weld
22	137946X418	Panel Side RH LT Husq Ms-418	70 71		2109808	Latch Chute Blk
23	532132069	Panel Dash RH	71 72		4981020	Screw Mach Cr Pan 10-24 X1-1/4
24	532124914	Footrest Pnt RH (Husq Gray)	73		2007206	Spacer Split #10 X 3/4 Cad/zin
25	532135034	Chassis Widmt 12 Ga 38/42 W/pvt	73 76		3731000 2001260	Nut Keps #10-24 Unc
26	532137275	Drawbar Stretch	76 77			Spacer 17/64 X 1/2 X 3/8
27	532137027	Panel Dash Lh Inf Hgt	77 78		9070818	Washer 7/32 X 1/2 X 18 Ga
27 28	532124899	Footrest Pnt LH (Husq Gray)	79 79		4760614 2124996	Bolt Fin Hex 3/8-16unc X 7/8
30	532125453	Saddle Slkscr LT Goose/nk F/s	81		2124990	Clip Line Fuel 13/32 Mtg Hole
31	819091216	Washer 9/32 X 3/4 X 16 Ga	82		2105037	Baffle Vertical
36	532134014	Plug Dome Black	84			Strip Foam 18"
37	126599X422	Fender Pnt W/sht W/ign Ms-422	95		9111116	Washer 11/32 X 11/16 X 16 Ga
40	873220400	Nut Fin Hex 1/4-20 Unc	96		2123198 9071216	Nut Plastic Locking Wng 1/4-20
41	874760612	Bolt Fin Hex 3/8-16unc X 3/4			2005479	Washer 7/32 x 3/4 x 16 Ga
42	819131312	Washer 13/32 X 13/16 X 12 Ga	100	500	2000479	Plug Button Blk 359 Dia Choke
43	873680600	Nut Crownlock 3/8-16 Unc	110	522	2134774 2134775	Bracket Asm Pvt42 LH MWR Rear
44	874760616	Bolt Fin Hex 3/8-16unc X 1	111		1050600	Bracket Asm Pvt42 RH MWR Rear Washer Lock Ext Tooth 3/8
46	532121235	Spacer Split 391x1 88 Blk/zin	111	011	00000	WASHELLOCK EXLITUDIT 3/0

NOTE: All component dimensions given in U.S. inches. 1 inch = 25.4 mm



REPAIR PARTS

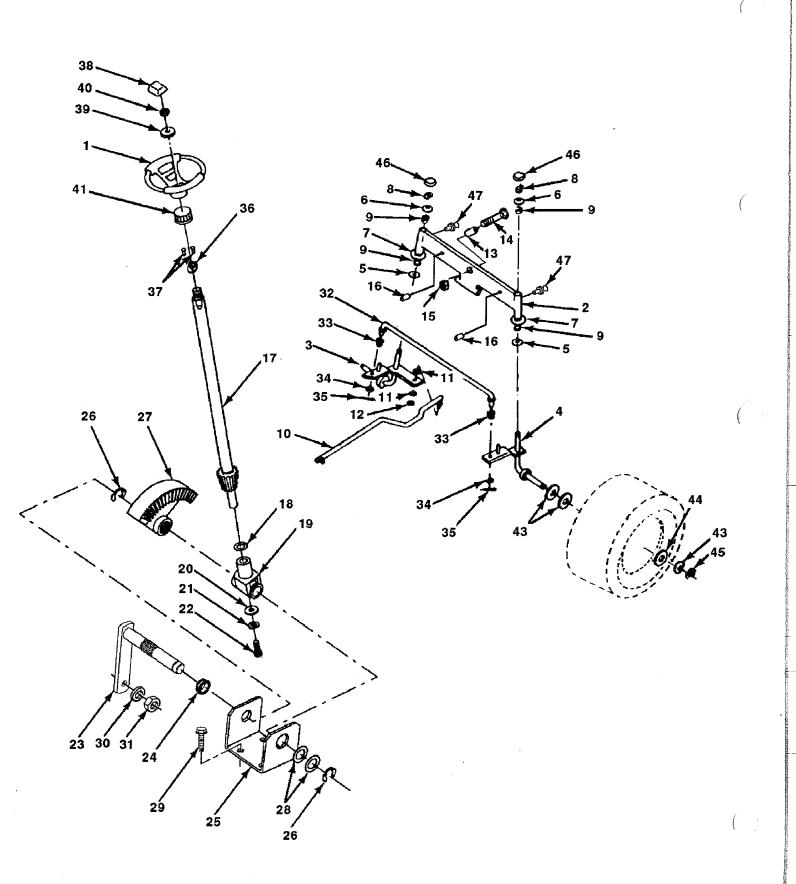
12.5 HP 42" TRACTOR-MODEL NO. LT125 (H12542A), PRODUCT NO. 954 00 05-42 DRIVE



12.5 HP 42" TRACTOR-MODEL NO. LT125 (H12542A), PRODUCT NO. 954 00 05-42 DRIVE

KEY NO.	PART NO.	DESCRIPTION	KE NO		PART NO.	DESCRIPTION
17 18 19 20 21 22 22 24 25 26 27 28 29 30 31 32 33 34 40 41 42 43 44 45 46 47 48 49 50 50 50 50 50 50 50 50 50 50 50 50 50	532110422 532123666 812000028 532121520 817490512 532127270 876020416 532105701 819091210 871040412 810040400 532127285 874760612 873680600 817490512 532121274 532130804 873800600 873350600 532106888 819131316 876020412 532133261 532174760512 873680500 532124244 532120183 819211616 532124963 532124963 532124963 532124963 532124963 532124963 532124963 532124963 532124963 532124963 532124963 532124963 532124963 532124963 532124963 532123674 874760644 532124965 532124965 532123674 874760644 532124965 532123674 874760644 532124965 532123674 874760644 532124965 53212305 532123789 32123789 32123789 32123789 32123205 574760624 773680600	Transaxle 6sp 930 Peerless LT Model # 930-010 Spring Return Brake T/a Zinc Pulley Transaxle 18"tires Ring Retainer # 5100-62 Strap Torque 30 Degrees Screw Thdrol 5/16-18 X 3/4 TYT Rod Shifter Blk Zinc 13 17 Lg Pin Cotter 1/8 X 1 Cad Washer Plate Shf 388 Sq Hole Washer Plate Shf 388 Sq Hole Washer 9/32 X 3/4 X 10 Ga Bolt Fin Hex 1/4-28unfx3/4 Gr8 Washer Lock Hvy Helical 1/4 Strap Torque LT Bolt Fin Hex 3/8-16unc X 3/4 Nut Crownlock 3/8-16 Unc Screw Thdrol 5/16-18 X 3/4 TYT Knob Duckhead 1/2-13unc Blk Rod Brake Blk Zinc 27 326 Nut Lock Hex W/wsh 3/8-16unc Nut Hex Jam 3/8-16 Unc Spring Rod Brake 2 00 Zinc Washer 13/32 X 13/16 X 16 Ga Pin Cotter 1/8 X 3/4 Cad Rod Brake Parking Black Bracket Mtg Transaxle Keeper Belt LH LT 14 Ga Bolt Hex Hd 5/16-18unc X 3/4 Nut Crown Lock 5/16-18 Shaft Asm Pedal Foot 1 930 Bearing Nylon Blk 629 id Washer 21/32 X 1 X 16 Ga Pin Roll 3/16 X 1" Pulley Idler Flat Bolt Fin Hex 3/8-16unc X 2-3/4 Spacer Split 395 X 59 Bzp Keeper Belt Retainer Washer 13/32 X 13/16 X 12 Ga Nut Crownlock 3/8-16 Unc Bearing Nyl 503 X 628 X 1 25 Washer Hardened Ring Klip #t5304-50 Pulley Idler V Groove Plastic Bellcrank Asm Clutch Retainer Belt Style Spring Bolt Hex Hd 3/8-16unc X 1-1/2 Nut Crownlock 3/8-16 Unc	97	58 55 55 8 8 5 5 8 8 8 5 5 8 8 5 5 5 5	319131316 532105710 376020412 532105709 376020412 532130801 532127274 532136715 519131312 17490612 532123533 532134825 571170764 532129921 74760616 19131312 73680600 32134683 74760616 19132012 73680600 32137057 32121749 12000001 32137057 32121749 12000001 32137057 32121749 12000001 3213768 32121748 32123782 19171216 32123782 19171216 32123782 19171216 32123782 19171216 32123783 73530400 32131636 74760536 73680500 0040700 0100800 74640808 9060718 All compone 1 inch = 25.	Washer 13/32 X 13/16 X 16 Ga Link Clutch 7 66 Pin Cotter 1/8 X 3/4 Cad Spring Return Clutch 6 75 Pin Cotter 1/8 X 3/4 Cad V-Belt Ground Drive 95 25 42" Keeper Belt RH LT Pnt/zinc 16g Keeper Belt Chassis Span Ctr Washer 13/32 X 13/16 X 12 Ga Screw Thdrol 3/8-16x3/4 Ty-tt Cover Pedal Premuim Engine Pulley LT/YT Bolt Hex 7/16-20x4 Gr 5 Keeper Belt Engine LH LT Bolt Fin Hex 3/8-16unc X 1 Washer 13/32 X 13/16 X 12 Ga Nut Crownlock 3/8-16 Unc Guide Belt Mower Drive RH Bolt Fin Hex 3/8-16unc X 1 Washer 13/32 X 1-1/4 X 12 Ga Nut Crownlock 3/8-16 Unc Spacer Axle Washer 25/32 X 1 1/4 X 16 Ga E-ring #5133-75 Key Square 2 0 X 1845/ 1865 Washer 25/32 X 1-5/8 X 16 Ga Key Woodruff #9 3/16 X 3/4 Arm Shift Transaxle Shaft Asm Cross 18"t 42"deck Spring Torsion T/a Washer 17/32 X 3/4 X 16 Ga Rod Link Shift Adj 3 710 Nut Nylock 1/4-28 Bushing Rod Strg 629/632 Id Washer 21/32 X 1-1/4 X 16 Ga Ring Klip #5304-62 Console Shift 6sp W/ign LT Bolt Fin Hex 5/16-18uncx 2 1/4 Nut Crown Lock 5/16-18 Washer Lock Hvy Hlcl Spr 7/16 Washer Lock #8 Screw #8x1/2 Washer 3/16 X 7/16 X 18 Ga ent dimensions given in U.S. inches 4 mm

12.5 HP 42" TRACTOR-MODEL NO. LT125 (H12542A), PRODUCT NO. 954 00 05-42 STEERING ASSEMBLY

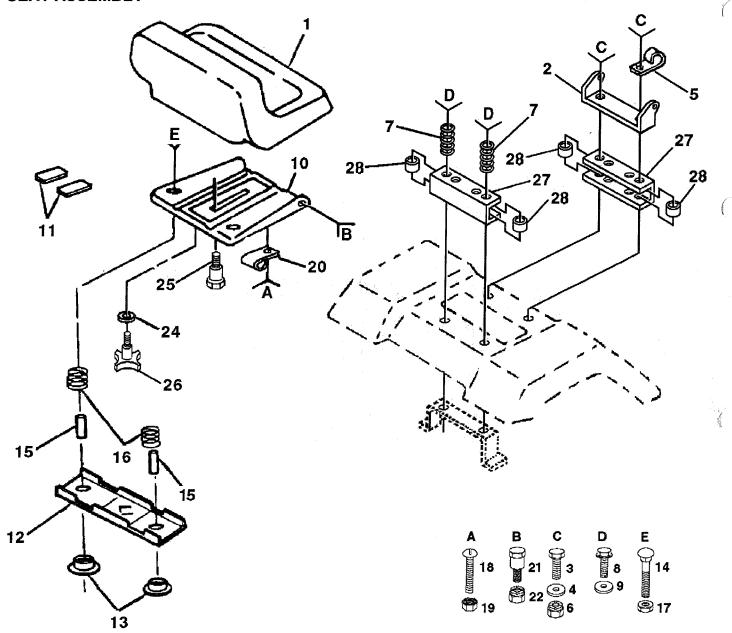


12.5 HP 42" TRACTOR-MODEL NO. LT125 (H12542A), PRODUCT NO. 954 00 05-42 STEERING ASSEMBLY

KE NC		DESCRIPTION
1234567891011213145617892012222222222333333333334444444444444444	532124415 532133988 532135227 532135228 532124931 532121748 819272016 812000029 532124937 532130468 810040600 873610600 532110438 874011056 873901000 532132624 532128758 532057079 532124035 532124035 532124035 532124036 812000029 532132624 532124931 817490612 810040600 873610600 873610600 532130465 532124034 532124931 817490612 810040600 873610600 532130465 532124034 532124034 532124034 532124034 532124034 532124034 532124034 532124034 532124034 532124034 532124034 532124034 532124034 532124034 532124034 532124034 532124034 532124034 532124034 532124034 532124034 532124034 532124034 532124034 532124034 532124034 532124034 532124034 532124034 532124034 532124034 532124034 532124034	Wheel Steering Auto Grey Axle Asm Fr LT W/gzks 38/42 Spindle Asm LH Spindle Asm RH Bearing Race Thrust Harden Washer 25/32 X 1-5/8 X 16 Ga Washer 27/32 X 1-1/4 X 16 Ga Ring Klip #t5304-75 Bearing Col Strg Blk Link Drag Sol Ball Jt 20 064 Washer Lock Hvy Hlcl Spr 3/8 Nut Fin Hex 3/8-24 Unf Spacer Bearing Axle Front Bolt Hex 5/8-11 Unc X 3-1/2 Nut Lock Flange 5/8-11 Unc Pin Axle 5/8 X 1 55/1 54 Lg Shaft Asm Strg 18 31x3/4 Yp LT Washer Thrust 515x 750x 033 Support Shaft Washer Shim 1/4 X 5/8 X 062 Washer Lock Hvy Helical 1/4 Screw Hex Socket 1/4-20 X 5/8 Shaft Asm Pittman Nyliner Snap In Bracket Steering Ring Klip #t5304-75 Gear Sector Bearing Race Thrust Harden Screw Thdrol 3/8-16x3/4 Ty-tt Washer Lock Hvy Hlcl Spr 3/8 Nut Fin Hex 3/8-24 Unf Rod Tie Wire Form 19 75 Mech Bushing Link Drag Blk LR Washer 13/32 X 7/8 X 16 Ga Pin Cotter 1/8 X 3/4 Cad Bushing Strg Blk 742/747 Id Screw Slftp #10-16 X 1/2 Ty-b Insert Cap Strg Wh Aut Hus Gry Washer 53 X 2 25 X 160 Zinc Nut Hex Jam Toplock 1/2-20 Unf Adapter Wheel Strg 758/ 753id Washer 25/32 X 1 1/4 X 16 Ga Ring Klip #t5304-75 Cap Spindle Fr Top Blk Fitting Grease

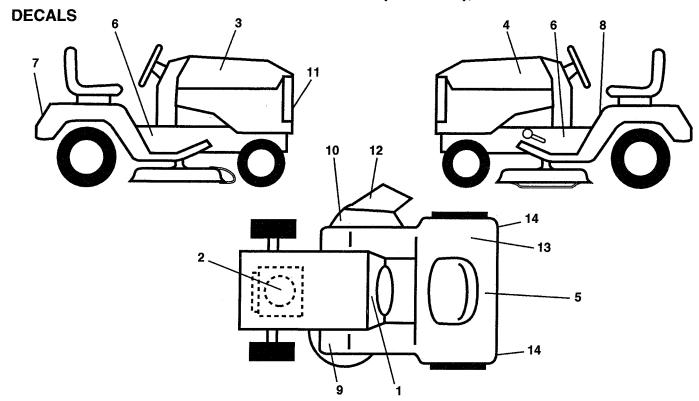
NOTE: All component dimensions given in U.S. inches 1 inch = 25.4 mm

12.5 HP 42" TRACTOR-MODEL NO. LT125 (H12542A), PRODUCT NO. 954 00 05-42 **SEAT ASSEMBLY**



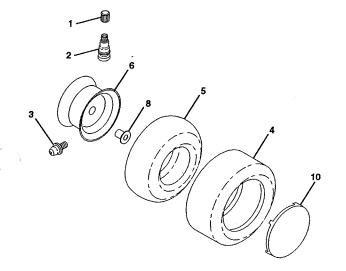
VEV	DADT		WEV.	/ DA	DT	
KEY NO.	PART NO.	DESCRIPTION	KEY NO.	NC	ART	DESCRIPTION
110.						
	532124185	Seat V-450 Gry/blk Std	16		21250	Spring Cprsn 1 27 Blk Pnt
2	532126656	Bracket Pivot Šeat 8 720	17	53212	23976	Nut Lock 1/4 Lge Flg Gr 5 Zinc
3	874760640	Bolt Hex Fin 3/8-16unc X 2-1/2	18		41008	Screw SLTD Pan Hd #10-32 X 1/2
4	819131210	Washer 13/32 X 3/4 X 10 Ga	19	87395	51000	Nut Keps #10-32 Unf
5	532124996	Clip Line Fuel 13/32 Mtg Hole	20	53212	24967	Clip Insulated 11/32 Mtg Hole
6	873680600	Nut Crownlock 3/8-16 Unc	21	53210	05529	Bolt Shoulder 5/16-18 Unc Blkz
7	532124181	Spring Seat Cprsn 2 250 Blk Zi	22	87368	30500	Nut Crown Lock 5/16-18
8	817490640	Screw Hwsh Thdrol 3/8-16x2-1/2	24	81917	71912	Washer 17/32 X 1-3/16 X 12 Ga
	819131614	Washer 13/32 X 1 X 14 Ga	25	53212	27018	Bolt Shoulder 5/16-18 X 62
10	532131451	Pan Seat	26	53212	20068	Knob Seat 1/2-13unc Blk
	532121251	Strip Foam Gray Or Black	27	53213	31772	Spacer Seat
12	532121246	Bracket Mounting Switch	28	53213	31771	Spacer Split
13	532121248	Bushing Snap Blk Nyl 50 Id				
14	872050411	Bolt Rdhd Sht Nk 1/4-20x1-3/8	NOT	E: All	compone	nt dimensions given in U.S. inches
15	532134300	Spacer Split 28x 96 Yel Zinc		1 in	nch = 25.4	1 mm

12.5 HP 42" TRACTOR-MODEL NO. LT125 (H12542A), PRODUCT NO. 954 00 05-42



KEY	PART		KEY	PART	
NO.	NO.	DESCRIPTION	NO.	NO.	DESCRIPTION
1	532136795	Decal Instruction Dash Eng/fr	12A	532126347	Decal Warn Deflec Span/ital
2	532129057	Decal Engine 12 5HP B&S	13	532125690	Decal 100 Dba
3	532137708	Decal Hood RH Husq LT125	14	532106202	Reflector Tail Light Red/amber
4	532137707	Decal Hood LH Husq LT125	-	532138311	Decal Lift Handle(Lift Handle)
5	532121549	Decal Caution Battery Fr/ger	-	532137948	Manual Owners H12542a English
6	532125946	Decal Chassis Lawn Tractor	-	532137949	Manual Owners H12542a French
7	532131582	Decal Fender Husqvarna			
8	532133795	Decal Caution Fender Eng/fr	Avail	able accessor	ies not included with tractor:
8A	532126155	Decal Inst Warn Sw/nor/dan/fin	-	BP20	42" Snow blade
8B	532126348	Decal Inst Warn Span/ital	-	GWN42	Guage Wheels for 42" Vent Deck
9	532101892	Decal Clutch/brake Eng/fr	-	LAD18	Tire Chains
10	532137259	Decal Warning MULT-LANGUAGE	-	LC05	33 lb. Weights (pairs)
11	532125989	Decal Grille Husqvarna"h"logo	-	SB20	40" Snow Thrower
12	532126193	Decal Warn Def Św/nor/dan/̆fin			

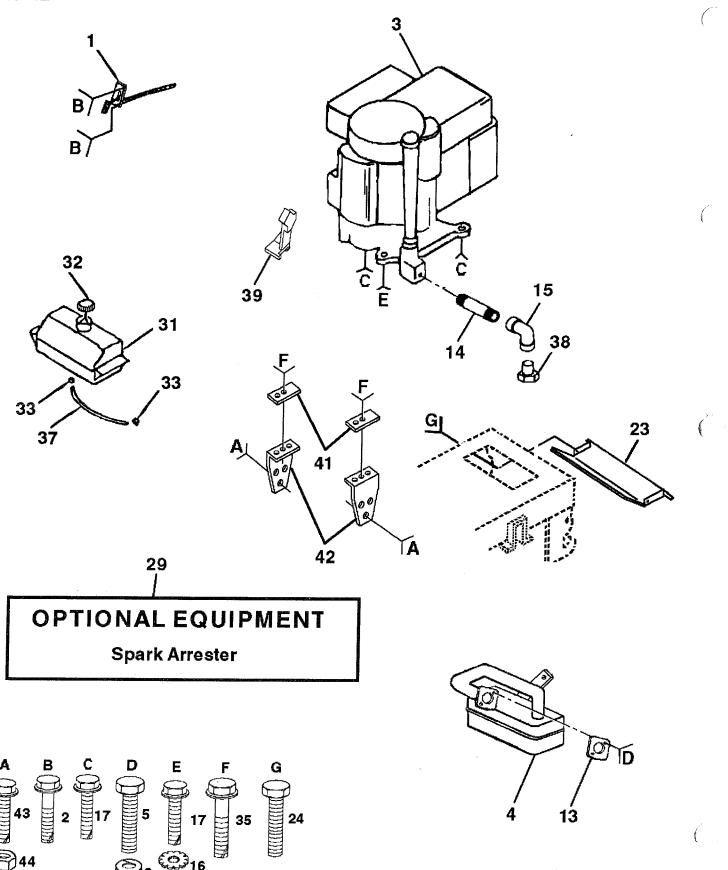
WHEELS & TIRES



KEY	/ PART	
NO.	NO.	DESCRIPTION
1	532059192	Cap Valve Tire
2	532065139	Stem Valve
3	532124957	Fitting Grease (Front Wheel Only)
4	532106222	Tire F Ts 15 X 6 0 - 6 Service
-	532106268	Tire R Ts 18x9 5-8 C Service
5	532059904	Tube Front (Service Item Only)
-	532124926	Tube Rear (Service Item Only)
6	532124999	Rim Asm 8"rear White Service
8	532124959	Bearing Flange (Front Wheel Only)
10	532124577	Cover Wheel 6"white
-	532124578	Cover Wheel 8"white

NOTE: All component dimensions given in U.S. inches 1 inch = 25.4 mm

12.5 HP 42" TRACTOR-MODEL NO. LT125 (H12542A), PRODUCT NO. 954 00 05-42 ENGINE

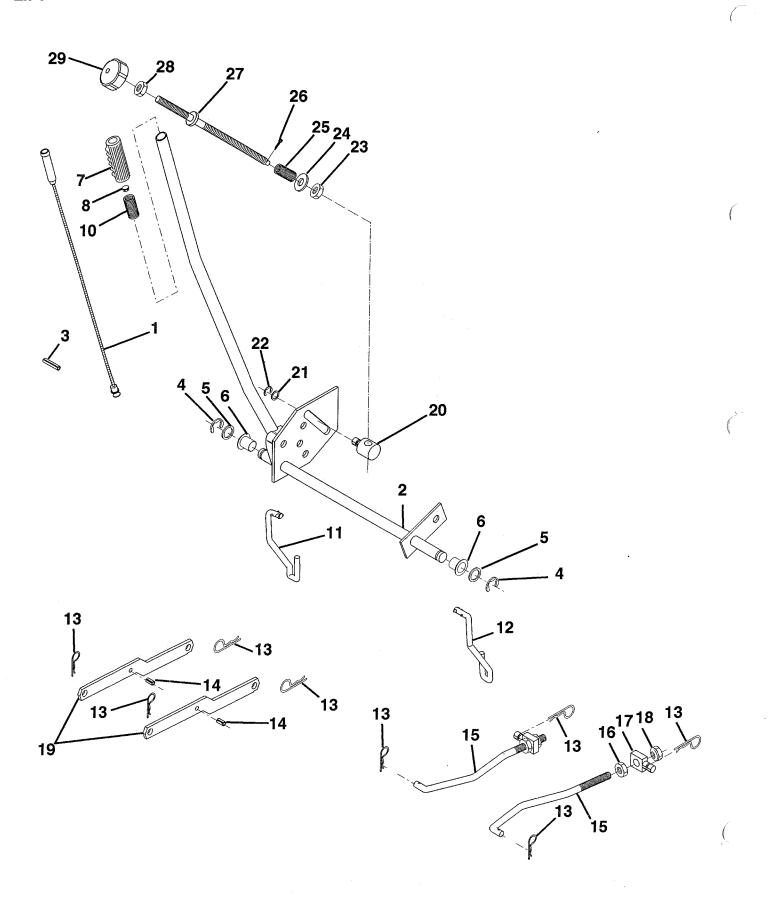


12.5 HP 42" TRACTOR-MODEL NO. LT125 (H12542A), PRODUCT NO. 954 00 05-42 ENGINE

NO NO		DESCRIPTION
1	532132754	Control Th/ch RH Blk Flg 35 85
2 3	817720410	Screw Hex Thd Cut 1/4-20x5/8 T Engine B&S 12 5HP Icq Dual 1vt
4	532137348	Model No. 286707 Muffler LT B&S 12/12 5 HP
4 5 6	871070510	Screw Hexhd Cap 5/16-18x5/8
	810040500	Washer Lock Hvy Hlcl Spr 5/16
13	532125593	Gasket Eng 1 313 ld Tin Plated
14	813280324	Nipple Pipe 3/8 Npt X 3"
15 16		Elbow Std 90 Degree 3/8-18 Npt
17	817490620	Washer Lock Ext Tooth 3/8 Screw Thdrol 3/8-16x1-1/4 TYTT
23		Shield Heat Browning LT/YT
24		Screw Tap Hex #10-24unc X 1/2
29	532137180	Kit Spark Arrestor (Flat Scrn)
31	532109202	Tank Fuel Front 1 25
32	532123549	Cap Asm Fuel W/sym Vented
33	532123487	CLAMP Hose Blk
35	817490612	Screw Thdrol 3/8-16x3/4 Ty-tt
37	532124923	Line Fuel 7 5"
38		Plug Oil Drain (Order From Engine
39	532133097	Manufacturer) Stop Throt 2700 Rpm
41	532128230	Strap Support Fuel Tank
42	532128229	Bracket Support Tank Fuel
43	874760616	Bolt Fin Hex 3/8-16unc X 1
44	873680600	Nut Crownlock 3/8-16 Unc

NOTE: All component dimensions given in U.S. inches. 1 inch = 25.4 mm

12.5 HP 42" TRACTOR-MODEL NO. LT125 (H12542A), PRODUCT NO. 954 00 05-42 LIFT

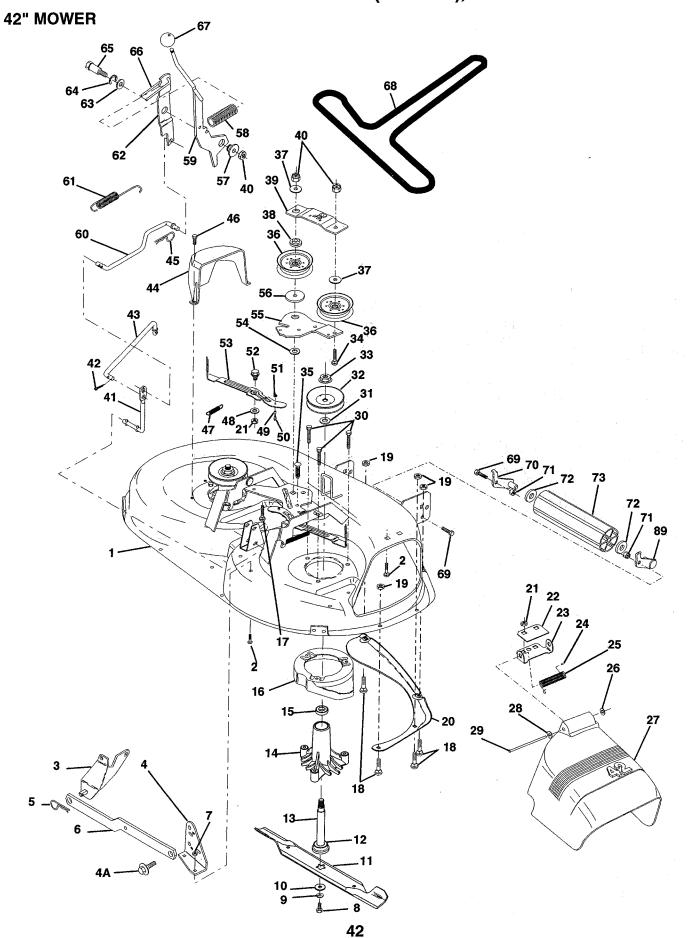


12.5 HP 42" TRACTOR-MODEL NO. LT125 (H12542A), PRODUCT NO. 954 00 05-42 LIFT

KE' NO.		DESCRIPTION
NO. 1234567801121314516171819	NO. 532136973 532137111 532105767 812000002 819211416 532120183 532125631 532124526 532122512 532134619 532135388 532124670 532135563 532127218 873350800 532130171 873800800 532130832	Wire Asm Inner W/plunger 17 32 Shaft Asm Lift 93 LH Lift Pin Groove 1 500 Zinc E Ring #5133-62 Washer 21/32 X 7/8 X 16 Ga Bearing Nylon Blk 629 Id Grip Handle Fluted Blk Button Plunger Black Spring Cprsn 3 750 Oiled Link Lift LH Fixed Length Link Lift RH Fixed Length Retainer Spring Pin Roll SLT 5/16 X 1 25 Blk O Link Front Nut Jam Hex 1/2-13 Unc Trunnion Blk Zinc Nut Lock W/wsh 1/2-13unc Arm Suspension Rear
20 21 22	532110810 819151216 812000037	Trunnion Dp Stop Dbl Thds PLT Washer 15/32 X 3/4 X 16 Ga Ring Klip #t5304-37
23 24 25 26 27 28 29	532110807 819131016 532124874 876020308 532110729 873350600 532138057	Nut Special Washer 13/32 X 5/8 X 16 Ga Spring 2-1/8" Pin Cotter 3/32 X 1/2 Rod Adj Lift Zinc 9 00 Wrk Lg Nut Hex Jam 3/8-16 Unc Knob Inf 3/8-16 Unc Blk W/sym

NOTE: All component dimensions given in U.S. inches 1 inch = 25.4 mm

12.5 HP 42" TRACTOR-MODEL NO. LT125 (H12542A), PRODUCT NO. 954 00 05-42



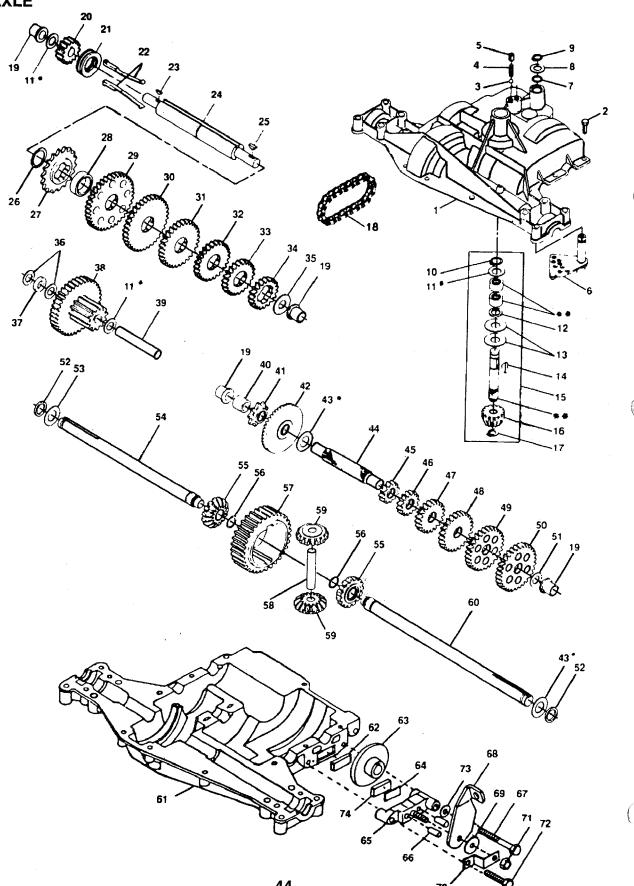
12.5 HP 42" TRACTOR-MODEL NO. LT125 (H12542A), PRODUCT NO. 954 00 05-42 42" MOWER

KEY NO.		DESCRIPTION	KEY NO.	PART NO.	DESCRIPTION
1 2 3 4 4A	532138024 872140506 532138017 532138440 532132827	Deck Asm MWR 42"weldment Bolt Rdhd Sqnk 5/16-18unc X3/4 Bracket Asm Fr Sway Bar 38/42 Bracket Asm Deck 42"sway Bar Bolt Shoulder	40 41 42 43 44	873680600 532133551 876020312 532133504 532134236	Nut Crownlock 3/8-16 Unc Rod Pivot W/nibs Pin Cotter 3/32 X 3/4 Cad Rod Clutch Secondary W/nibs Guard Mandrel LH Black
5 6 7 8	532124670 532130832 873800500 532850857	Retainer Spring Arm Suspension Rear Locknut-hex W/ins 5/16-18unc P Bolt 3/8-24x1 25 Gr8 Patched	45 46 47 48	532124788 817720410 532131335 532133944	Spring Retainer 1" Zinc/cad Screw Hex Thd Cut 1/4-20x5/8 T Spring Extension Washer Hardened Smaller
9 10 11 12 13	810030600 532129962 532127843 532129895 532133172	Washer Lock Hvy 3/8 Unplated Washer Hard Blade Mower Vented Blade Mower High Perf 42" Bearing Ball #6204 (Mandrel) Shaft Asm W/lower Bearing	49 50 51 52 53	532133940 532131340 532069180 532105529 532131845	Roller Asm Cam Follower 42"dec Bolt Shldr 10-24 Zinc Gr 5 42" Nut Lock #10-24 Unc Bolt Shoulder 5/16-18 Unc Blkz Arm Asm Pad Brake
14 15 16 17 18	532128774 532110485 532136929 872110618	Housing Mandrel Vented(machd) Bearing Ball Mandrel Stripper Mower Vented Bolt Rdhd Sqnk 3/8-16 X 2-1/4	54 55 56 57	532133943 532133844 532122052 532127498	Washer Hardened Arm Idler 42"mower LT/YT Spacer Retainer Pm Mower Bushing 747 Od X 794 Lg Brass
19 20 21 22	872110505 873800500 532136888 873680500 532134753	Bolt Carr 5/16-18 X 5/8 Short Locknut-hex W/ins 5/16-18unc P Baffle Vortex 42 Nut Crown Lock 5/16-18 Stiffener Bracket 42"deck	58 59 60 61 62	532128759 532131813 532134666 532131870 532127847	Spring Clutch Mower 2 750 Zinc Lever Asm Clutch Primary Yp Rod Clutch Primary 38/42 Spring Return Arm Clutch Secondary
23 24 25 26 27	532131267 532105304 532123713 532110452	Bracket Deflector Mower 42" Cap Sleeve 80x 112 Blk Mower Spring Torsion Deflector 2 52 Nut Push Phos & Oil	63 64 65 66	532121748 812000029 532128903 532127845	Washer 25/32 X 1-5/8 X 16 Ga Ring Klip #t5304-75 Bolt Shoulder 3/8-16 Unc 1 44 Keeper Spring 4 000
28 29 30 31	532130968 819111016 532131491 532078158 532129963	Shield Deflector Mower 42" Blk Washer 11/32 X 5/8 X 16 Ga Rod Hinge 42"6 75 Wlg Bolt 5/16-18 X 1 25 T/t Washer Spacer Mower Vented	70	532132044 532130969 874760616 532132274 873680600	Cover Handle Round Black 5 25 V-Belt Mower 42" 92 40 Bolt Fin Hex 3/8-16unc X 1 Bracket Asm Noseroller LH Nut Crownlock 3/8-16 Unc
32 33 34 35 36	532129861 873050900 872110614 532133835 532131494	Pulley Mandrel 42" Nut 9/16top Lock Flng Oil Dip Bolt Rdhd 3/8-16uncx1-3/4 Gr5 Fastner Christmas Tree Pulley Idler Flat 3 060	73 89	819171416 532132264 532132273 532136328 532130794	Washer 17/32 X 7/8 X 16 Ga Roller Nose 38 & 42 Bracket Asm Noseroller RH Deck Serv 42" Mech Vent Europe Mandrel Asm Service
37 38 39	819131612 532133502 532133503	Washer 13/32 X 1 X 12 Ga Spacer Arm Idler Upper Hdn 42" Stiffener Arm Idler Upper 42"			ent dimensions given in U.S. inches

12.5 HP 42" TRACTOR-MODEL NO. LT125 (H12542A), PRODUCT NO. 954 00 05-42

DANA TRANSAXLE - MODEL NUMBER 4360-07

TRANSAXLE



12.5 HP 42" TRACTOR-MODEL NO. LT125 (H12542A), PRODUCT NO. 954 00 05-42 DANA TRANSAXLE - MODEL NUMBER 4360-07

TRANSAXLE

	PART NO.	DESCRIPTION		PART NO.	DESCRIPTION
1	3865	Housing, Upper	41	3645	Sprocket, 9 Teeth
2	1919	Screw, Tapping, Large	42	3853	Gear, Bevel, 42 Teeth
_		1/4-20 x .734	43	3749	* Washer, Plain .758 x 1.12 x .010
3	1151	Ball, Detent		3652	* Washer, Plain .758 x 1.12 x .015
4	3626	Spring, Detent		3693	* Washer, Plain .758 x 1.12 x .020
5 6	3623	Screw, Set		3653	* Washer, Plain .758 x 1.12 x .025
	4336	Assembly, Shifter		3408	* Washer, Plain .758 x 1.25 x .020
7 8	3884 3885	O-Ring		3732 3184	* Washer, Plain .758 x 1.25 x .025
O	3886	* Washer, Plain .505 x .942 x .006 * Washer, Plain .505 x .942 x .010		3733	* Washer, Plain .758 x 1.25 x .031 * Washer, Plain .758 x 1.25 x .035
	3887	* Washer, Plain .505 x .942 x .015		3198	* Washer, Plain .758 x 1.25 x .040
	3888	* Washer, Plain .505 x .942 x .020		3734	* Washer, Plain .758 x 1.25 x .045
	3889	* Washer, Plain .505 x .942 x .026		3735	* Washer, Plain .758 x 1.25 x .050
	3121	* Washer, Plain .505 x .942 x .030		3736	* Washer, Plain .758 x 1.25 x .055
	3890	* Washer, Plain .505 x .942 x .040		3180	* Washer, Plain .758 x 1.25 x .062
9	1100	Ring, Retaining	44	3882	Shaft, Drive
10	1099	Ring, Retaining	45	3646	Gear, Spur, 12 Teeth
11	1959	* Washer, Plain .632 x 1.00 x .010	46	3707	Gear, Spur, 15 Teeth
	1441	* Washer, Plain .632 x 1.00 x .020	47	3866	Gear, Spur, 20 Teeth
	1423 1082	* Washer, Plain .632 x 1.00 x .026	48 49	3719 3868	Gear, Spur, 25 Teeth Gear, Spur, 28 Teeth
	1424	* Washer, Plain .632 x 1.00 x .031 * Washer, Plain .632 x 1.00 x .036	50	3683	Gear, Spur, 31 Teeth
	1068	* Washer, Plain .632 x 1.00 x .041	51	1145	Washer, Plain .632 x 1.00 x .060
	1425	* Washer, Plain .632 x 1.00 x .046	52	3191	Seal, Felt
	1358	* Washer, Plain .632 x 1.00 x .050	53	3180	Washer, Plain .758 x 1.25 x .062
	1145	* Washer, Plain .632 x 1.00 x .060	54	3880	Axle, Left Hand
	1319	* Washer, Plain .632 x 1.00 x .082	55	3780	Gear, Miter, 15 Teeth
12	3312	O-Ring	56	3656	Ring, Retaining_
13	3876	Washer, Plain .632 x 1.38 x .046	57	3839	Gear, Spur, 32 Teeth
14	1374	Key, Woodruff #9	58 50	3919	Shaft, Cross
15 16	4134 3590	Assembly, Kit, Input Shaft	59 60	3781 3881	Gear, Miter, 15 Teeth
17	3624	Pinion, Bevel, 14 Teeth Ring, Retaining	61	3864	Axle, Right Hand Housing, Lower
18	3625	Chain, 24 Pitches	62	3920	Puck, Friction
19	1542	Bearing, Flange	63	3276	Disc, Brake
20	3773	Gear, Spur, 14 Teeth	64	3758	Spacer
21	3631	Collar, Clutch	65	3916	Jaw, Brake
22	3828	Key, Clutch	66	3843	Pin, Dowel
23	1369	Key, Woodruff	67	3915	Screw, Tapping, Large
24	3883	Shaft, Intermediate		0700	5/16-18 x 2.25
25	1375	Key, Woodruff #61	68	3768	Lever, Actuating
	3627	Ring, Retaining	70	3760 3917	Washer, Plain .321 x 1.00 x .055
27 28	3830 3841	Sprocket, 18 Teeth Spacer	70 71	3847	Bracket, Anti-Rotation Locknut 5/16-24
	3786	Gear, Spur, 37 Teeth	72 72	3724	Screw, Tapping, Large
	3785	Gear, Spur, 35 Teeth	, _	0,21	5/16-18 x 1.44
	3867	Gear, Spur, 30 Teeth	73	3906	Washer, Plain .343 x .81 x .059
	3783	Gear, Spur, 25 Teeth	74	3907	Puck, Friction
	3869	Gear, Spur, 22 Teeth	75	4300	Grease
	3741	Gear, Spur, 19 Teeth			
	3628	Washer, Plain .640 x 1.37 x .061	*		ious Combinations To Maintain Proper
	1423	Washer, Plain .632 x 1.00 x .026		Clearances	S.
	3422	Spacer .630 x 1.00 x .169	**	Oudon Mari	Niveshau 1E
38	4286	Assembly, Gear, Combination of	••	Order Key	Number 15
39	3877	12 Teeth and 35 Teeth Shaft, Idler	NOT	F. All comp	onent dimensions given in U.S. inches
	3901	Spacer .635 x.875 x .755	14011		25.4 mm
	555.	Opador 1000 Aloro A 1700			