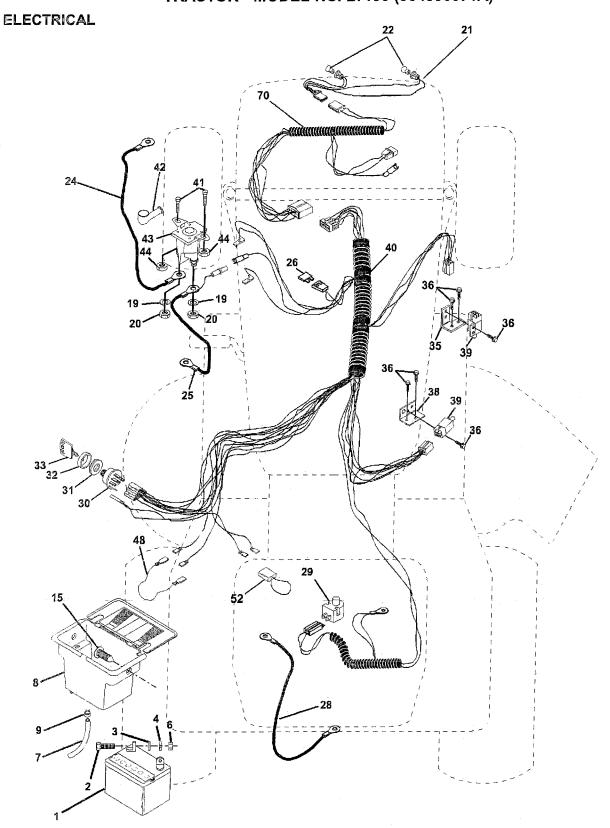
## TRACTOR - MODEL NO. LT130 (954830071A)



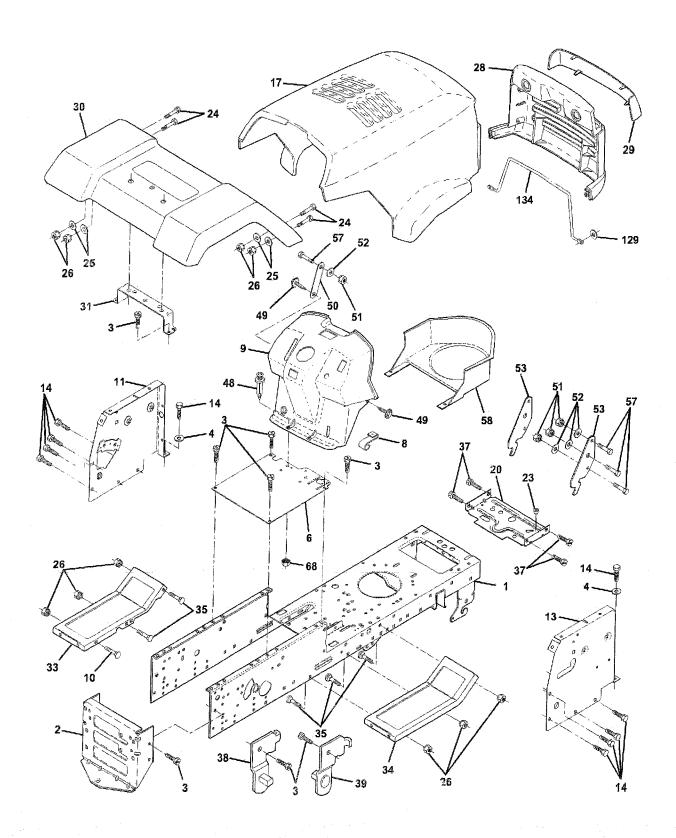
# TRACTOR - MODEL NO. LT130 (954830071A)

#### **ELECTRICAL**

KE NO		DESCRIPTION
1 3 4 6 7 8 9 15 19 20 21 22 24 25	810090400	Battery 12 Volt 25 AMP Bolt Hex Hd 1/4-20unc X 3/4 Washer 9/32 X 5/8 X 16 Ga. Washer Lock Hvy Helical 1/4 Nut Fin Hex 1/4-20 Unc Tube Plastic 12" Case Battery w/2 holes 2 battery Clamp Hose Olive Fastener Snap-In Washer Lock 1/4 Nut Jam Hex 1/4-20 Unc Harness Asm Light W/4152j Bulb Light #1156 Cable Battery 6 Ga 11" red Cable Battery 6 Ga 44" red w/16
26 28 29 30 31 32 33 35 36 38 39 40 41 42 43 44 48 52 70	532108824 532124773 532121305 532140301 532124211 532141226 532122147 532108236 817021008 532140336 532140336 532140336 532151212 871110408 532131563 532131563 532145673 873640400	wire Fuse 30 AMP Auto Green Cable Ground 6 Ga 12" black Switch Ign 4 pos w/lights Nut Ignition Cover Sw Ignition Key Ign Modleded Generic Bracket Switch Clutch Screw Tap Hex #10-24unc X 1/2 Bracket, Switch, Interlock Switch Intlk Clutch Red 4 Term Harness Ign. Lt P/L Mech HM 95 Bolt Blk Fin Hex 1/4 - 20 x 1/2 Cover Terminal Red Solenoid Nut Keps Hex 1/4-20 Unc Adapter Ammeter Rectangular Protection Wire Loop Harness, Eng.

**NOTE:** All component dimensions given in U.S. inches. 1 inch = 25.4 mm.

# TRACTOR - MODEL NO. LT130 (954830071A) CHASSIS AND ENCLOSURES



# TRACTOR - MODEL NO. LT130 (954830071A)

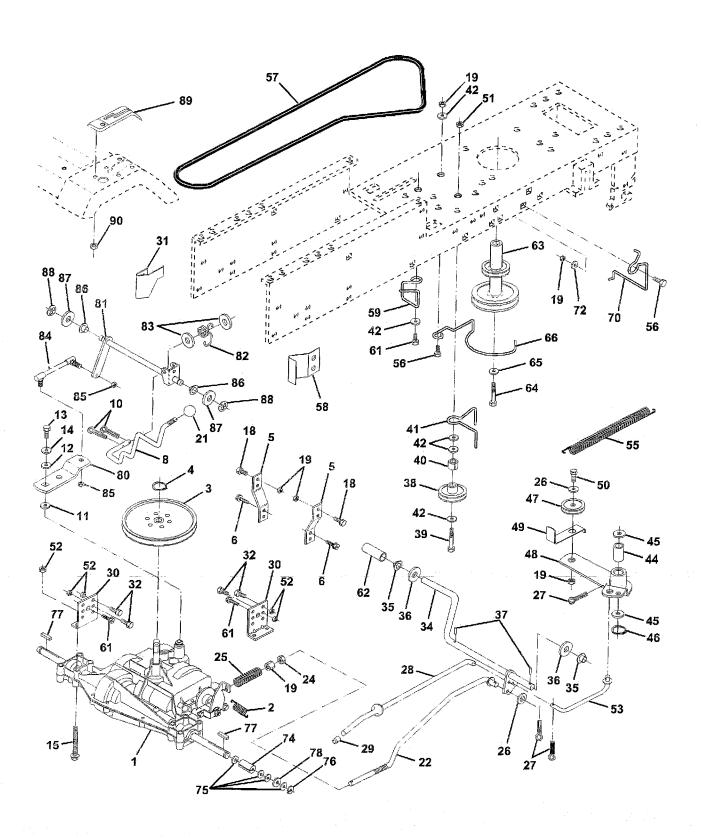
#### **CHASSIS AND ENCLOSURES**

KE NO		DESCRIPTION
1	532145501	Chassis Weldment 11ga
2	532140356	Drawbar, Stretch
3	817490612	Screw Thdrol 3/8-16x3/4 Ty-tt
4		Washer 13/32 x 3/4 x 16 Ga.
6		Saddle LT Fender Shift
8	532126471	Clip Insulator .406 Mtg Hole
9	532151011	Dash P/L M, N/AMM Ñ/HM Grey
10	872140608	Bolt Carriage 3/8-16 x 1
11	532146965	Panel Pnt Dash Lh
13	532146959	Panel Dash Rh Weldment
14	817490608	Screw Thdrol 3/8-16x1/2 Ty-tt
17	532149775	Hood LT/PL Husqvarna
20	532145210	Plate Mtg Battery Fuel tank 95
23	532124028	Bushing
24 25	874780616	Bolt Fin Hex 3/8-16unc X 1 Gr. 5
	819131312 873800600	Washer 13/32 X 13/16 X 12 Ga Nut Lock Hex W/Ins 3/8-16 Unc
26 28	532149776	Grille LT/PL Husqvarna
29	532149777	Lens LT/PL Husqvarna
30	532143050	Fender Pnt
31	532136619	Bracket Pnt Fender
33	532147203	Footrest Pnt Lh
34	532147202	Footrest Pnt Rh
35	872110606	Bolt Rdhd Sht Sqnk 3/8-16 X3/4
37	817490508	Screw Thdrol 6/16-18 x 1/2 TYT
38	532139886	Bracket, Asm. Pivot, L.H., Mower Rear
39	532139887	Bracket, Asm. Pivot, R.H., Mower Rear
48	532138096	Rivet Push Plate D Plastick Blk
49	817490412	Screw Hexwsh. Thdrol 1/4-20 x 3/4
50	532142779	Brace
51	873800400	Nut Lock Hex W/Ins 1/4-20
52	819091416	Washer 9/32 x 7/8 x 16 Ga.
53	532150067	Bracket Pnt. Pick off LT/PL Husq.
57	874780412	Bolt Hex 1/4-20 x 3/4
58	532140806	Air Duct P/L
	873510400	Nut Keps Hex 1/4-20
	819091016	Washer 9/32 x 5/8 x 16 Ga.
134		Rod Support Hood LT/PL Husq.
	532005479	Plug Button
	532134014	Plug Dome Blk

NOTE: All component dimensions given in U.S. inches. 1 inch = 25.4 mm

## TRACTOR - MODEL NO. LT130 (954830071A)

#### DRIVE



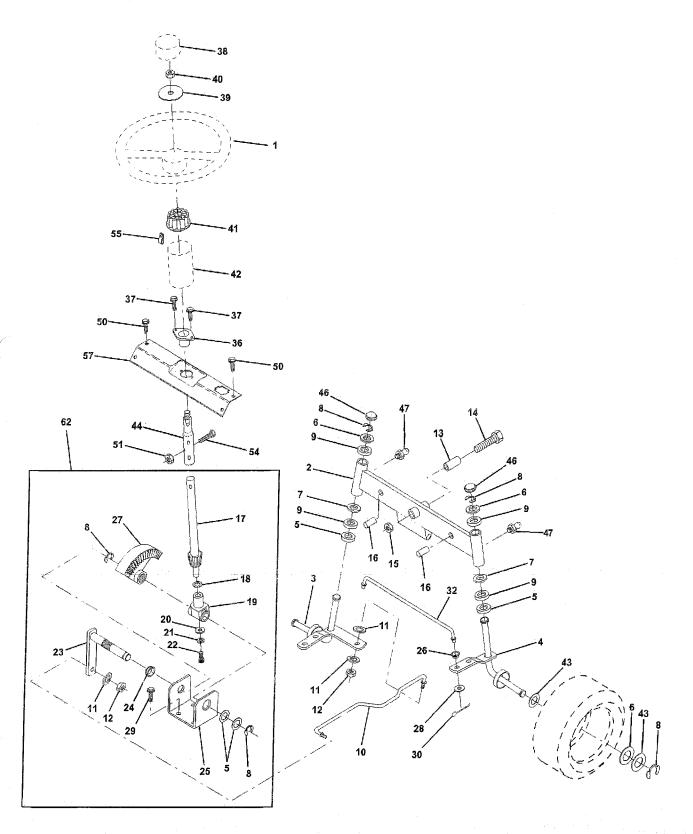
#### TRACTOR - MODEL NO. LT130 (954830071A)

#### **DRIVE**

	Y PART . NO.	DESCRIPTION		PART NO.	DESCRIPTION
	532142603 532146682 532123666 812000028	Transaxle 6sp Dana 4360-79 Spring Return Brake T/a Zinc Pulley Transaxle 18"tires Ring Retainer # 5100-62 Bolt Hex FLGHD 5/16-18 Gr.5 Screw Thdrol 5/16-18 X 3/4 TYT Rod Shifter Pin Cotter 1/8 X 1 Cad Washer Plate Shf 388 Sq Hole Washer 15/32 X 3/4 X 16 Ga Bolt 1/4-28 Unf Gr 8 W/Patch Washer Lock Hvy Helical 1/4 Bolt Hex 5/16-18Gr. 5 Bolt Fin Hex 3/8-16 Unc Knob Duckhead1/2-13 Plstc Thds Blk Rod Brake Blk Zinc 26 840 Nut Hex Jam 3/8-16 Unc Spring Rod Brake 2 00 Zinc Washer 13/32 X 13/16 X 16 Ga Pin Cotter 1/8 X 3/4 Cad Rod Brake Parking Black Bracket Mtg Transaxle Keeper Belt LH LT 14 Ga Bolt Hex Hd 5/16-18unc X 3/4 Shaft Asm Pedal Foot 1 930 Bearing Nylon Blk 629 Id Washer 21/32 X 1 X 16 Ga Pin Roll 3/16 X 1" Pulley Idler Flat Bolt Fin Hex 3/8-16unc X 2-3/4 Spacer Split 395 X 59 Bzp Keeper Belt Retainer Washer 13/32 X 13/16 X 12 Ga	NO. 478 499 501 523 556 57 589 612 634 656 6772 775 801 823 845 868 87 88 89		Pulley Idler V Groove Plastic Bellcrank Asm Clutch Retainer Belt Style Spring Bolt Hex Hd 3/8-16unc X 1-1/2 Nut Crownlock 3/8-16 Unc Nut Crownlock 5/16-18 Unc Link Clutch 7 66 Spring Return Clutch 6 75 Bolt Fin Hx 3/8-16 X 1/4 V-Belt Ground Drive 95 25 42" Keeper Belt RH LT Pnt/zinc 16g Keeper Belt Span Ctr Screw Thdrol 3/8-16x3/4 Ty-tt Cover Pedal Blk Round Engine Pulley LT/YT Bolt Hex Washer Lock Hvy Hlcl Spr 7/16 Keeper Belt Engine LH LT Guide Belt Mower Drive RH Washer 13/32 X 1-1/4 X 12 Ga Spacer Split Washer 25/32 X 1 1/4 X 16 Ga E-ring #5133-75 Key Square 2 0 X 1845/ 1865 Washer 25/32 X 1-5/8 X 16 Ga Arm Shift Transaxle Shaft Asm Cross 20"t 42"deck Spring Torsion T/a Washer 17/32 X 3/4 X 16 Ga Rod Shift Adj Tie Nut Nylock 1/4 - 28 Bushing Rod Strg 629/632 Id Washer 21/32 X 1-1/4 X 16 Ga Ring Klip #5304-62 Console Shift 6sp LT Nut Self-thd Wsh-hd 1/4 Zinc
44 45 46	532105706 532110812 812000039	Bearing Nyl 503 X 628 X 1 25 Washer Hardened Ring Klip #t5304-50	NOTE	: All compone 1 inch = 25.4	ent dimensions given in U.S. inches 4 mm

## TRACTOR - MODEL NO. LT130 (954830071A)

#### STEERING ASSEMBLY



## TRACTOR - MODEL NO. LT130 (954830071A)

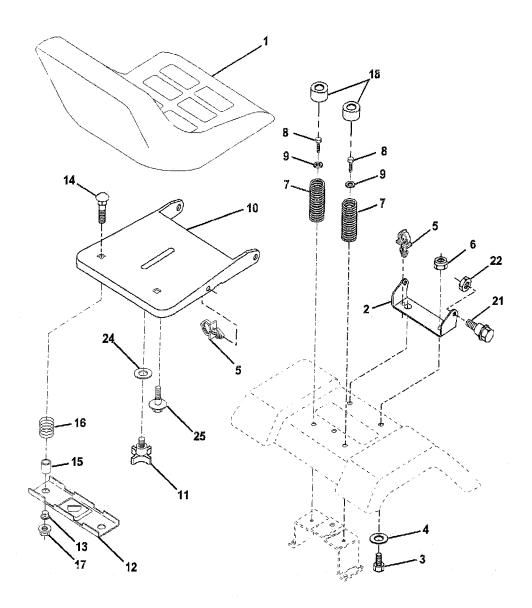
#### STEERING ASSEMBLY

1 532124415 2 532142033 3 532135227 4 532135228 5 Spindle Asm LH 5 532124931 8 Bearing Race Thrust Harden 6 532121748 Washer 25/32 X 1-5/8 X 16 Ga Washer 27/32 X 1-1/4 X 16 Ga Rig Klip #t5304-75 9 532124937 Page Bearing Col Strg Blk 10 532130468 Link Drag Sol Ball Jt 20 064 Washer Lock Hvy Hicl Spr 3/8 Nut Fin Hex 3/8-24 Unf S32110438 Spacer Bearing Axle Front Bolt Hex 5/8-11 Unc X 3-1/2 Nut Lock Flange 5/8-11 Unc X 3-1/2 Nut Lock Hay Helical 1/4 Screw Hex Socket 1/4-20 X 5/8 Sa2124036 Bracket Steering Bushing Link Drag Blk LR Gear Sector Washer 13/32 X 7/8 X 16 Ga Screw Thdrol 3/8-16x3/4 Ty-tt Pin Cotter 1/8 X 3/4 Cad Screw Thdrol 3/8-16x3/4 Ty-tt Pin Cotter 1/8 X 3/4 Cad Screw Thdrol 3/8-16x3/4 Ty-tt Pin Cotter 1/8 X 3/4 Cad Rod Tie Wire Form 19 75 Mech Bushing Strg Screw Siftp #10-16 X 1/2 Ty-b Insert Cap Strg Wh Au Washer 13/32 X 2-3/8 X 8 Ga Nut Lock Center 3/8-24unf Adaptor Wheel Strg 640/ 635id Boot Steering Shaft Washer 25/32 X 1 1/4 X 16 Ga Shaft Extention Steering Sa2124836 Sa2124701 Nut Lock Center 3/8-24unf Adaptor Wheel Strg 640/ 635id Boot Steering Shaft Washer 25/32 X 1 1/4 X 16 Ga Shaft Extention Steering Sa2124836 Sa2124836 Sa2124836 Sa2124836 Sa2124836 Sa2124836 Sa2124836 Sa2124836 Sa2148680 Shaft Extention Steering Sa2148680 Shaft Extention Steering Sa2148686 Sa2124868 Si32149686 Kit, Steering Assembly		(EY 10.	PART NO.	DESCRIPTION
55 532140285 Clip Tinnerman 57 532140172 Support Shaft Steering	1 23 4 5 6 7 8 9 10 1 2 13 14 5 6 7 8 9 10 1 2 13 14 5 6 7 8 9 10 1 2 13 14 5 6 7 8 9 10 1 2 2 12 2 2 2 2 2 2 2 2 3 3 3 6 7 8 9 4 1 2 3 4 5 6 7 8 9 10 10 10 10 10 10 10 10 10 10 10 10 10	530 531 532 533 533 533 533 533 653 653 653 653 653	NO. 2124415 2142033 2135227 2135228 2124931 2121748 9272016 2000029 2124937 2130468 0040600 2110438 4011056 3901000 2132624 2140176 2057079 2124035 212684 1040400 070410 127501 109816 1244036 126847 131416 490612 020412 130465 102803 431008 124416 133808 1244701 104820 1104820 121749 146690 121732 124836 190412 1904500	Wheel Steering Auto Grey Axle Asm Fr LT W/gzks 38/42 Spindle Asm LH Spindle Asm RH Bearing Race Thrust Harden Washer 25/32 X 1-5/8 X 16 Ga Washer 27/32 X 1-1/4 X 16 Ga Ring Klip #t5304-75 Bearing Col Strg Blk Link Drag Sol Ball Jt 20 064 Washer Lock Hvy Hicl Spr 3/8 Nut Fin Hex 3/8-24 Unf Spacer Bearing Axle Front Bolt Hex 5/8-11 Unc X 3-1/2 Nut Lock Flange 5/8-11 Unc Pin Axle 5/8 X 1 55/1 54 Lg Shaft Asm Strg Private Label Washer Thrust 515x 750x 033 Support Shaft Washer Shim 1/4 X 5/8 X 062 Washer Lock Hvy Helical 1/4 Screw Hex Socket 1/4-20 X 5/8 Shaft Asm Pittman Nyiiner Snap In Bracket Steering Bushing Link Drag Blk LR Gear Sector Washer 13/32 X 7/8 X 16 Ga Screw Thdrol 3/8-16x3/4 Ty-tt Pin Cotter 1/8 X 3/4 Cad Rod Tle Wire Form 19 75 Mech Bushing Strg Screw Siftp #10-16 X 1/2 Ty-b Insert Cap Strg Wh Au Washer 13/32 X 2-3/8 X 8 Ga Nut Lock Center 3/8-24unf Adaptor Wheel Strg 640/ 635id Boot Steering Shaft Washer 25/32 X 1 1/4 X 16 Ga Shaft Extention Steering Cap Spindle Fr Top Blk Fitting Grease Screw Hex Wsh Thdrol 1/4-20 x 3/4 Nut Lock Hex w/Ins 5/16-18
	54 55 57	8747 5321 5321	'80520 40285 40172	Bolt Fin Hex 5/16-18 Unc x 1-1/4 Clip Tinnerman Support Shaft Steering

**NOTE:** All component dimensions given in U.S. inches. 1 inch = 25.4 mm.

# TRACTOR - MODEL NO. LT130 (954830071A)

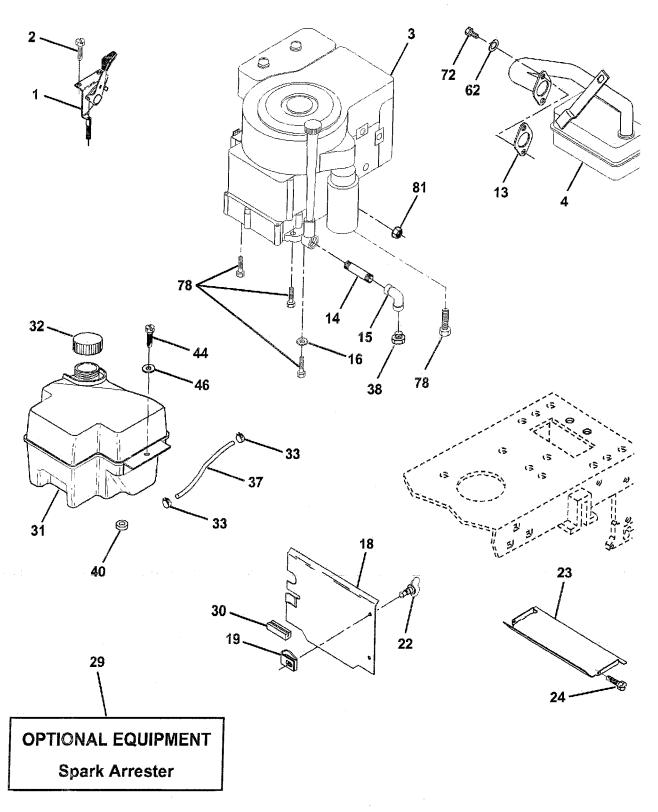
#### **SEAT ASSEMBLY**



	PART NO.	DESCRIPTION	KEY PART NO. NO.	DESCRIPTION
6 7 8 9 10	532140838 532140551 874760616 819131610 532145006 873800600 532124181 817490616 819131614 532140552 532120068 532121246	Seat V250 Bracket Pivot Seat 8 720 Bolt Fin Hex 3/8-16unc X 1 Washer 13/32 X 1 X 10 Ga Clip Push-In Nut Hex w/Ins. 3/8-16 Unc Spring Seat Cprsn 2 250 Blk Zi Screw Thdrol 3/8-16 X 1 Ty-tt Washer 13/32 X 1 X 14 Ga. Pan Seat Knob seat 1/2-13 Unc Bracket Mounting Switch	13 532121248 14 872050411 15 532134300 16 532121250 17 532123976 18 532124238 21 532139888 22 873800500 24 819171912 25 532127018  NOTE: All compor	Bushing Snap Blk Nyl 50 Id Bolt Rdhd Sht Nk 1/4-20x1-3/8 Spacer Split 28x 96 Yel Zinc Spring Cprsn 1 27 Blk Pnt Nut Lock 1/4 Lge Flg Gr 5 Zinc Cap Spring Seat Bolt Shoulder 5/16-18 Unc Blkz Nut Hex Lock W/Ins 5/16-18 Washer 17/32 X 1-3/16 X 12 Ga. Bolt Shoulder 5/16-18 X 62 nent dimensions given in U.S. inches.

#### TRACTOR - MODEL NO. LT130 (954830071A)

#### ENGINE



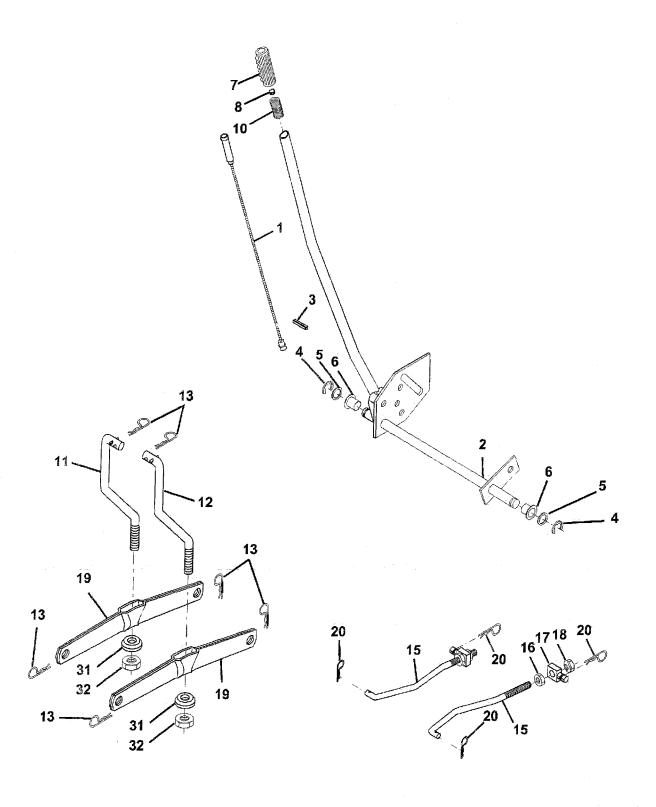
## TRACTOR - MODEL NO. LT130 (954830071A)

#### **ENGINE**

KEY NO.		DESCRIPTION
1 2 3	532140310 817720410	Control Th/ch 23 5 LH Flag Screw Hex Thd Cut 1/4-20x5/8 T Engine B&S 12.5 ICQ Model No. 28M707
4 13 14	532137348 532272293 813280324	Muffler LT B&S 12/12.5/13HP Gasket Eng 1 313 ld Tin Plated Nipple Pipe 3/8 Npt X 3"
15 16 18 19	813200300 811050600 532136718 532105839	Elbow Std 90 Degree 3/8-18 Npt Washer Lock Ext Tooth 3/8 Shield Heat Lt Receptacle 1/4 turn
20 21 22 23	532105838 819091016 532123650 532128953	Retainer 1/4 turn Washer 9/32 x 5/8 x 16 Ga. Stud 1/4 turn Shield Heat Browning LT/YT
24 29 30 31	817021008 532137180 532127057 532140280	Screw Tap Hex #10-24unc X 1/2 Kit Spark Arrestor (Flat Scrn) Pinch Weld Hood Black Tank Fuel Front 2 00
32 33 37 38	532140527 532123487 532137040	Cap Asm Fuel W/sym Vented Clamp Hose Black Line Fuel 20" Plug Oil Drain (Order From Engine
40 44	532124028 817490412	Manufacturer)  Bushing Snap Nyl Blk Fuel Line Screw Hexwsh Thdrol 1/4-20x3/4  Washer 9/32 X 7/8 X 16 Ga
	819091416 810040500 871070512 817490620 532128861	Washer 1/32 X 7/6 X 16 Ga Washer Lock Hvy Hicl Spr 5/16 Screw Hexhd Cap 5/16-18x 3/4 Screw Thdrol 3/8-16x1-1/4 TYTT Nut Flange 1/4-20 Starter Nut
U I	JJZ 12000 I	Nut Fiange 1/4-20 Statter Nut

#### TRACTOR - MODEL NO. LT130 (954830071A)

#### **MOWER LIFT**



TRACTOR - MODEL NO. LT130 (954830071A)

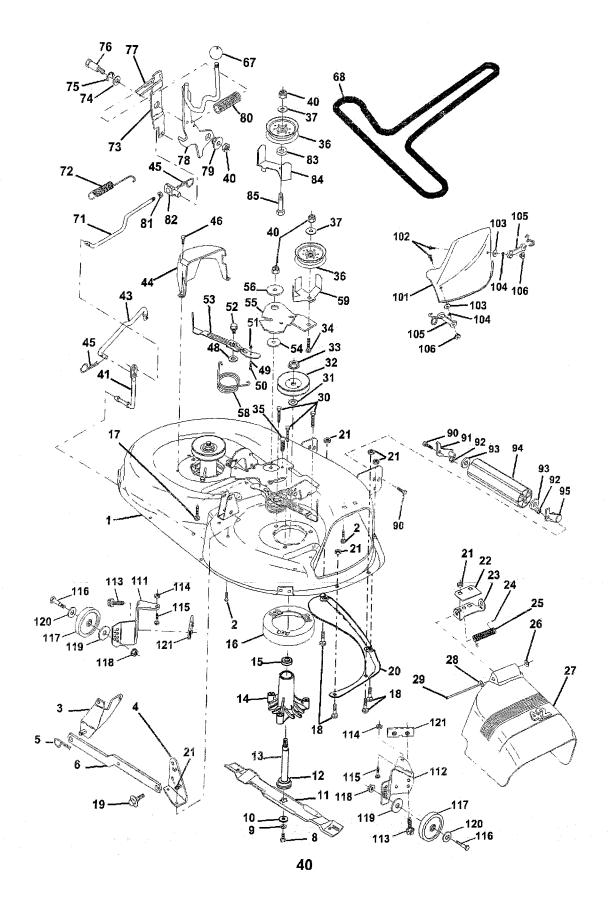
**MOWER LIFT** 

KEY	PART	
NO.	NO.	DESCRIPTION
1	532136973	Wire Asm Inner W/plunger 17 32
2	532150588	Shaft Asm Lift
2 3 4 5	532138284	Pin Groove
4	812000002	E Ring #5133-62
5		Washer PLTD 21/32 X 1 X 21ga
6	532120183	Bearing Nylon Blk 629 ld
	532109413	Grip Handle Bicycle Matte Blk
8	532124526	Button Plunger Black
	532122512	Spring Cprsn 3 750 Oiled
	532139865	Link Lift LH
	532139866	Link Lift RH
	532124670	Retainer Spring
	532127218	Link Front
	873350800	Nut Jam Hex 1/2-13 Unc
	532130171	Trunnion Bik Zinc
18		Nut Lock W/wsh 1/2-13unc
19		Arm Suspension Rear
20		Spring, Retainer
	532140302	Bearing Pvt. Lift Spherical
32	873540600	Nut Crownlock 3/8-24

NOTE: All component dimensions given in U.S. inches 1 inch = 25.4 mm

#### TRACTOR - MODEL NO. LT130 (954830071A)

#### **MOWER DECK**



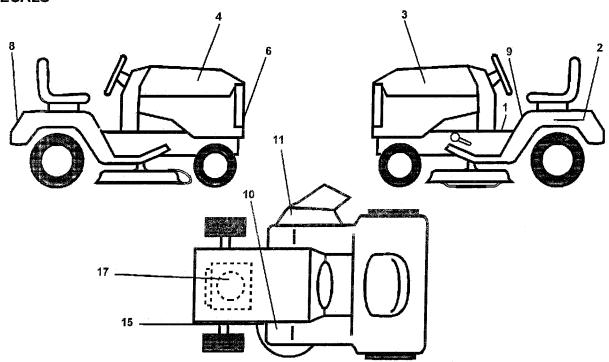
#### TRACTOR - MODEL NO. LT130 (954830071A)

#### **MOWER DECK**

KEY PA	ART D. DESCRIF	PTION	KE NO		PART NO.	DESCRIPTION
1 5321	44393 Deck Asn	n MWR 42"weldment	59		532141043	Guard TUV Idler
	40506 Bolt Rdho	d Sqnk 5/16-18unc X3/4	67		32106933	Knob Rd 1/2-13 Plstc Thds Blk
	38017 Bracket A	ism Fr Sway Bar 38/42	68		32144200	V-Belt Mower 42"
		sm Deck 42"sway Bar	71		32142427	Rod Clutch Primary 38/42
	24670 Retainer		72 73		32131870 32127847	Spring Return
		pension Rear 24 X 1.25 Gr 8	73 74		32121748	Arm Clutch Secondary Washer 25/32 X 1-5/8 X 16 Ga
		ock Hvy 3/8	75		12000029	Ring Klip #t5304-75
10 53214		lard Blade Mower Vented	76		32128903	Bolf Shoulder 3/8-16 Unc 1 44
11 53213	34149 Blade Mo	wer Mulching 42"	77		32127845	Keeper Spring 4 000
12 53212		all #6024 (Mandrel)	78		32140179	Arm Asm Clutch Primary
13 53213		W/lower Bearing	79		32127498	Bushing 747 Od X 794 Lg Brass
14 53212 15 53211		Mandrel Vented	80 81		32128759 73350600	Spring Clutch Mower 2 750 Zinc Nut Hex Jam 3/8-16
16 53214		all Mandrel lower Vented	82		32142028	Trunnion Adj 94
17 87211		Sqnk 3/8-16 X 1-1/4	83		32120958	Washer Sintered
18 87214		Sank 5/16-18 X 5/8	84	5	32144394	Keeper Belt Idler Fixed
19 53213			85		72140618	Bolt Carriage 3/8-16 x 2-1/4 Gr.5
20 53213			90		74760616	Bolt Fin Hex 3/8-16 UNC x 1
21 87368 22 53213		nlock 5/16-18 UNC Iracket 42"deck	91 92		32132274 73800600	Bracket Asm Noseroller LH Nut Lock Hex W/Ins 3/8-16 Unc
23 53213		eflector Mower 42"	93		19171416	Washer 17/32 x 7/8 x 16 Ga.
24 53210		e 80x 112 Blk Mower	94		32132264	Roller Nose 38 & 42
25 53212		sion Deflector 2 52	95		32132273	Bracket Asm Noseroller RH
26 53211					32136420	Cover Mulching 42" Black
27 53213		lector Mower 42" Blk			71161010	Screw
28 81911 29 53213	1016 Washer 11	/32 X 5/8 X 16 Ga			19061216 10071000	Washer #10 Washer Lock #10
30 53213		42"6 75 Wlg rol Hex Head Zinc Mwr			32130758	Latch Asm Bagger
31 532129		pacer Mower Vented	106	53	32125004	Nut Weld
32 532129	9861 Pulley Man	idrel 42"	111	53	32140353	Bracket Wheel Gauge LH 42" Deck
33 532137	7266 Nut 9/16 To	oplock Fing Oil Dip			2132262	Bracket Gauge Wheel RH 42" Deck
34 872110 35 532133		3/8-16uncx1-3/4 Gr5			7490512 3510500	Screw Thdrol 5/16-18 X 3/4 Nut Keps 5/16-18 UNC
35 532133 36 532133	1494 Pulley Idler	ristmas Tree · Flat 3 060	115	87	2110504	Bolt Carriage 5/16-UNC x 1/2
37 819131		/32 X 13/16 X 16	116	53	2124842	Bolt Shoulder "A" 2.41 "B" 1.66
40 873680		ock 3/8-16 UNC	117	53	2105455	Wheel Guage Blk 4.93
41 532133					3930600	Nut Centerlock 3/8-16 UNC
43 532140		Secondary W/nibs			9121414	Washer 3/8 x 7/8 x 14 Ga.
44 532140 45 532124		drel LH Black			9171512 2143723	Washer 17/32 x 15/16 x 12 Ga. Bracket Extruded Guage Wheel
46 532137		ainer 1" Zinc/cad Thd Cut 1/4-20x5/8 T			2130794	Mandrel Asm Service (Includes Key
48 532133		rdened Smaller				Nos. 8-10, 12-15, 31 and 33)
49 532133	940 Roller Asm	Cam Follower 42"dec		532	2145411	Deck Serv 42"mch S Bar Mult-Lang
50 532131	340 Bolt Shidr 1	0-24 Zinc Gr 5 42"				(Standard Deck - Order noseroller,
51 532069						mulch cover and gauge wheel
52 532139 53 532131		er 5/16-18 Unc Blkz				components separately Key Nos. 90-95, 101-106 and 111-120)
53 532131 54 532133						90-90, 101-100 and 111-120)
55 532140		2"mower LT/YT	NAT	<b>=</b> .	All addance	cont dimagniane given in LLC inches
56 532122	052 Spacer Reta	ainer Pm Mower	NOT	⊑.	1 inch = 25	ent dimensions given in U.S. inches
58 532140	086 Spring Tors	ion Brakes			i mon – 20	. 1 174111

# TRACTOR - MODEL NO. LT130 (954830071A)

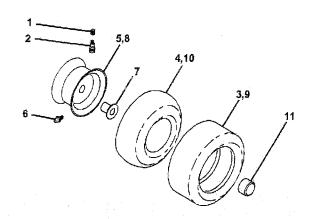
#### **DECALS**



KEY NO.	PART NO.	DESCRIPTION
1	532140820	Decal Instruction Dash Eng/fr
2	532145005	Decal Bat Dan/Poi P/L Sym
3	532150724	Decal Hood LH
4	532150723	Decal Hood RH
6	532150616	Decal Grille Husqvarna
8	532150617	Decal Fender Logo
9	532133795	Decal Caution Fender Eng/fr
10	532101892	Decal Clutch/brake Eng/fr
11	532137259	Decal Warning Multi-Language
15	532136832	Decal V-Belt Schematic
17	532273212	Decal HP Engine

KEY NO.	PART NO.	DESCRIPTION
40 mm	532145247 532145246 532138311 532150710 532150711	Fastener Pop In Footrest (8per) Pad FTREST RBR SQ Generic 95 Decal Handle Lft Height Adjust Manual Owner's (English) Manual Owner's (French)
	able accessori LBD48 LSB42 LC05 CH12 MP42 C42	es not included with tractor: 42" Snow Blade 40" Snow Thrower 33lb. Wheel Wts. (Pair) Tire Chains (18 x 8.5 x 8) Mulcher Plate Kit 42" Grass Catcher

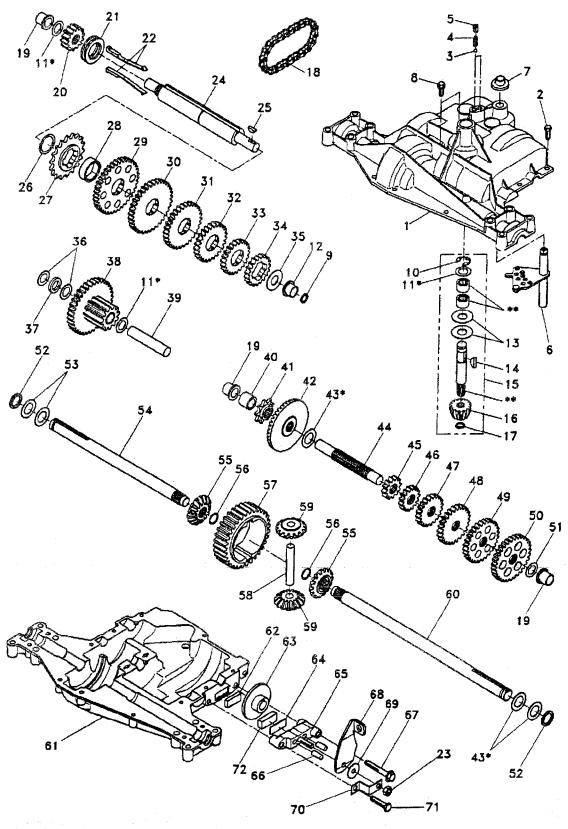
#### **WHEELS & TIRES**



KEY NO.	PART NO.	DESCRIPTION
1 2 3 4 5 6 7 8 9 0	532059192 532065139 532106222 532059904 532138336 532124957 532124959 532138337 532124635	Cap Valve Tire Stem Valve Tire F Ts 15 X 6 0 - 6 Service Tube Front (Service Item Only) Rim Asm 6"front Silver Service Fitting Grease (Front Wheel Only) Bearing Flange (Front Wheel Only) Rim Asm 8"rear Silver Service Tire R Ts 18x8 5-8 C Service
10 11 	532124926 532104757 532144334	Tube Rear (Service Item Only) Cap Axle Blk 1 50 X 1 00 Sealant, Tire ( 10 oz. Tube)

**NOTE:** All component dimensions given in U.S. inches 1 inch = 25.4 mm

# TRACTOR - MODEL NO. LT130 (954830071A) DANA TRANSAXLE - MODEL NUMBER 4360-79



# TRACTOR - MODEL NO. LT130 (954830071A) **DANA TRANSAXLE - MODEL NUMBER 4360-79**

	Y PART D. NO.	DESCRIPTION		PART NO.	DESCRIPTION
1	532142671	Housing, Upper	41	532105928	Sprocket, 9 Teeth (Reverse)
2		Screw, Self-Tapping, Large	42	532110084	Gear, Bevel, 42 Teeth
	500404400	1/4-20 x .734	43	532134394	* Assembly, Kit, Shim .750 Shaft
3			44	532120473	Shaft, Drive
4 5			45 46	532142678 532142679	Gear, Spur, 12 Teeth (1-)
6	532138235		47	532120407	Gear, Spur, 15 Teeth (2∞) Gear, Spur, 20 Teeth (3∘)
7	532134399		48	532106589	Gear, Spur, 25 Teeth (4-)
8		Screw, Self-Tapping, with Sealer	49	532120408	Gear, Spur, 28 Teeth (5 <sub>°</sub> )
9	532138241	Square Ring	50	532105937	Gear, Spur, 31 Teeth (6 <sub>h</sub> )
10	532142672	Ring, Retaining	51	532002226	Washer, Plain .632 x 1.00 x .060
11	532134793	* Assembly, Kit, Shim .625 Shaft	52	532134401	Washer, Neoprene
12	532142673	Bearing, Flange	53	532002264	Washer, Plain .758 x 1.25 x .031
13	532120415	Washer, Plain .632 x 1.38 x .046	54 55		Axie, L.H.
14 15	532142674 532138234	Key, Woodruff, #9	55 56	532110081 532105941	Gear, Miter, 15 Teeth Ring, Retaining
16	532110078	Assembly, Kit, Input Shaft Pinion, Bevel, 14 Teeth		532110071	Gear, Spur, 32 Teeth
17	532105909	Ring, Retaining		532120952	Shaft, Cross
18	532105910	Chain, 24 Pitches		532110082	Gear, Miter, 15 Teeth
19	532105911	Bearing, Flange		532123908	Axle, R.H.
20	532142675	Gear, Spur, 14 Teeth	61	532142680	Housing, Lower
21	532138246	Collar, Clutch		532120961	Puck, Friction
22	532138236	Assembly, Kit, Clutch Keys		532007294	Disc, Brake
23 24	873810500	Locknut 5/16-24		532108989	Spacer
2 <del>4</del> 25	532142676 532002244	Shaft, Intermediate		532120953 532120954	Jaw, Brake Pin, Dowel
26	532105916	Key, Woodruff, #61 Ring, Retaining		532134799	Screw, Self-Tapping, Large
27	532120470	Sprocket, 18 Teeth (Reverse)	0,	00E 104755	5/16-18 x 2.25
28	532110070	Spacer	68	532138244	Lever, Actuating
29	532142677	Gear, Spur, 37 Teeth (1₅)	69	532108996	Washer, Plain .321 x 1.00 x .055
30	532142681	Gear, Spur, 35 Teeth (2-)		532120956	Bracket, Anti-Rotation
31	532120405	Gear, Spur, 30 Teeth (3-)	71	532106596	Screw, Self-Tapping, Large
32	532108980	Gear, Spur, 25 Teeth (4-)	· 70	ránia ánti	5/16-18 x 1.44
33	532120406	Gear, Spur, 22 Teeth (5")		532120951	Puck, Friction
34 35	532134796 532105925	Gear, Spur, 19 Teeth (6 <sup>n</sup> ) Washer, Plain .640 x 1.37 x .061	73	532120416	Grease
36	532002232	Washer, Plain .632 x 1.00 x .026	* }	lse in combin	ations to maintain proper clearances
37	532108978	Spacer .630 x 1.00 x .169	•	ode iii deiiibiii	ationa to maintain propor clourarious
38	532110079	Assembly, Gear, Combination of	** (	Order Key No.	15
		12 Teeth and 35 Teeth		-	
39	532124639	Shaft, Idler	NOTE		ent dimensions given in U.S. inches
40	532120472	Spacer .635 x .875 x .755		1 inch = $25$ .	4 mm