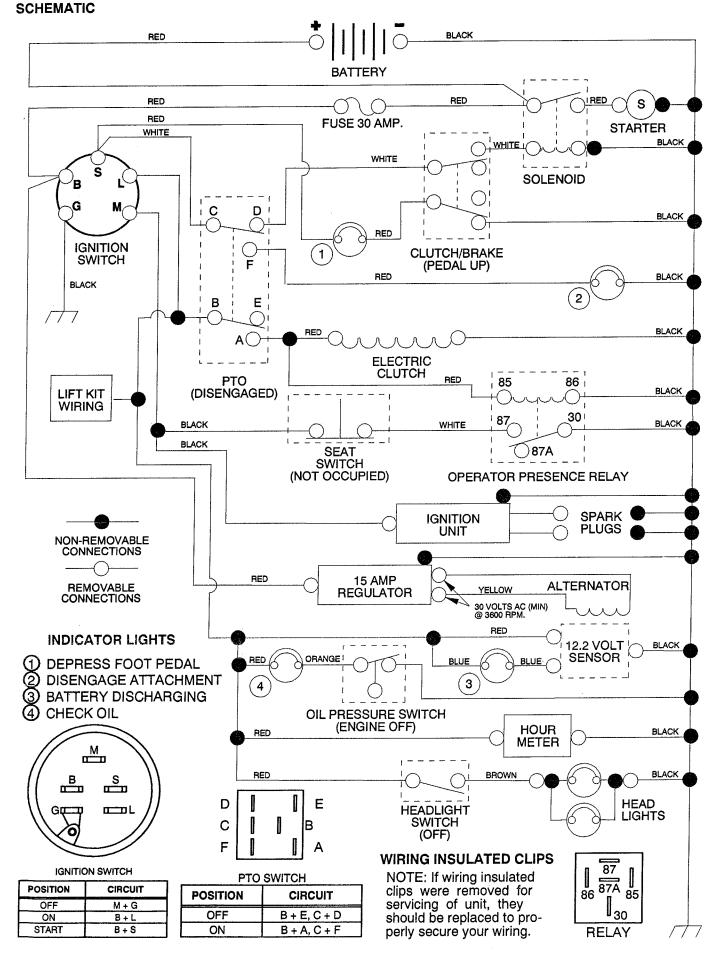
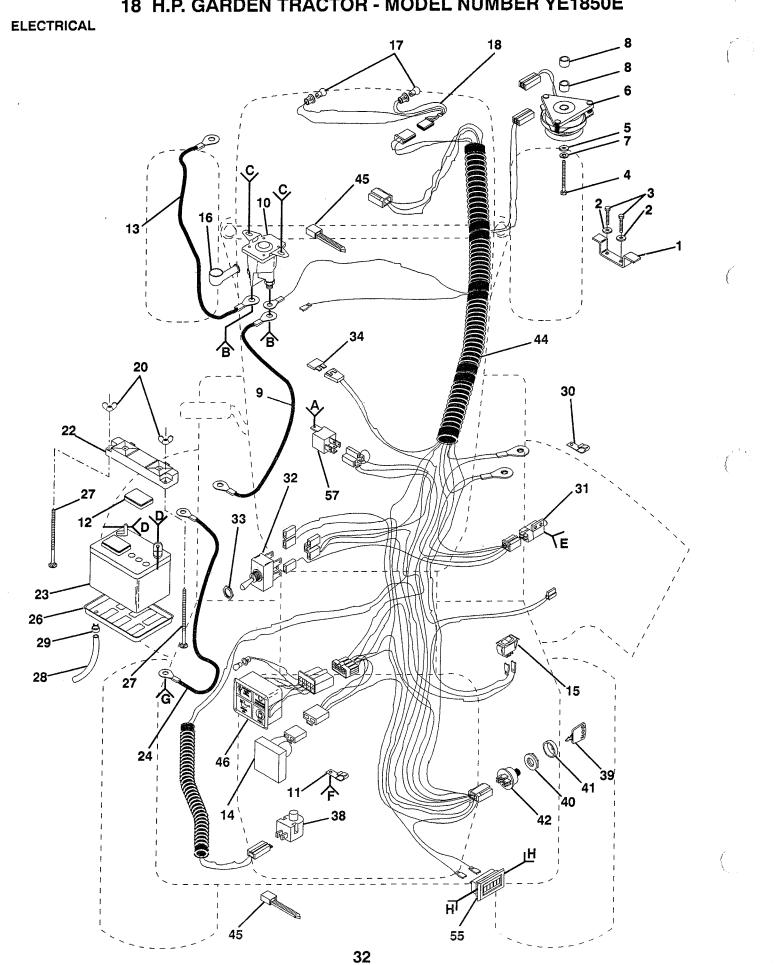
18 HP 50" RIDING GARDEN TRACTOR - MODEL NUMBER YE1850E

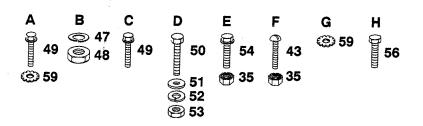


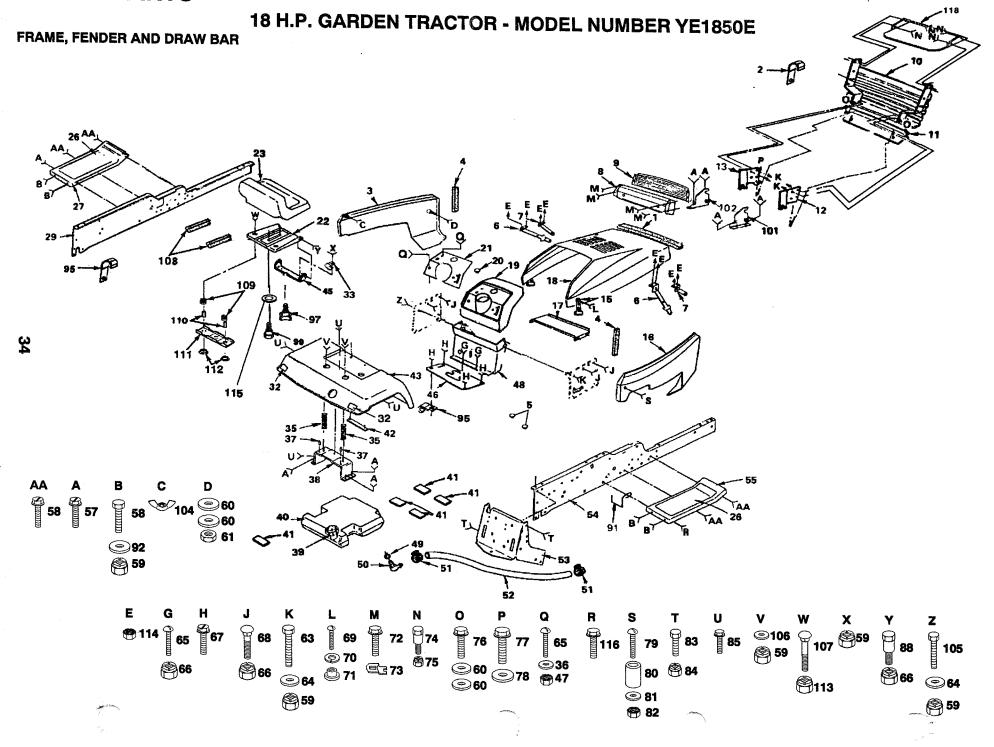


18 H.P. GARDEN TRACTOR - MODEL NUMBER YE1850E

ELECTRICAL

KI N	EY PART D. NO.	DESCRIPTION	KE NO		DESCRIPTION
-	1 110882X	Stop, Clutch	38	121305X	Switch, Seat
2	2 10040600	Washer, Lock, 3/8	39	122147X	Key
3	3 74780612	Bolt Hex 3/8-16 x 3/4	40	124211X	Nut, Ignition
4	71130724	Bolt Hex 7/16-20 x 1 - 1/2 GR8	41	123620X	Cover, Switch Key
5	126197X	Washer	42	4406R	Switch, Ignition
E	109550X	Clutch, Electric	43	74641008	Screw, Slot Pan HD #10-32x1/2
- 7	10040700	Washer, Lock 7/16	44	132643	Harness, Ignition
8	3 106367X	Spacer, Clutch	45	7192J	Cable Tie
9	4206J	Cable, Battery	46	109555X	Light Package
10	109081X	Solenoid	47	10090400	Lock Washer 1/4
11	4171R	Clip, Insulated	48	73350400	Nut, Hex Jam 1/4-20
12	121264X	Battery Caps	49	17190408	Screw, Hex Washer Hd. Cutting
13	129458	Cable, Starter			1/4-20 x 1/2
14	127385X	Sensor, Low Voltage	50	74760412	* Bolt, Hex Hd. 1/4 - 20 x 3/4
15	110712X	Switch, Light	51	19091016	Washer 9/32 x 5/8 x 16 Ga.
16	719J	Cover, Terminal	52	10040400	* Washer, Lock 1/4
17		Bulb, Light	53	73220400	* Nut, Hex 1/4-20
18		Harness, Light Socket	54	71031008	Screw, Hex Washer Hd.
20		Nut Wing 1/4 - 20			#10-32 x 1 - 1/2
22	102476X	Guard, Terminal	55	110940X	Meter, Hour
23	121537X	Battery	56	17011008	Screw, #10-24 x 1/2
24	4207J	Cable Ground	57	109748X	Assembly, Relay
26	7603J	Tray, Battery	59	11050600	Washer, Lock, Ext. Tooth 3/8
27	72240460	Bolt, Carriage 1/4- 20 x 7- 1/2			, , , = , = 2, 2
28	100541K	Tube, Plastic	*	STANDARD	HARDWARE PURCASE LOCALLY
29	109596X	Clamp, Hose			nent dimensions given in U.S. inches
30	100207K	Clip		1 inch = 2	5.4 mm.
31	109553X	Switch, Interlock			
32	126018X	Switch, P.T.O.			
33	4022J	Nut, Hex			
34	108824X	Fuse, 30 Amp			
35	73951000	Nut, Keps #10- 32			

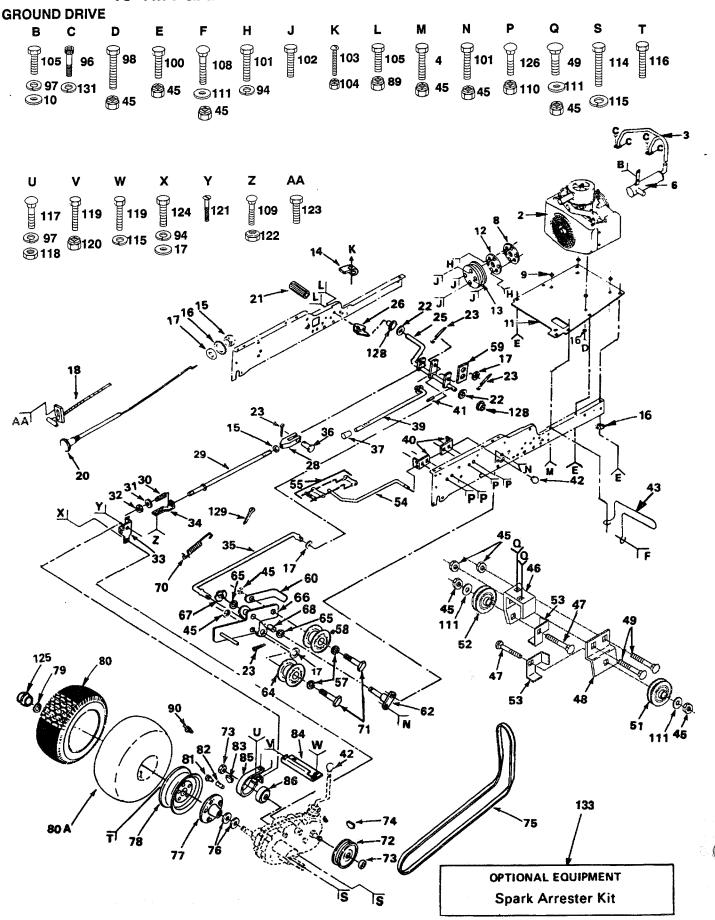




18 H.P. GARDEN TRACTOR - MODEL NUMBER YE1850E

FRAME, FENDER AND DRAW BAR

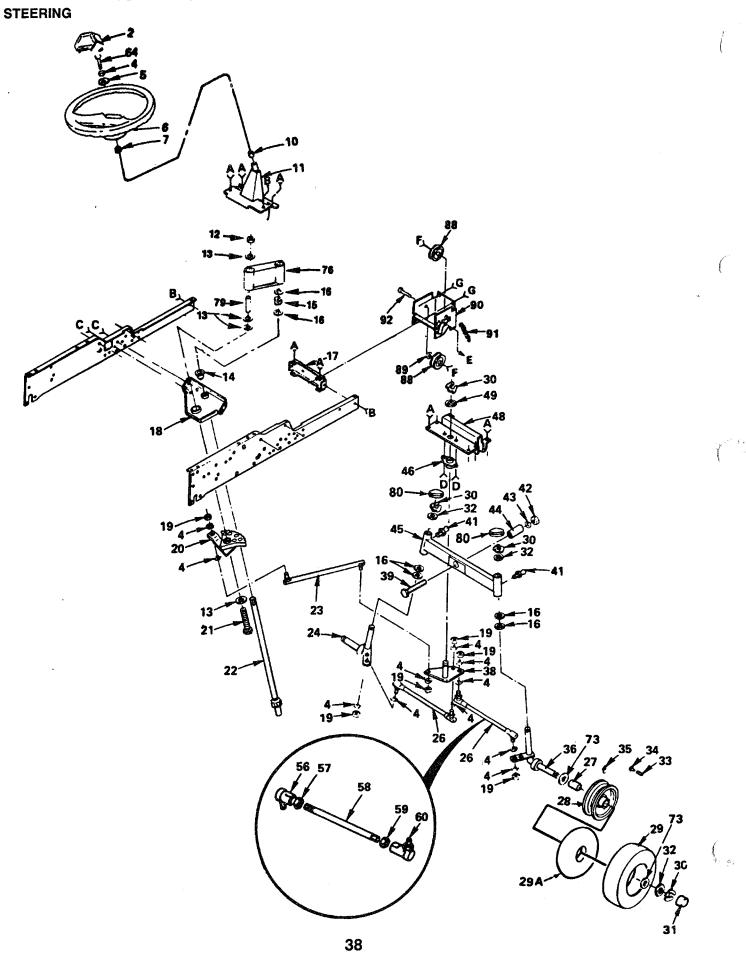
	KEY NO.	PART NO.	DESCRIPTION	KEY NO.	PART NO.	DESCRIPTION	KEY		DESCRIPTION
	1 2	109458X 128146	Strip, Foam Clip, Insulated	48 49	104608X 3645J	Dash Assembly	NO. 82	NO. 73731000	Nut, Keps #10-24
	3	121888X394	Panel, Side, L.H.		8710J	Bushing Storm Tords Fund	83	74760716	Bolt, Hex 7/16-14 x 1
	4	106088X	Strip, Foam		123487X	Stem, Tank Fuel		73680700	Nut, Crownlock 7/16-14
	5	124238X	Cap, Spring		7834R	Clamp, Hose Fuel Line	85	17490608	Screw, Hex Washer Thread
	6	106784X	Strap Ass., Hinge,		7982J	Drawbar	00	1055001	Rolling 3/8 x 16 x 1/2
	,	40404034	Rear	54	110892X	Rail, Frame, RH		105529X	Bolt, Shoulder
	7	104618X	Strap Ass., Hinge,	55	105464X423	Footrest, RH.		105500X 19131312	Retainer, Belt, Lower
	8	124392X417	Front	57	17490612	Screw, Hex Washer Thread	32	19131312	Washer
	9	106395X	Bezel Assembly Lens			Rolling 3/8-16 x 3/4			13/32 x 13/16 x 17 Ga.
	10	122100X	Grill Assembly	58	74760612	Bolt, Hex 3/8-16 x 3/4	95	4171R	Clip, Insulated
	11	105419X423	Strap, Grill	59 60	73680600	Lock, Crownlock 3/8-16	97	120068X	Knob
	12	110854X	Support, Grill, R.H.	61	19091216 73220400	Washer 9/32 x 3/4 x 16 Ga		127018X	Bolt, Shoulder 5/16-18
		110855X	Support, Grill, L.H.		74760616	Nut, Hex 1/4-20	101	110853X	Bracket Ass'y Pivot Frame
	15	109808X	Latch, Hood		19131316	Bolt, Hex 3/8-16 x 1 Washer 13/32 x 13/16 x	400	440000	H.H.
4.		121887X394	Panel, Side, RH.	-		16 Ga.	102	110852X	Bracket Ass'y Pivot Frame
35	17 18	7985J	Support, Battery	65	74180512	Screw, Mach. Cr Thd.	104	123198X	L.H.
	19	121886X394 124252X	Hood			5/16-18 x 3/4		74760620	Nut, Wing 1/4-20
		8022J	Dashboard Plug, Dash		73680500	Nut, Crownlock 5/16-18	106	19131614	Bolt, Hex, 3/8-16 x I-1/4 Washer, 13/32 x 1 x 14 Ga.
	21	123952X010	Dashplate	67	17720408	Screw, Hex Washer	107	72050411	Bolt, Carriage,
		124294X	Pan, Seat	68	72140506	ThdCutting 1/4-20 x 1/2			1/4-20 x 1-1/4
	23	127429X	Seat	69	74191008	Bolt, Carriage 5/16-18 x 3/4	108	121251X	Strip, Foam
	26	108256X	Pad, Footrest	00	7-131000	Screw, Cr. Pan. Mach. # 10-24 x 1/2	109	123740X	Spring, Compression
	27	105465X423	Footrest, L.H.	70	10071000	Washer, Lock No. 10		121249X	Spacer, Split
	29	110893X	Rail, Frame, L.H.	71	2029J	Nut, Weld	111	121246X 121248X	Bracket, Switch
	32 33	106202X	Reflector, Taillight	72	17211010	Screw, Hex Washer Hd Tap		123976X	Bushing, Snap
	35	2751R 124181X	Clip, Insulated			#10-16 x 5/8 Type AB		73510400	Nut, Flange Lock 1/4-20 Nut, Hex, 1/4-20
	36	19111116	Spring, Compression Washer,	73	104755X	"J" Fastener	115	19171912	Washer 17/32 x 1-3/16 x
	00	10111110	1/32 x 11/16 x 16Ga		123481X	Bolt, Shoulder 1/4-20			12 Ga.
	37	105531X	Nut, Push		73680400 17190412	Nut, Crownlock 1/4-20	116	17490616	Screw, Thd rol 3/8 - 16 x 1
	38	105509X	Bracket, Fender	70	17130412	Screw, Hex Washer Thd.	117	19091016	Washer 9/32 x 5/8 x 16 Ga.
	39	123549X	Cap, Fuel	77	17490512	Roll 1/4-20 x 3/4 Type T Screw, Hex Washer Hd.	118	127637	Shield, Heat, Front
	40	106020X	Tank, Fuel	- •		Thd. Roll 5/16-18 x 3/4			
	41	106082X	Pad, Spacer			Type T	*	STANDARD H	ARDWARE PURCASE
	42 43	105511X	Strap, Fender		19111212	Washer 11/32 x 3/4 x 12 Ga.			LOCALIV
		121642X423 126656X	Fender Procket Biret Seet	79	74981020	Screw, Mach Cr. Pan	NOTE	: All compone	ent dimensions given in U.S.
		106042X016	Bracket, Pivot, Seat Cover, Shift Gate	90	70001	# 10-24 x 1, 1/4		inches 1 inc	ch = 25.4 mm.
	47	73510500	Nut, Keps 5/16 - 18		7206J 19070818	Spacer, Split #10 x 3/4			
			1141, 11000 0/10 - 10	01	190/0018	Washer 7/32 x 1/2 x 18 Ga.			



18 H.P. GARDEN TRACTOR - MODEL NUMBER YE1850EX

GROUND DRIVE

KI N(EY PART D. NO.	DESCRIPTION	KEY PART NO. NO.	DESCRIPTION
2	2 129274	Engine , Model Kohler	70 121357X	Spring, Extension
3	3 110891X	Tube Assembly - Exhaust	71 74760628	Bolt, Hex 3/8-16 x 1-3/4
4	74780624	Bolt, Hex 3/8-16 x 1-1/2	72 120332X	Pulley, Transaxle
6	129635	Muffler, Exhaust	73 9204H	Locknut, 1/2-20
8	3 110947X	Chaff Guard	74 9858M1	Key, Woodruff 3/16 x 5/8
9	110869X	Spacer	75 110883X	V-Belt
10	19091212	Washer 9/32 x 3/4 x 12 Ga.	76 7563R	Washer, Thrust, Axle
11		Base, Engine	77 634A692	Bushing Assembly and Wheel Hub
12	2 104577X	Adapter	78 106277X361	Rim Assy. Rear
13		Pulley, Engine	79 12000034	Klip, Ring
14		Actuator, Switch, Interlock	80 105588X	Tire, Rear
15		Nut - Hex, 3/8-24	80A 7154J	Tube, Rear (optional, Service Item
16		Washer, Lock Ext. Tooth, 3/8		only)
17		Washer, 13/32 x 13/16 x 16 Ga.	81 59192	Cap, Valve
18		Control, Throttle	82 65139	Stem, Valve
20		Control, Choke	83 2228M	Key, Woodruff No. 9(3/16 x 3/4)
21		Cover, Pedal	84 120404X	Bracket, Support, Transaxle
22		Washer, 25/32 x 1-1/4 x 16 Ga.	85 101122M	Band, Brake
23		Pin, Cotter, 3/32 x 3/4	86 214J	Drum, Brake
25		Shaft, Foot Pedal	89 73680400	Nut, Crownlock 1/4-20
26		Bracket, Interlock	90 6856M	Fitting, Grease
28		Yoke	94 10040600	Lock Washer, 3/8
29		Rod, Brake	96 74570512	Screw, Hex Socket Hd.
30		Spring, Compression	;	5/16-16 x 3/4
31	19131614	Washer, 13/32 x 1 x 14 Ga.	97 10040400	Lock Washer, 1/4
32	73530600	Locknut 3/8- 24	98 74760620	Bolt, Hex 3/8-16 x 1-1/4 Gr. 5
33	677A637	Bracket, Brake	100 74760612	Bolt, Hex 3/8-16 x 3/4
34	7229J	Guide, Rod, Brake	101 74780616	Bolt, Hex Head 3/8-16 x 1 Gr. 5
35	101356L	Rod, Clutch	102 17190516	Screw, Hex 5/16-18 x 1
36 37	5102J	Pin, Clevis	103 74321016	Screw, Fin, Hex #10-24 x 1
39	71673	Cap, Plunger	104 73631000	Locknut #10-24
40	109767X	Rod, Parking Brake	105 74760412	Bolt, Hex Head 1/4-20 x 3/4
41	105598X 5142H	Bracket, Rod, Shift	108 72140610	Bolt, Carriage 3/8-16 x 1-1/4
42	121466X	Pin, Roll, 3/16 x 1-1/4 Knob	109 72110506	Bolt, Carriage 5/16-18 x 3/4
43	108885X	Muffler, Guard	110 73680500	Nut, Crownlock 5/16-18
45	73680600	Nut, Crownlock, 3/8 - 16	111 19131612 114 74760720	Washer, 13/32 x 1 x 12Ga.
46	121063X	Bracket, V-Pulley, Drive, Mule	115 10040700	Bolt, Hex 7/16-14 x 1-1/4
47	72110614	Bolt, Carriage, 3/8 - 16 x 1-3/4	116 1304H	Washer, Lock 7/16 Bolt, Hub
48	122825X	Bracket, Idler, Flat	117 72140405	Bolt, Carriage, 1/4-20 x 5/8
49	72140606	Bolt, Carriage, 3/8 - 16 x 3/4	118 73220400	Nut, Hex 1/4 - 20
51	102403X	Idler, Flat	119 74760716	Bolt, Hex 7/16 - 14 x 1
52	101344L	Pulley, Idler	120 73680700	Nut-Crown Lock 7/16 - 14
53	122824X	Keeper, Belt	121 74370612	Screw, Mach. Udrcut. Flat Head,
54	122253X	Rod, Shift, Hi - Lo	121 74070012	3/8- 16 x 3/4
55	122268X	Connecting Link, Spring Clip	122 1685H	Nut, Lock 5/16-18
57	19131413	Washer 13/32 x 7/8 x 13 Ga	123 17720410	Screw, Hex 1/4-20 x 1/2
58	104360X	Idler, Flat	124 74760614	Bolt, Hex 3/8-16 x 7/8
59	121358X	Retainer, Spring	125 104758X	Cap, Hub, Rear
60	121360X	Retainer, Belt	126 72140506	Bolt, Carriarge 5/16-18 x 3/4
62	101358K	Bracket Assembly, Clutch	128 110895X	Nyliner
64	121361X	Idler, Grooved	129 76020816	Pin, Cotter 1/4x 1
65	207J	Washer, Hardened	131 10170500	Washer,Lock 5/16
66	121356X	Bracket, Clutch W/Bearing (Incl.	133 120689X	Spark Arrester Kit
		Key No. 68)		ARDWARE PURCASE LOCALLY
67	12000039	Klip, Ring		nt dimensions given in U.S. inches
68	105706X	Bearinrg, Idler	1 inch = 25.4	l mm
			- HIGH - 20.	

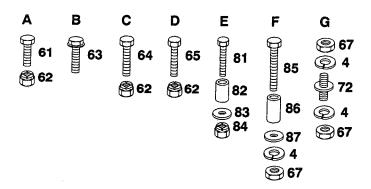


18 H.P. GARDEN TRACTOR - MODEL NUMBER YE1850E

STEERING

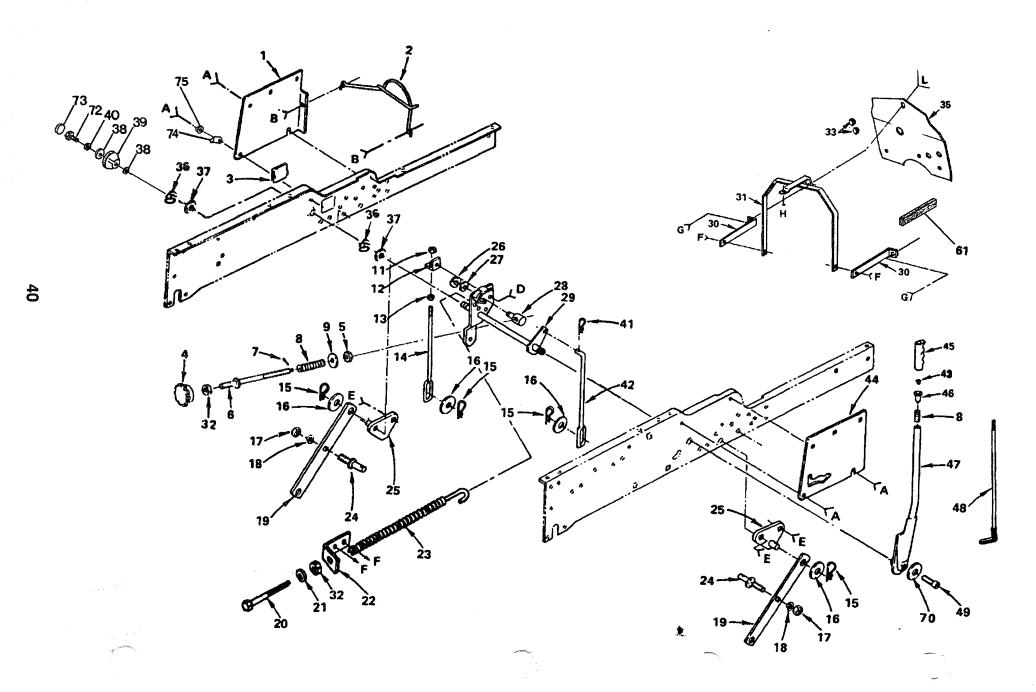
KE NO		DESCRIPTION	KE NO		DESCRIPTION
2	121584X	Insert, Steering Wheel	43	10041000	Washer, Lock 5/8
4	10040600	Washer, Lock 3/8	44	5298J	Tube, Pivot, Axle
5	19133808	Washer 13/32 x 2-3/8 x 8 Ga.	45	5297J	Axle Assembly, Front
6	121472X	Wheel, Steering	46	5292J	Bushing, Bellcrank
7	100711L	Adapter, Steering	48	5284J	Bracket, Axle
10	9038R	Bearing	49	19292016	Washer 29/32 x 1-1/4 x 16 Ga.
11	101274N	Support Assembly, Steering	56	121161X	Joint, Tie Rod, L.H thread
12	73680800	Nut, Crownlock 1/2-13	57	73700600	Nut Hex Jam 3/8-24 L.H.
13	19172610	Washer 17/32 x 1-5/8 x 10 Ga.	58	121162X	Rod, Tie
14	104239X	Bearing, Flanged	59	73360600	Nut Hex Jam 3/8-24
15	12000034	Klip Ring	60	121160X	Joint, Tie Rod, R H. Thread
16	6266H	Bearing, Thrust	61	74760612	Bolt Hex 3/8-16 x 3/4
17	5213J	Bracket, Frame Front	62	73680600	Nut, Crownlock 3/8-16
18	102439X	Bracket, Support, Steering	63	17490612	Screw, Hex Washer Thd. Rolling
19*		Nut, Hex 3/8-24			3/8-16 x 3/4
20	120424X	Sector Assembly	64	74780616	Bolt, Hex 3/8-16 x 1 Gr. 5
21	74780880	Bolt, Hex 1/2-13 x 5 Gr. 5	65	74760616	Bolt, Hex 3/8-16 x 1
22	104591X	Shaft, Steering	67	73220600	Nut, Hex 3/8-16
23	110497X	Link, Drag	72	106615X	Pin Mounting, Idler Bracket
24	121168X	Spindle, L.H.	73	121749X	Washer, 25/32 x 1-1/4 x 16 Ga.
26	121159X	Rod, Tie (Inc. Key #56-60)	76	121177X	Collar Weld Ass'y.
27	9040H	Bearing	79	120199X	Tube
28	106228X361	Rim Assembly, 8" Front	80	121232X	Dust Cap Cover
29	106230X	Tire	81	74930516	Bolt, Hex 5/16 - 18 x 1
	8134H	Tube (Optional, Service Item Only)	82	102933X	Spacer
30	12000029	Klip Ring	83	19111416	Washer 11/32 x 3/4 x 16 Ga.
31	104757X	Cap, Hub, Front	84	73680500	Nut, Crownlock 5/16 x 18
32	121748X	Washer 25/32 x 1-5/8 x 16 Ga.	85	74760636	Bolt 3/8-16 x 2-1/4
33	59192	Cap, Valve	86	100644K	Bushing, Handle Clutch
34	65139	Stem, Valve	87	19131413	Washer 13/32 x 3/4 x 13 Ga.
35	278H	Fitting, Grease	88	677A451	Pulley, Idler
36	121167X	Spindle, R.H.	89	19133808	Washer 13/32 x 2-3/8 x 8 Ga.
38	108137X	Bellcrank Assembly	90	120542X	Bracket, Idler
39	74781044	Bolt-Hex 5/8-11 x 2-3/4 Gr. 5	91	7190J	Spring
41	6855M	Fitting, Grease	92	74760632	Bolt 3/8-16 x 2
42	73221000	Nut, Hex 5/8-11			

NOTE: All component dimensions given in U.S. inches 1 inch = 25.4 mm.



18 H.P. GARDEN TRACTOR - MODEL NUMBER YE1850E

LIFT ASSEMBLY

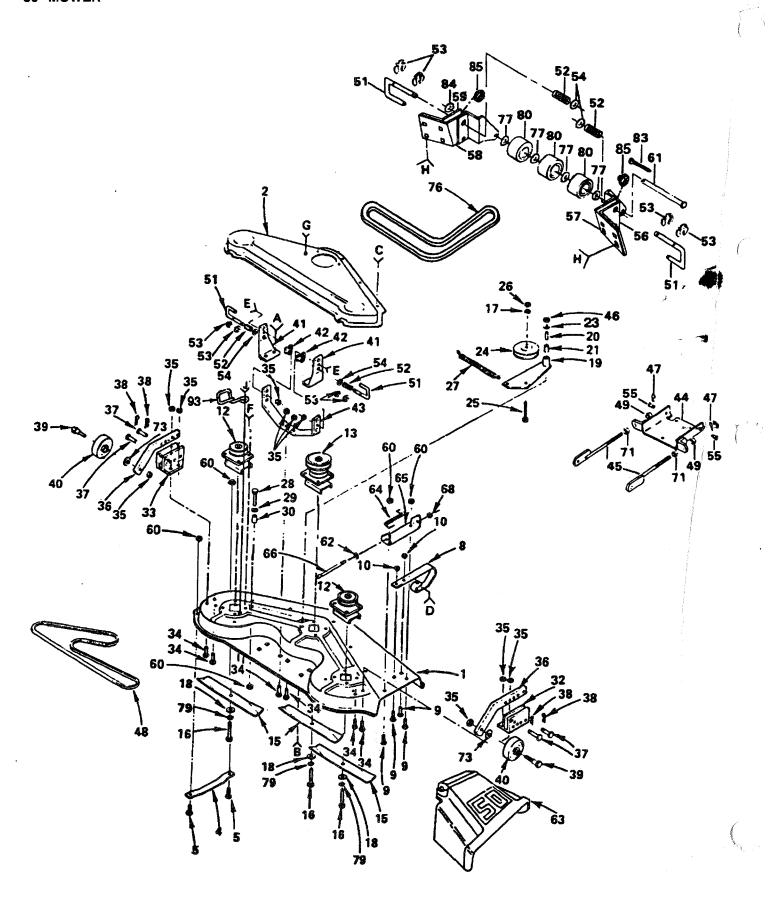


LIFT ASSEMBLY

	KEY NO.	PART NO.	DESCRIPT	TION					KEY NO.	PAR NO.	T	DESCRIPTION
41	3 4 5 6 7 8 9 10 11 21 31 4 5 6 7 8 9 10 11 21 31 4 5 6 7 8 9 10 11 22 32 32 32 32 32 32 33 35	121044X 126651X 121794X 100734K 110807X 110811X 76020308 2876H 19131016 73680600 73800600 7594J 73220600 7596J 9135R 19171616 73220800 10040800 105429X 5328J 19131316 5329J 674A247 105413X 105501X 12000037 19151216 110810X 124217X 110903X 124217X 110903X 128141 73350600 110436X 122085X 12000022	Panel, Sid Guard Ass Cover, Acc Knob, Infir Nut, Speci Rod, Adjus Pin, Cotter Spring Washer 13 Nut, Crown Locknut, H Bracket, Li Nut, Hex 3 Link, Lift, L Retainer, S Washer 17 Nut, Hex 1 Washer, Lo Arm, Susp Bolt, Adjus Washer 13 Bracket, Si Spring Ass Stud, Pivot Bracket, Si Klip Ring Washer 15 Trunnion, S Shaft, Lift Bracket, Si Support As Nut-Hex Ja Grommet Base-Shiel Klip, E	sembly, cess hite ial st, Lift r 3/32 x 5 nlock, 3/32 x 5 nlock, 3/4ex w/ \(\) ift, L.H. Spring r/32 x 1 l/2-13 ock 1/2 ension st, Sprir spring, f, sembly t Cente uspens 5/32 x 3 Stop Dehield. His sembly am 3/8-ld, Hear side s	Belt, Er 1/2 5/8 x 16 6/8-16 Vasher, x 16 Ga 1/4 x	Ga. 3/8-16 a. 6 Ga. Lift Ga.			40 41 42 43 44	4939M 10550 12452 12104 10941; 12236 12100 74780 73680 72140 73930 74760 74780 74780 74780 74780 74780 74780 74760 74760 74760 74760 74760 74760 74760 74760	410 4X 500 13X 6X 33X 4X 624 400 608 610 606 600 616 600 616 610 616 610 616 610 616 610 610	Washer 29/32 x 1-1/4 x 16 Ga. Washer 11/32 x 1-1/2 x 10 Ga. Scale, Height Indicator Washer, Lock Retainer, Spring Link, Lift. R.H. Button, Plunger Panel, Side, R.H. Grip, Handle Plunger, Lever, Lift Lever Assembly, - Lift Rod Assembly, - Lever Bolt, Hex 3/8-16 x 1-1/2 Nut, Crownlock 1/4-20 Screw, Hex Washer Thd. 3/8 -16 x 1/2 Bolt - Carriage, 5/16-18 x 1 Washer II/32 x 1 x IO Ga. Nut, Crownlock, 5/16-18 Bolt, Shoulder Nut, Hex Flange 1/4-20 Bolt, Carriage 3/8-16 x 3/4 Nut, Centerlock 3/8-16 Bolt, Hex 3/8-16 x 1 Bolt, Hex 3/8-16 x 1 Bolt, Hex 1/4-20 x 1/2 Strip, Foam Washer, Lock 1/4 Nut, Hex 1/4-20 Bolt, Hex 5/16-18 x 3/4 Washer, 11/32 x 3/4 x 16 Ga. Washer, Lock 3/8 Washer, 9/32 x 3/4 x 16 Ga. Bolt, Hex 5/16-18 x 1 Hole, Plug Pointer, Height Indicator Washer, Nylon
				A ⇒.	B	D	E	F	G	H	L	
					52 53 54	(1) 55 (1) 56	57	59 10	60 60 50	©71 © 62 © 63	(a) 68 (b) 69 (c) 54	

18 H.P. GARDEN TRACTOR - MODEL NUMBER YE1850E

50" MOWER

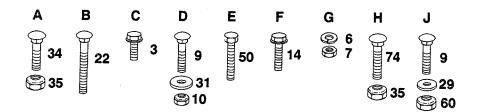


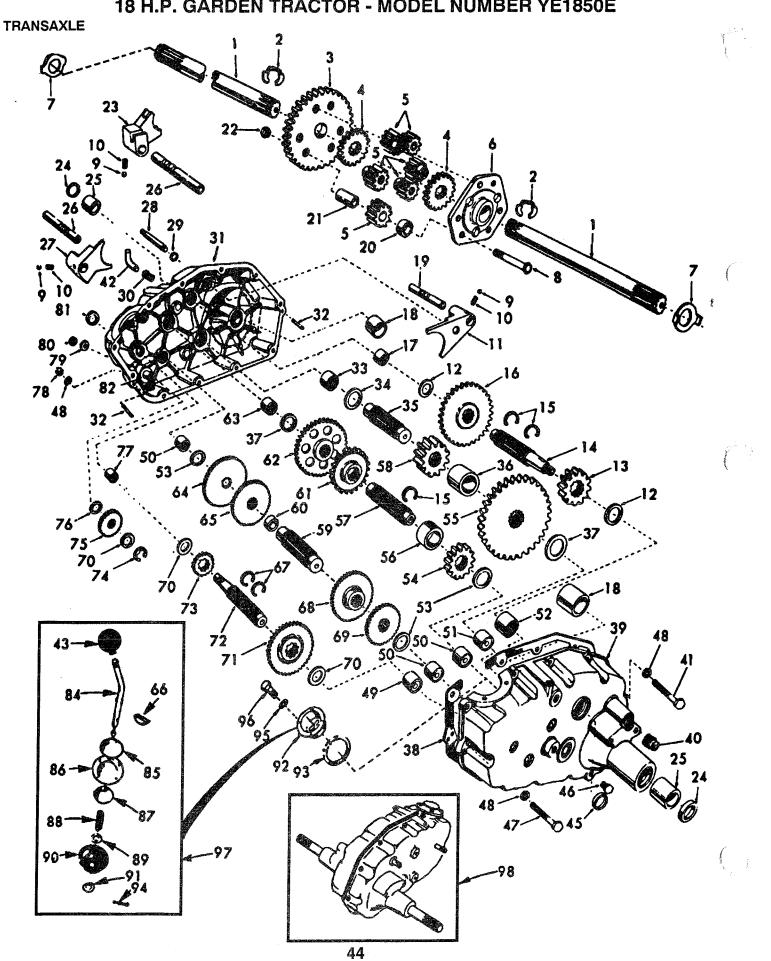
18 H.P. GARDEN TRACTOR - MODEL NUMBER YE1850E

50 " MOWER

KE NC	Y PART D. NO.	DESCRIPTION	KE NO		DESCRIPTION
1		Housing, Mower	40	105455X	Wheel, Gauge
2		Cover, Drive, Deck	41	105433X	Brkt., Suspension
3	17490508	Screw, Hex Washer Thd. Roll	42	110237X	Spacer
_		5/16-18 x 1/2	43	105434X	Brace, Suspension
4		Runner, L.H.	44	109778X	Plate Assy., Mower Suspension
5		Bolt, Carriage 5/16-18 x 5/8	45	109771X	Brkt., Suspension
6		Washer, Lock, 5/16	46	73350500	Nut, Hex 5/16-18
7		Nut, Hex 5/16-18	47		Retainer, Spring
8		Runner, R.H.	48	3703J	V-Belt
9		Bolt, Carr. 5/16-18 x 3/4	49	73680800	Nut, Crownlock 1/2-13
10 12		Locknut 5/16-18	50	74760622	Bolt, Hex 3/8-16 x 1-3/8
13	121658X	Mandrel, Secondary	51	105435X	Pin, Release
	121657X 17490612	Mandrel, Primary	52		Spring
14	1/490012	Screw-Hex Washer Thd. Roll 3/8- 16 x 3/4	53	12000039	Ring, Klip
15	121798X	Blade	54	19171612	Washer 17/32 x 1 x 12 Ga.
16	74610624		55	105440X	Pin, Clevis
17	10040600	Bolt, Hex, 3/8-24 x 1-1/2 Gr. 5 Washer, Lock, 3/8	56	105458X	Brkt., Outer, R.H.
18	19132012	Washer 13/32 x 1-1/4 x 12 Ga.	57	109773X	Brkt., Inner, R.H.
19	674A213	Arm Assembly, Idler	58 59	110997X	Brkt., Inner, L.H.
20	7834J	Liner, Bearing	60	120000X 73680500	Brkt., Outer, L.H.
21	7835J	Bearing	61	109776X	Nut, Crownlock 5/16-18 Pin, Pivot
22	72110522	Bolt, Carriage 5/16-18 x 2-3/4	62	19111016	Washer 11/32 x 5/8 x 16 Ga.
23	19111816	Washer 11/32 x 1-1/8 x 16 Ga.	63	110509X	Shield, Deflector
24	102403X	Pulley, Idler	64	106734X	Spring, Deflector
25	74760624	Bolt, Hex 3/8-16 x 1-1/2	65	109743X	Bracket, Deflector
26	73220600	Nut, Hex 3/8-16	66	106735X	Rod, Hinge
27	104361X	Spring	68	110452X	Push Nut
28	74780520	Bolt-Hex 5/16-18 x 1-1/4 Gr. 5	71	73220800	Nut, Hex 1/2-13
29	19111216	Washer 11/32 x 3/4 x 16 Ga.	73	19171512	Washer 17/32 x 15/16 x 12 Ga
30	843 8 J	Spacer Split	74	72240608	Bolt, Carr. 3/8- 16 ,. 1
31	19111116	Washer 11/32 x 11/16 x 16 Ga.	76	110884X	V-Belt
32	105448X	Bracket, Ga. Wheel, R.H.	77	19151610	Washer 15/32 x 1 x 10 Ga
33	105449X	Bracket, Ga. Wheel, L.H.	79	10030600	Washer, Lock 3/8
34	72240606	Bolt, Carriage 3/8-16 x 3/4	80	109729X	Roller, Nose
35	73680600	Nut, Crownlock 3/8-16	83	76020412	Spring Retainer
36	105453X	Bar, Gauge Wheel	84	19151616	Washer 15/32 x 1 x 16 Ga
37	5565J	Pin, Clevis	85	120135X	Spacer
38	4939M	Retainer, Spring		121352X	Keeper LH.
39	4898H	Bolt, Shoulder		127594X	Deck, Mower, Complete
					,,

NOTE: All component dimensions given in U.S. inches 1 inch = 25.4 mm.





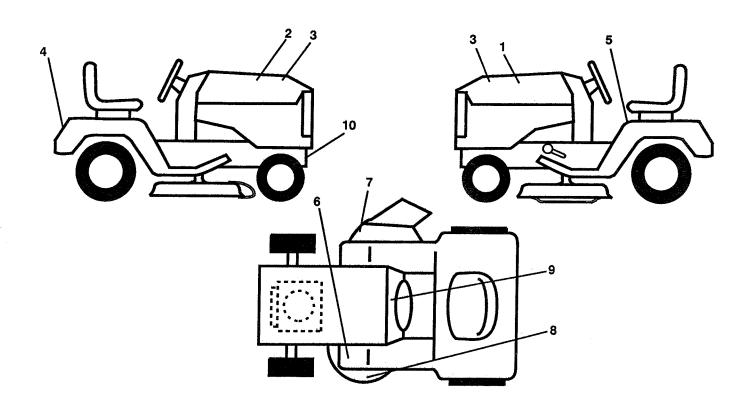
18 H.P. GARDEN TRACTOR - MODEL NUMBER YE1850E

TRANSAXLE

	Y PART . NO.	DESCRIPTION		PART NO.	DESCRIPTION
NO 12345678 901 345678 901 1151678901222245 7899031 2234567839 401	4197R 12000034 4199R 4216R 4215R 4217R 6256H 74020652 7392M 6272H 4985R 6266H 4212R 4196R 6276H 633A63 8118M 8740H1 122238X 4218R 6252H1 7810H 4986R 7393R 992R1 6216H 6262H 122254X 6269H 5855H 122162X 6277H 4225R 7396H 4198R 4200R 7395H 121878X 122163X	Axle Shaft Retaining Ring Final Drive Gear Differential Gear Differential Pinion Differential Carrier Axle Thrust Washer Bolt, Hex 3/8-24 x 3-1/4 (1" Thread Length) Steel Ball Spring Shift Fork Detent Shift Fork, High-Low Range Thrust Bearing Race 4th Reduction Pinion 3rd Reduction Gear Shaft Snap Ring, Crescent Type High-Low Range Gears Needle Bearing Sintered Iron Bearing Shift Fork Shaft, High-Low Range Differential Pinion Spacer Differential Pinion Bushing Gripco Centerlock Nut 3/8-24 Shift Fork, LH Oil Seal Sintered Iron Bearing Shift Fork Shaft Shift Fork, RH Shift Shaft, High-Low Range Oil Seal Pressure Relief Valve Gearcase, Reverse Idler Shaft and Bearings, RH (Includes Key No.'s 17,18, 25, 33, 50, 63, 76, 77 & 82) Dowel Pin Needle Bearing Thrust Bearing Race 4th Reduction Gear Shaft 4th Reduction Gear Spacer Thrust Bearing Race Gearcase and Bearings, LH (Includes Key Numbers 18, 25, 49, 50 (2), 51 and 52) Pipe Plug 1/2-14 N.P.T. Bolt, Hex 5/16-18 UNC x 1-5/8	NO. 512534556789666666666771 72374567788888999192939495		Needle Bearing Needle Bearing Thrust Bearing Race 3rd Reduction Pinion, Low 4th Reduction Gear 3rd Reduction Pinion Spacer 2nd Reduction Gear Shaft Final Drive Pinion 1st Reduction Gear Shaft 1st Reduction Gear Shaft 1st Reduction Shaft Spacer 3rd Reduction Pinion High 2nd Reduction Gear Needle Bearing Low Speed Gear and 2nd Reduction Pinion Cluster Reverse Gear Key, Hi-Pro 1/8 x 17/32 Snap Ring, Crescent Type Intermediate Speed Gear High Speed Gear Thrust Bearing Race Intermediate and High Speed Cluster Pinions Input Shaft Low Speed Pinion E-Ring Reverse Idler Gear Reverse Idler Gear Reverse Idler Thrust Washer Needle Bearing Nut, Hex 5/16-18 Sealing Washer Nut, Hex, Jam 7/16-20 Oil Seal Reverse Idler Shaft Gear Shift Lever, Bent Gear Shift Cap Gear Shift Ball Cover and Pin Shift Lever Guide Ball, Keyed Spring Washer 15/32 x 15/16 x 16 Gauge Shift Mechanism Seal Washer 9/16 x 15/16 x 12 Gauge Gear Shift Gate and Reinforcement Shift Ball Cover Gasket Cotter Pin 1/8 x 3/4 Washer, Lock 5/16
42 43 45 46	13170100 106932X 6271H 13060200 74780524	Elbow, Street, 90° Knob, Gearshift Lever Oil Seal Pipe Plug 1/4-18 N.P.T. Bolt, Hex 5/16-18 x 1-1/2 Grade 5	96 7 97 6	74760514 633A109 122420X	Washer, Lock 5/16 Bolt, Hex 5/16-18 UNC x 7/8 Gear Shift Lever Assembly Transaxle Assembly (Less Brake Drum and Shift Lever)
48 49	10140500 4895H 4222R	Washer, Lock, Extra Heavy 5/16 Needle Bearing Needle Bearing	NOTE	: All compon- 1 inch = 25.	ent dimensions given in U.S. inches .4 mm

18 H.P. GARDEN TRACTOR - MODEL NUMBER YE1850E

DECAL



KEY NO.	PART NO.	DESCRIPTION	KEY NO.	PART NO.	DESCRIPTION
1 2 3 4 5 6 7	123965X 123966X 124053X 123964X 120822X 101892X 121349X	Decal, Hood Stripe, L.H. Decal, Hood Stripe, R.H Decal, Side Panel Decal, Fender Decal, Caution Decal, Clutch/Brake Decal, Danger, Deflector	8 9 10 	109820X 108813X 123246X 132015 132016 101539X	Decal, Rotating Blades Decal, Instruction/Operating Decal, Belt, Adj., Pro Manual, Owner's (English) Manual, Owner's (French) Sheet, Instruction, Tractor, Slope 15° (English) Sheet, Instruction, Tractor, 15°, Slope (French)