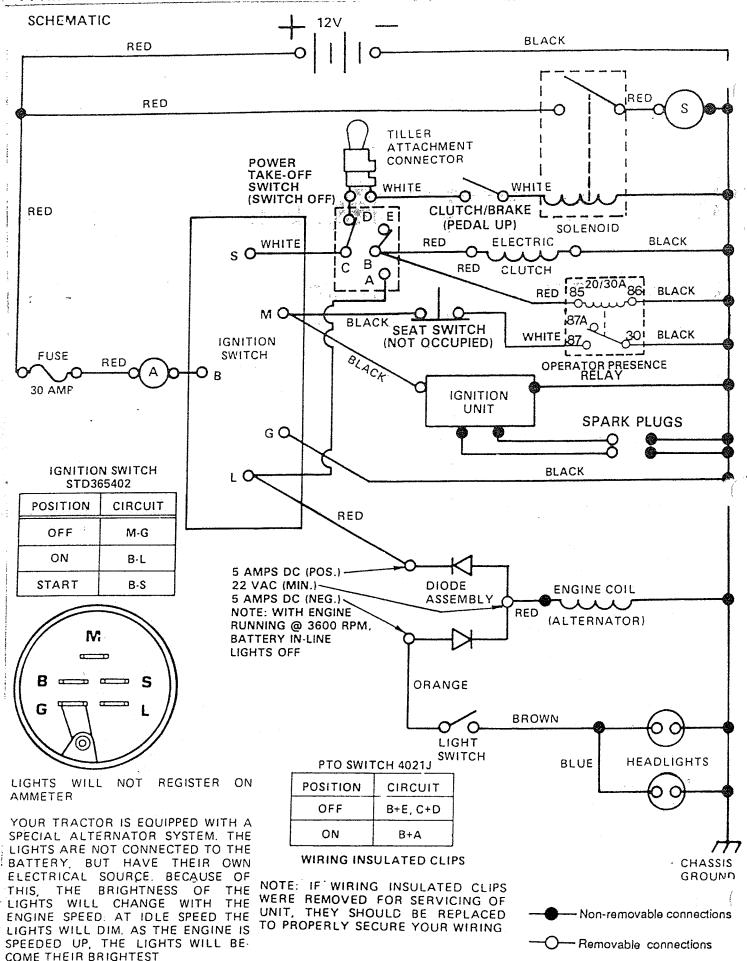
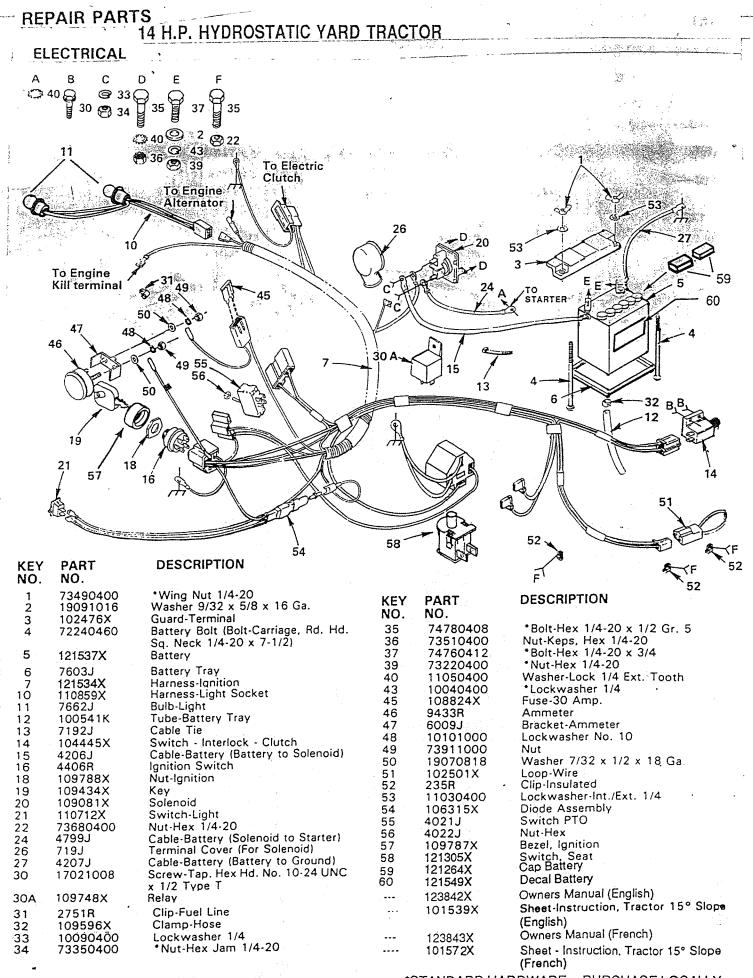
#### 14 H.P. HYDROSTATIC YARD TRACTOR

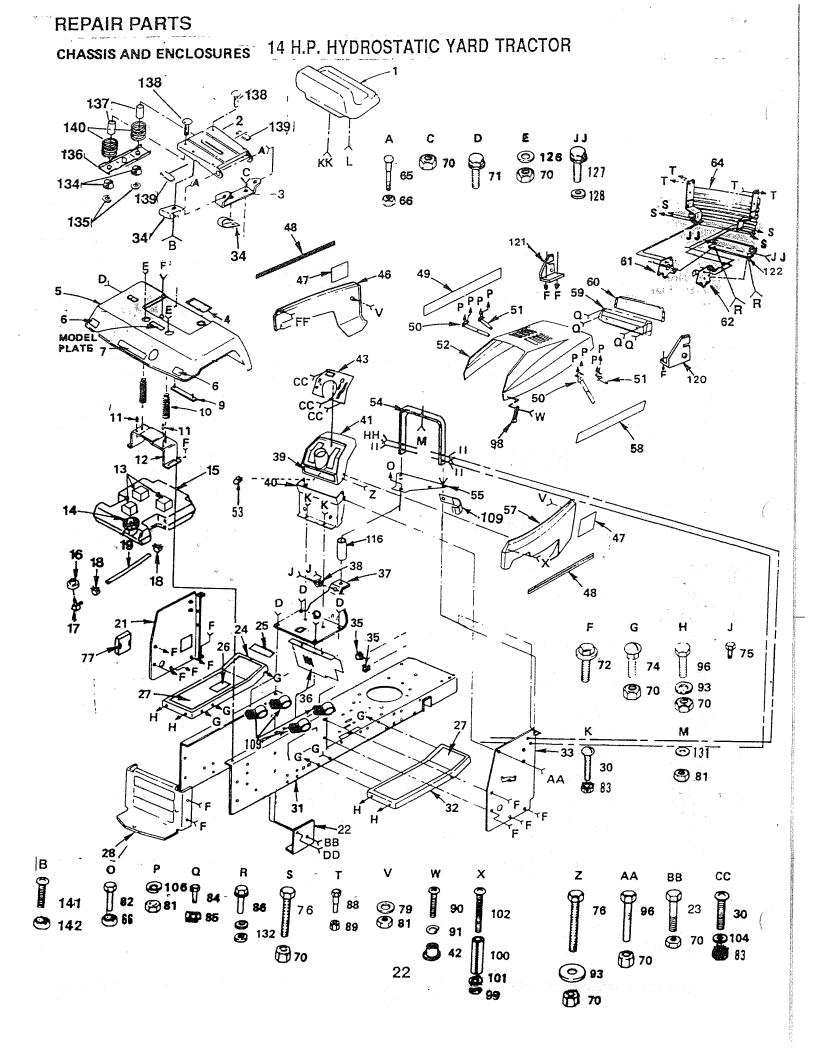




\*STANDARD HARDWARE--PURCHASE LOCALLY

21

\*STANDARD HARDWARE -- PURCHASE LOCALLY



DD

29

8 65

ΕE

9

73 🥑

(a) 73

108

FF

9

S 130

129

нн

76

**©**125 **F**70

11

96

70

L

123

• 124

CHASSIS AND ENCLOSURES

#### 14 H.P. HYDROSTATIC YARD TRACTOR

CHASSIS AND	ENCLOSURES		ang in a second se
KEY PART NO. NO.	DESCRIPTION	KEY PART NO. NO.	DESCRIPTION
1 121442X 2 121247X 3 105513X	Seat Pan-Seat Bracket-Pivot, Seat	65 105529X 66 73680500	Bolt - Shoulder 5/16 - 18 Nut- Lock 5/16 - 18
4 120822X 5 121642X 6 106202X 7 121586X	Decal-Caution Fender Reflector, Rear Decal-Fender	71 17490608	Nut - Crownlock 3/8 - 16 - Screw - Hex Washer Thread Rolling 3/8 - 16 x 1/2
9 105511X 10 121067X	Strap-Fender Spring-Compression R.H.	72 17490612	Screw - Hex Washer Thread Rolling 3/8
11 105531X 12 105508X 13 6431J	Nut-Push Bracket-Fender	74 72140606 75 17431008	Bolt - Carriage 3/8 - 16 x 3/4 Screw - Hex Self Tapping No. 10 - 16 x 1/2
14 121221X 15 106020X	Päd-Spacer Cap-Fuel Tank-Fuel	76 74760616 77 121794X	* Bolt - Hex 3/8 - 16 x 1 Cover - Access
16 3645J 17 8710J 18 6999R	Bushing Stem-Tank, Fuel Clamp-Hose	79, 19091216 81, 73220400 82, 74760532	Washer 9/32 x 3/4 x 16 Ga. * Bolt - Hex 1/4 - 20 * Bolt - Hex 5/16 - 18 x 2
19 5277J 21 105523X	Line-Fuel Panel-Dash, L.H.	83 73510500 84 17211010	Nut - Keps 5/16 - 18 Screw - Hex Head Washer Hd. Tap.
22 109219X 23 74760610 24 105465X	Deflector - Debris Bolt-Hex 3/16 - 16 x 5/8 Footrest - LH.	85 104755X 86 17490512	No. 10-16 x 5/8 "J" Fastener Screw - Hex Washer Thread Rolling 5/
24 105465X 25 101892X 26 108682X 27 109864X	Decal-Clutch/Brake Decal-Drive Belt Pad-Footrest	88 7605J 89 73680400	16 - 18 x 3/4 Bolt - Shoulder 1/4 - 20 Nut - Lock 1/4 - 20
28 121306X 29 74760510	DrawBar Bolt-Hex 5/16 - 18 x 5/8	90 74191008 91 10071000	Screw - Pan Hd. Machine No. 10-24 x 1/2
30 74180512 31 121278X 32 105464X	Screw-mach. Cr. Thd. 5/16 - 18 x 3/4 Chassis Footrest - R.H.	93 19131312	Washer - Lock No. 10 Washer 13/32 x 13/16 x 12 Ga. Bolt - Hex 3/8 - 16 x 3/4
33 110828X 34 4171R 35 110436X	Footrest - R.H. Panel-Dash, R.H. Clip - Insulated Grommet Shield-Debris Saddle	98 109808X 99 73731000 100 7206J	Latch - Hood Nut - Keps 10 - 24 Spacer - Split 10 x 3/4
36 109252X 37 108106X013	Shield-Debris Saddle	101 19070818 102 74981020	Washer 7/32 x 1/2 x 18 Ga. Screw - Mach. Cr. Pan 10-24 x 1-1/4
38 1554J 39 109820X 40 104805X	Shield-Debris Saddle Bushing - Steering Decal- Instruction, Operating Dash Assembly - Lower Dash Nut-Weld Plate - Dash Panel - Side, L.H. Decal - Side Panel 14 H P	106 10090400 109 2751R	Washer 11/32 x 11/16 x 16 Ga. Washer - Lock 1/4 Clip
41 121312X 42 2029J 43 121723X012	Dash Nut-Weld Plate - Dash	113 121144X 114 19171912 116 121236X	Bolt - Shoulder 5/16 - 18 Washer 15/32 x 1 x 16 Ga. Spacer
46 108372X388 47 123841X		120 110853X 121 110852X 122 105419X	Bracket Assembly, R.H. Bracket Assembly, L. H.
48 121589X 49 121587X 50 106784X	Decal - Strip, Hood Decal - Hood L. H. Strap Assembly - Hinge, Rear	123 1200068X 124 19171912	Strap - Grill Adjustment Knob Washer 17/32 x 1 - 3/16 x 12 Ga.
51 104618X 52 108370X388 53 5479J	Strap Assemblý - Hinge, Front Hood Plug - Button	125 11050600 126 19131614 127 17190412	Lockwasher 3/8 Ext. Tooth Washer 13/32 x 1 x 14 Ga. Screw Thrd. Roll 1/4 - 20 x 3/4
54 110829X 55 106965X	Support Assembly - Dash Plate - Support, Battery	128 19091216 129 11030400 130 73490400	Washer 9/32 x 3/4 x 16 Ga. Lockwasher Ext. Tooth
57 108371X388 58 121588X 59 104613X	Panel - Side, R.H. Decal - Hood, R. H. Bezel Assembly	131 11050400 132 19111212	Wingnut Washer 1/4 Est. Tooth Washer 11/32 x 3/4 x 12 Ga.
60 106395X 61 110855X 62 110854X	Lens Support - Grill, L.H. Support - Grill, R.H.	134 121248X 135 73900400 136 121246X	Bushing, Snap .80 Lock Nut, Flange 1/4 Bracket, Switch Mount
64 122100X	Grill Assembly	137 121249X 138 72170410 139 121251	Spacer, Split .28 x .88 Bolt, Carr. 1/4 x 1-1/4 Foam Strip
		140 121250 141 74641008	Spring, Compression Screw, Pan Hd. #10 - 32
		142 73951000	Nut, Keps #10

NOTE: ALL COMPONENT DIMENSIONS GIVEN IN U.S. INCHES - 1 INCH = 25.4 MM

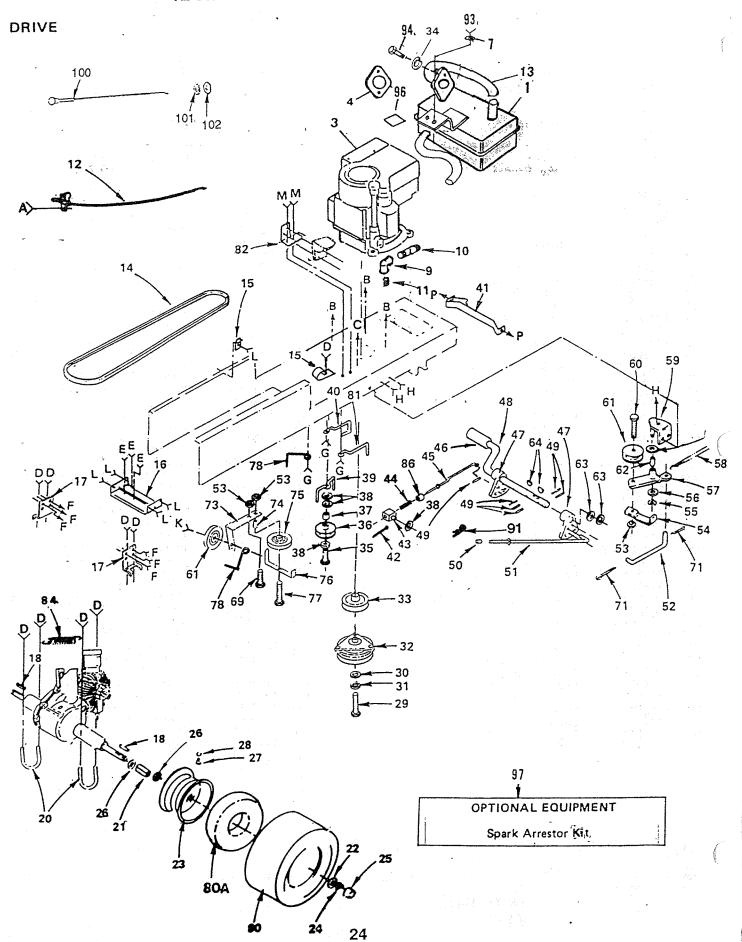
\*STANDARD HARDWARE -- PURCHASE LOCALLY

23

KΚ

1113

**12 H.P. HYDROSTATIC LAWN TRACTOR** 

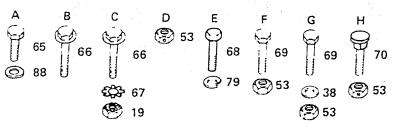


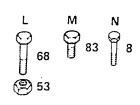
DRIVE

#### 14 H.P. HYDROSTATIC YARD TRACTOR

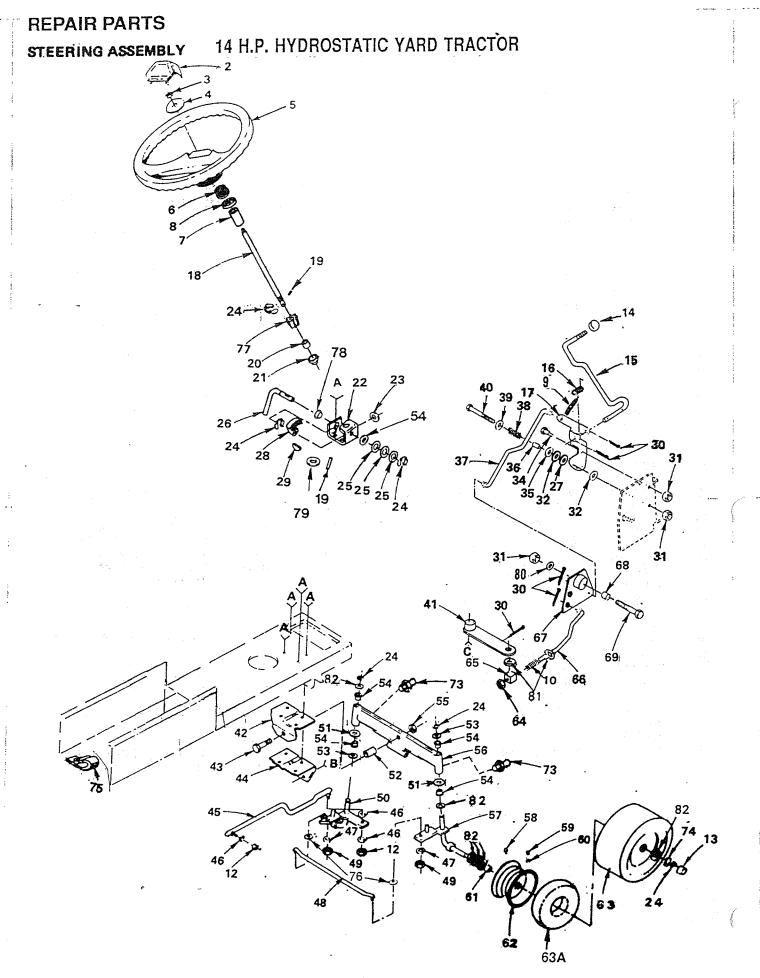
KEY		DESCRIPTION	KEY	PART	DESCRIPTION
NO	NO.		NO.	NO.	
1	110012X	Baffle - Vertical	<b>CO</b>	71673	Сар
2	9151R	Grommet	50 51	105844X	Rod, Brake, Park
3		Engine 14 H.P. Model Number 400707	52	105710X	
l o		Type Number 1211 - 01	53	73680600	Nut, Lock, 3/8 - 16
4	8545 J	Gasket	54 ·	106499X	
5	108373X		55	12000039	Klip Ring
) A	4497H	Clip, Hairpin	56	110812X	
7	10040400		57.	105707X	Bellcrank Assembly (Incl. Key No. 62)
8	17210806	Screw - Hex Hd. No. 8 - 32 x 3/8	58	105709X	Spring, Return, Clutch
9	13200300	Coupling, Pipe, Std. 3/8 - 18 NPT	59	105724X	Bracket, Clutch
		Elbow - 90°, 3/8 - 18 NPT	60	74760624	*Bolt, Hex, 3/8 · 16 x 1-1/2
10	13280336		61	106298X	Pulley, Idler
11	91084	Plug - 1/4	62	105706X	Bearing
12	121524X	Control, Throttle	63	121749X	Washer, 25/32 x 1-1/4 x 16 Ga.
14	1081Ó3X	V-Belt, Drive	64	2228M	*Key, Woodruff No. 9
15	2751R	Clip	65	17080408	Screw, Hex Thread Cut. 1/4 - 20 x 1/2
16	121187X	Plate, Transaxle Support	66	17490624	Bolt, Hex Washer Thd. Rolling
17	121191X	Bracket, Transaxle	67	11050600	3/8 - 16 x 1 - 1/2 Washer Look Fut Tooth 2/0
18	2703J	Key - Square 1/4 x 2	67 62		Washer - Lock Ext, Tooth 3/8
19	73510600	Nut - Keps 3/8 - 16	68 69	74760612	*Bolt, Hex 3/8 - 16 x 3/4 *Bolt, Hex 3/8 - 16 x 1
20	121189X	U-Bolt, 3/8 · 16 x 2-3/4	69	74760616	*Bolt, Carr., 3/8 - 16 x 3/4
21	121199X	Spacer, Split	70	72140606 76020412	Pin, Cotter, 1/8 x 3/4
22	121748X - 106108X -	Washer, 1-1/32 x 1-5/8 x 16 Ga,	79	10040600	*Washer - Lock 3/8
23 24	12000001	Rim - Rear - 8''	80	122082X	Tire - 20 - 10.00 x 18 Rear
25	104757X	E-Ring Cap, Hub, Rear	80A	7152J	Tube (not furnished with tractor)
. 26	19332416		82	108236X	Bracket - Switch
27	65139	Washer 1 - 1/32 x 1 1/2 x 16 Ga. Stem, Valve	83	17021008	Screw - Tap. Hex Hd, No. 10 - 24
28	59192	Čap, Valve			x 1/2 Type T
29	74610764	Bolt, Hex 7/16 - 20 x 4	84	110442X	Brake Return Spring
30	19152405	Washer, $15/32 \times 1 - 1/2 \times 5$ Ga.	88	19091016	*Washer 9/32 x 5/8 x 16 Ga.
31	10040700	Washer, Lock 7/16	89	72140506	Bolt - Rd. Hd. Sq. Nk. 5/16 - 18 x 3/4.
32	108218X	Clutch - Electric	90	73680500	Nut - Lock 5/16 - 18
33	109841X	Pulley - Engine	91	4921H	Spring - Retainer
35	74760644	*Bolt, Hex 3/8 - 16 x 2-3/4			5/16 18 × 1/2 TV TT
36	4859J	Idler, Flat	00	74700417	5/16 -18 x 1/2 Ty TT Bolt - Hex 1/4 - 20 x 3/4
37	4470J	Spacer	93	74780412	
38	19131312	Washer, 13/32 x 13/16 x 12 Ga.	94	100229L	Tube Assembly - Exhaust
39	105730X	Keeper, Belt	·95	104917X	Baffle - Vertical
40	121218X	Keeper, Belt, Engine, L.H.	96	110013X	Bracket Heat Shield
41	109169X	Clutch Retainer Assembly		17490508	Bolt - Hex Thd. Cutting
44	106888X	Spring - Rod, Brake			5/16 -18 x 1/2
45 46	121200X	Rod, Brake	98	100091M	Spark Arrester Screen
46 47	8883R 106918X	Cover, Pedal	99	73350600	Nut Hex. Jam 3/8 x 16 UNC
47 48	109037X	Arm, Brake Shaft, Foot Pedal	100	122232X	Choke Control
40 49	1572H	*Pin, Roll, 3/16 x 1	101	11050600	Washer, Lock Ext. Tooth 3/8
	137211	THI, NUIL, 3/ FO X. I	102	7310600	Nut - Fin. Hex 3/8 - 24 UNF

\*STANDARD HARDWARE-PURCHASE LOCALLY









#### 14 H.P. HYDROSTATIC YARD TRACTOR

•

Gear - Pinion

f

Nyliner, Snap - In Washer - Hardened

Washer 13/32 x 13/16 x 16 ga. Washer 13/32 x 3/4 x 12 Ga.

#### STEERING ASSEMBLY

KEY

NO.

	PART NO.	DESCRIPTION	KEY NO.	PART NO.	DESCRIPTION
'	v <b>O</b> .				
		<	36	108201X	Spacer
1	21584X	Insert - Steering Wheel	37	108397X	Link - Control
	3940800	Nut - Hex 1/2 - 20	38	108844X	Spring - Compression
	00712K	Wäsherse	39	19132012	Washer 13/32 x 1 - 1/4 x 12 Ga.
	21472X	Wheel - Steering		74760648	Bolt - Hex 3/8=16 x 3
	00711L	Adapter - Steering Wheel	41	108209X	Arm Assembly - Pump Control
	06945X	Tube - Steering Shaft	42	105663X	Support - Saddle - Rear
	06943X	Spacer - Shaft, Steering	43	74761060	Bolt - Hex 5/8: 11 x 3 - 3/4
	921H	Cotter Pin	44	105664X	Support - Saddle - Front
	02670X	Spring - Compression	45	105727X	Link Drag
	04757X	Cap - Hub - Front	46	10040600	Lockwasher 3/8
1	06933X	Knob - Control	47	10040500	Washer - Lock 5/16
1	10845X	Rod - Control	48	121334X	Rod - Tie
1	08194X	Spring - Torsion	49	73810500	Nut Lock 5/16 - 24
1	08196X	Bracket - Control Rod	50	105655X	Spindle = L.H.
10	9557X	Sbaft - Steering	51	19272016	Washer 27/32 x 1 - 1/4 x 16 Ga.
	882J	Pin - Drive 3/16 x 1	52	110438X	Spacer
7	4580	Spacer	53	6266H	Hardened Washer
- 7	1208	Bushing	54	3366R	Bearing
	09432X	Bracket - Steering	55	73901000	Nut - Lock - Flange 5/8 + 11
19	9212016	Washer 21/32 x 1 - 1/4 x 16 Ga.	56	108075X	Axle - Front
	2000029	Klip Ring	57	105653X	Spindle - R.H
6:	266H	Bearing = Thrust	58	278H	Fitting - Grease
	08683X	Rod - Steering	59	65139	Stem - Valve
	08972X	Washer - Phenolic	60	59192	Cap - Valve
	08684X	Gear - Sector	61	9040H	Bearing
	6126X	Key - Woodruff	62	106732X	Rim • 6" Front
		Pin - Cotter 1/8 x 3/4	63	106222X	Tire - Front
		Nut - Lock 3/8 - 16	63 A	59904	Tube - Tire - Front (not furnished with
		Washer - Friction			tractor)
		Washer 13/32 x 13/16 x 12 Ga.	64	73350600	Nut - Hex Jam 3/8 - 16
	8518X	Bolt - Hex Shoulder 3/8 - 16 x 1 - 3/8	65	108212X	Trunnion
19	212016	Washer 21/32 x 1 · 1/4 x 16 Ga.	66	120131X	Rod - Adjustable Control
			67	108205X	Bellcrank Assembly
			68	108198X	Spacer
			69	74760624	Bolt - Hex 3/8 - 16 x 1 - 1/2
			70	17490612	Screw - Hex Washer Thread Rolling
					3/8 - 16 x 3/4
			71	17490508	Screw - Hex Washer Thread Rolling
			-		5/16 - 18 x 1/2
			73	6855M	Fitting - Grease
			74	19252616	Washer 25/32 x 1 - 5/8 x 16 Ga.
			75	5320R	Clip - Insulated
			76	19111216	Washer
			77	LORGOEV	Coor Dinion

A B C 33 70 71 33

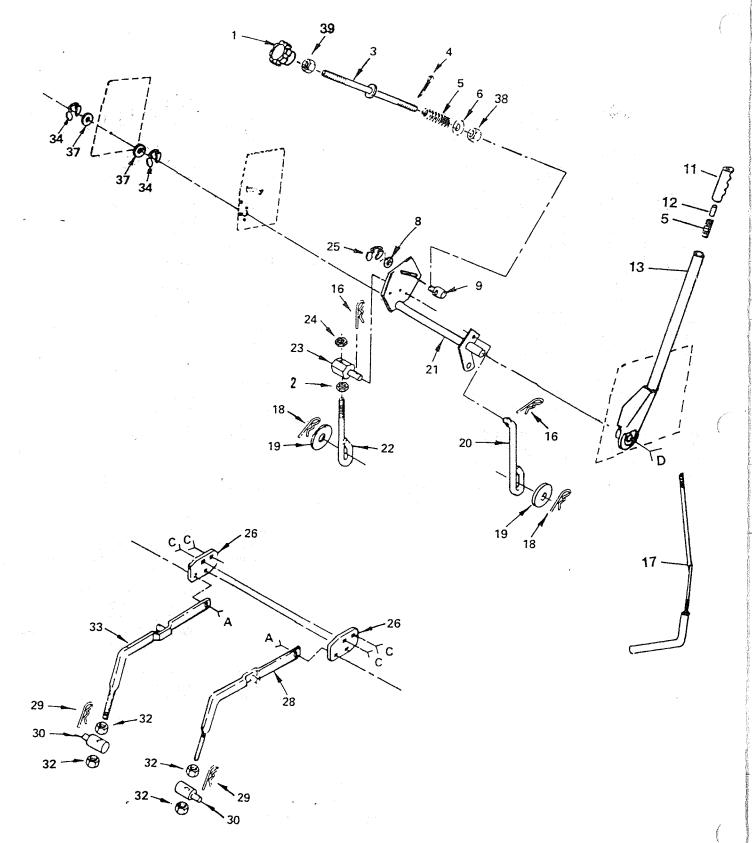
108685X

109816X

101930X

14 H.P. HYDROSTATIC YARD TRACTOR

#### LIFT ADJUSTMENT

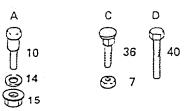


## 14 H.P. HYDROSTATIC YARD TRACTOR

#### LIFT ADJUSTMENT

KEY NO.		DESCRIPTION	KEY PART NO. NO.	DESCRIPTION
123456789011123456789 11123456789	121891X 73360700 110729X 76020308 2876H 19131016 73680600 19151216 110810X 105848X 109413X 105723X 121002X 110739X 73980600 4939M 121006X 4921H 19171516	Knob, Depth Adjustment * Nut - Hex 3/8 - 16 Rod - Adjust - Lift Pin - Cotter 3/32 x 1/2 Spring Washer 13/32 x 5/8 x 16 Ga. Nut - Lock 3/8 - 16 Washer 15/32 x 3/4 x 16 Ga. Trunnion Bolt - Shoulder 3/8 - 16 Grip - Handle Plunger - Lever Lever - Lift (Includes Key No. 17) Spring, Washer Center Lock Flangenut 3/8 x 16 Retainer - Spring Rod - Lever Retainer - Spring Washer 17/32 x 15/16 x 16 Ga.	20 11029X 21 121031X 22 110448X 23 110447X 24 73680700 25 12000037 26 105864X 27 106854X 27 106854X 28 121598X 29 9135R 30 106308X 32 7322080 33 121599X 34 1200022 36 72140606 37 19292016 38 110807X 39 73350600 40 74780624	Link - Lift. Shaft - Lift. Link - Lift. Nut - Lock 7/16 - 14 Klip Ring Bracket - Suspension Upstop - Mower Arm - Suspension, R.H. Retainer - Spring Trunnion - Lift, lower Nut - Hex Fin. 1/2 - 13 Arm - Suspension, L.H. E-Ring Bolt - Carriage 3/8 - 16 x 3/4 Washer 29/32 x 1-1/4 x 16 Ga. Nut - Special Nut - Hex Jam 3/8 x 16 UNC Bolt - Hex 3/8 - 16 x 1-1/2

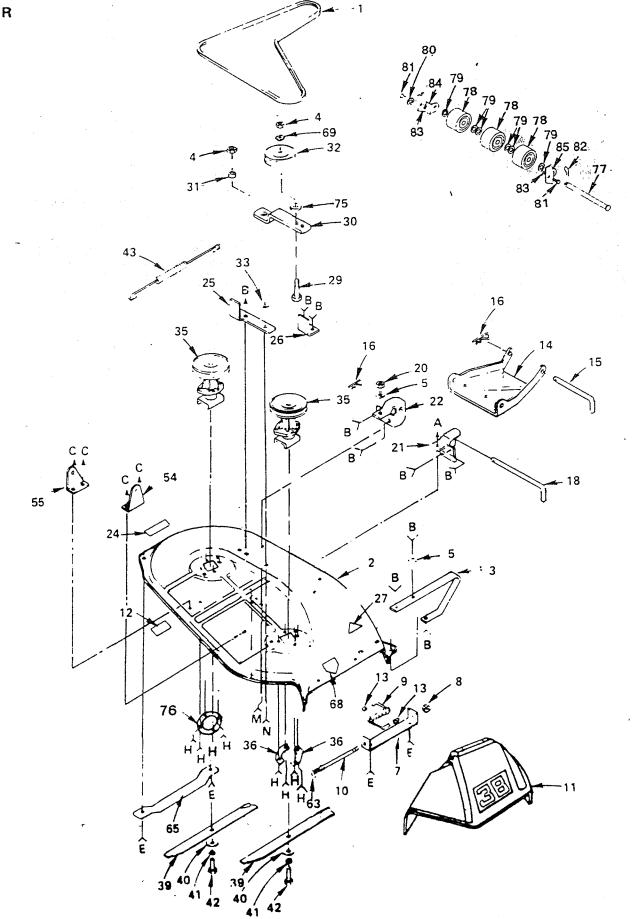
NOTE: ALL COMPONENT DIMENSIONS GIVEN IN U.S. INCHES - 1 INCH = 25.4 MM \*STANDARD HARDWARE -- PURCHASE LOCALLY





14 H.P. HYDROSTATIC YARD TRACTOR

#### MOWER



MOWER

# 14 H.P. HYDROSTATIC YARD TRACTOR

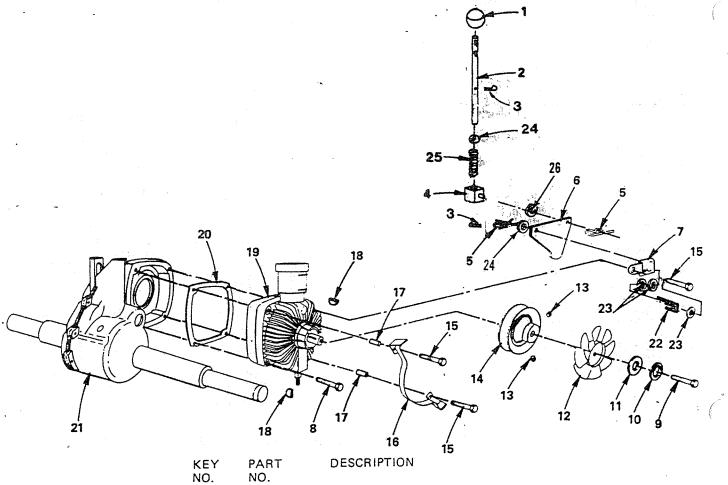
KE	Y PART ). NO.	DESCRIPTION	KEY PART NO: NO:	DESCRIPTION
1 2 3 4 5 6 6 7 7 8 9 9 10 11 12 23 24 25 26 27 30 31	73680600 19111216 72140505 105896X 110452X 106734X 106735X 106735X 106736X 108682X 105304X	V-Belt * Housing Runner, R.H. Nut, Lock 3/8 - 16 Washer, 1132:x 34 x 16 Ga/ Bolt, Carriage 5/16 - 18 x 5/8 Bracket; Deflector Nut Spring, Deflector Rod, Hinge Deflector, Shield Decal Cap Link, Parallel Pin, Hinge, Front Spring, Retainer Pin-Hinge, Rear Nut, Lock 5/16 - 18 Bracket, Lift, R.H. Bracket, Lift, R.H. Bracket, Lift, R.H. Bolt - Carriage 5/16 - 18 x 3/4 Instruction - Caution Decal Support Arm Stop, Deck, Front ** Decal - Safety Standard Bolt 3/8 - 16 x 2-1/4 Arm, Idler Spacer	32 121316X 33 106513X 35 121676X 36 100668L 37 17490612 39 122264X 40 19132012 41 10030600 42 74610624 43 102727X 50 72140606 54 105857X 55 108673X 63 19111016 65 7631J 67 72140610 68 121349X 69 19131316 75 19131210 76 110445X 77 109776X 78 109729X 79 19151610 80 19161616 81 74760512 82 76020412 83 73680500 84 109646X 85 109647X	Pulley, Idler Washer, Wear 1/16" Mandrel Assembly Plate, Support, Mandrel Screw, Hex Washer Hd. 3/8 - 16 x 3/4 Blade, 38" Washer, 13/32 x 1-1/4 x 12 Ga. Washer, Lock 3/8 Bolt, Hex 3/8 - 24 x 1-1/2 Gr. 5 Spring, Extension Bolt, Carriage 3/8 - 16 x 3/4 Bracket, Susp.; Rear, R.H. Bracket, Susp.; Rear, R.H. Bracket, Susp.; Rear, L.H. Washer, 11/32 x 5/8 x 16 Ga. Runner, L.H. Bolt, Carriage 3/8 - 16 x 1-1/4 Decal - Warning Washer 13/32 x 13/16 x 16 Ga. Washer 13/32 x 3/4 x 10 Ga. Plate, Support Mandrel Pin, Pivot Roller, Nose Washer 15/32 x 1 x 10 Ga. Washer 1/2 x 1 x 16 Ga. Bolt, Hex 5/16 - 18 x 3/4 Cotter Pin 1/8 x 3/4 Nut, Lock 5/16 - 18 Bracket, Nose Roller L.H. Bracket, Nose Roller R.H.

\*\* NOT SERVICED

NOTE: ALL COMPONENT DIMENSIONS GIVEN IN U.S. INCHES - 1 INCH = 25.4 MM

## 14 H.P. HYDROSTATIC YARD TRACTOR

#### DIFFERENTIAL AND PUMP ASSEMBLY



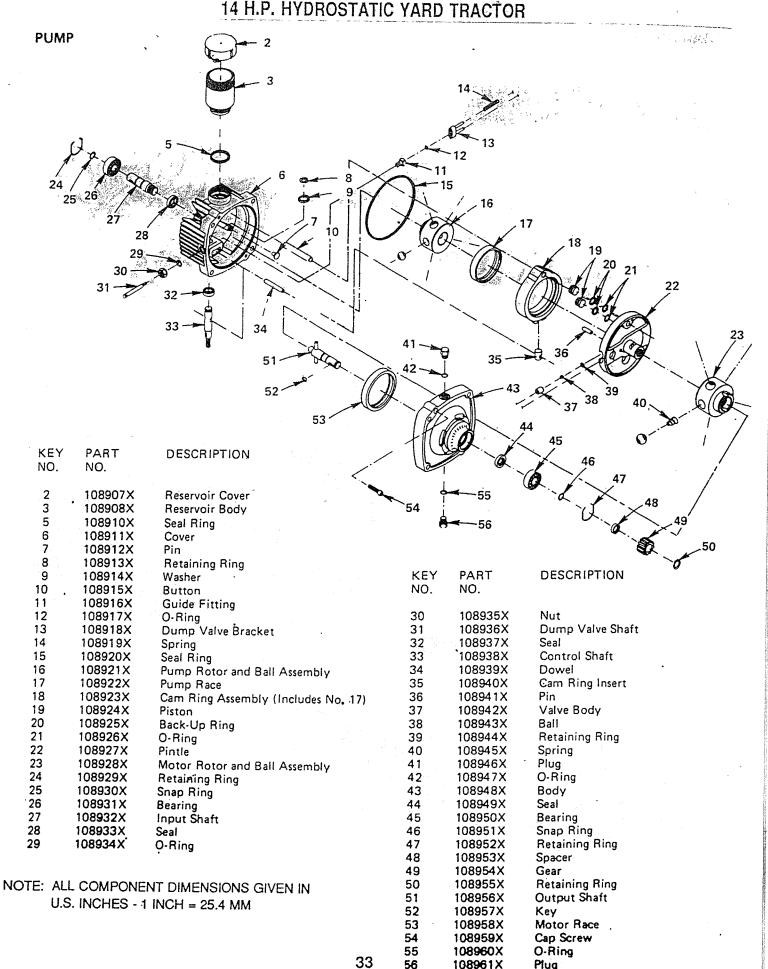
KEY NO.

DESCRIPTION

1	106932X	Knob, Control	
2	120345X	Rod, Coast Control	
3	76020412	Cotter Pin 1/8 x 3/4	
4	108212X	Trunnion	
5	4921H	Spring - Retainer	
6	108222X	Control, Coast	
6 7	108182X	Bracket Assembly - Coast	
8	74760648	Bolt - Hex 3/8 - 16 x 3	
9	74780412	Bolt - Hex 1/4-20 X 3/4	
10	10040400	Washer - Lock Helical Spring 1/4	
11	19092016	Washer 9/32 x 1 - 1/4 x 16 Ga.	
12	108833X	Fan, Hydro, 7"	
13	23200506	Screw - Set 5/16 - 18 x 3/8	
14	108099X	Pulley - Transaxle	
15	74760656	Bolt - Hex 3/8 - 16 x 3 - 1/2	
16	108185X	Guard Assembly - Belt	
17	5648R	Spacer	
18	2898J	Key	
19	108180X	Pump - Hydro	
20	108179X	Gasket - Hydro	
21		Differential and Gear Reduction Assembly	
		(Order from Tecumseh, Model 1300)	
22	104777X	Retainer - Belt	
23	19131312	Washer 13/32 x 13/16 x 12 Ga,	
24	19131212	Washer 13/32 x 3/4 c 12 Ga.	
25	102670X	Spring - Compression	
26	19131614	Washer 13/32 x 1 x 14 Ga.	

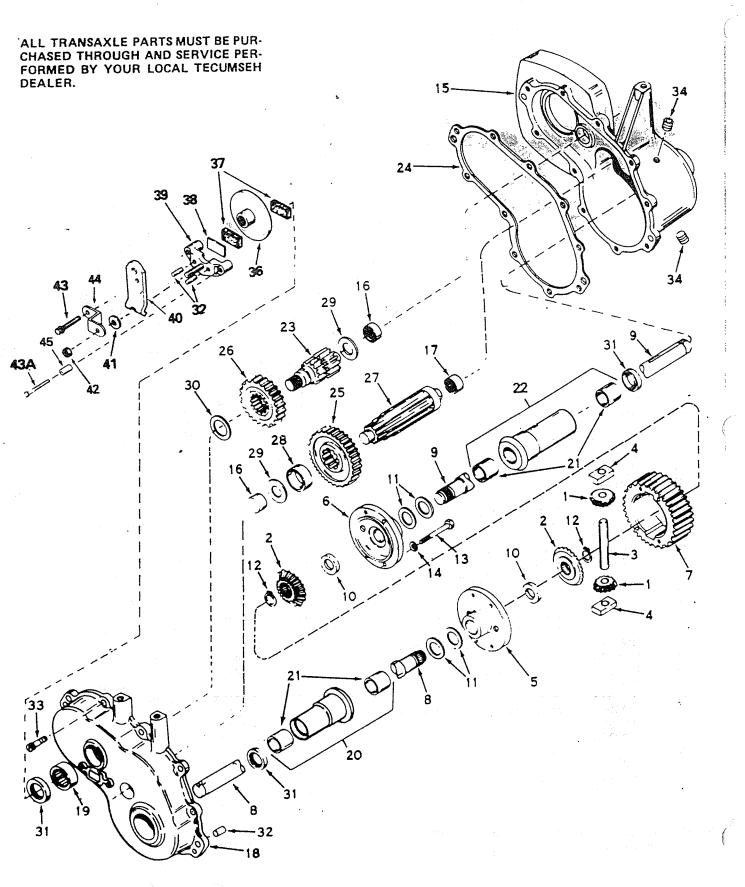
NOTE: ALL COMPONENT DIMENSIONS GIVEN IN U.S. INCHES - 1 INCH = 25.4 MM





#### 14 H.P. HYDROSTATIC YARD TRACTOR

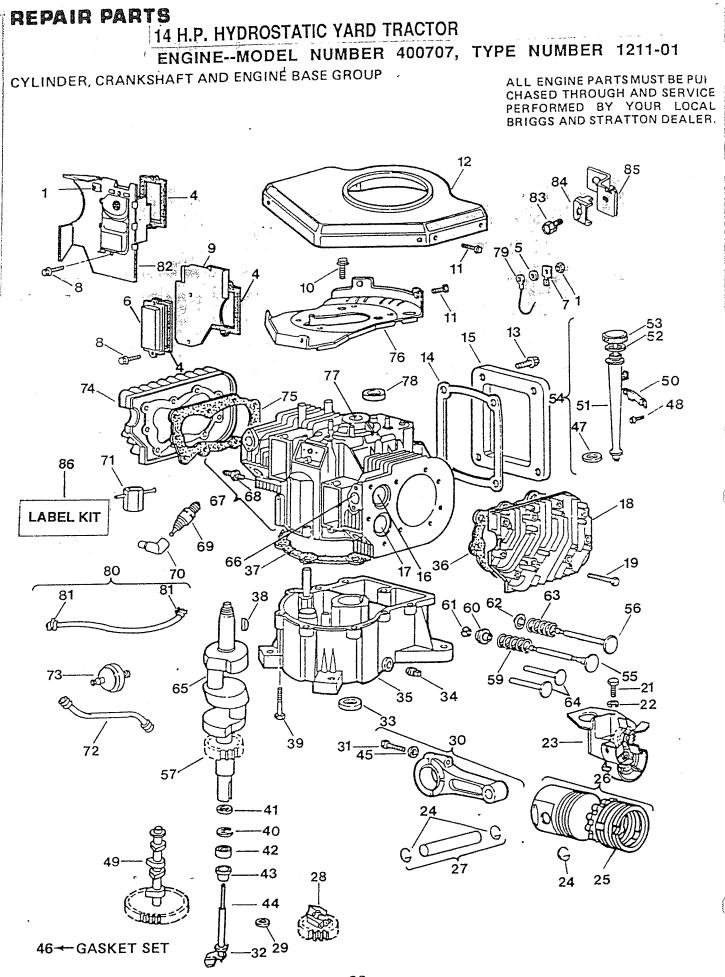
#### TRANSAXLE



# 14 H.P. HYDROSTATIC YARD TRACTOR

#### TRANSAXLE

KEY NO.	PART NO.	DESCRIPTION	KEY NO.	PART NO.	DESCRIPTION
1	778197	Gear; Bevel pinion	24	788044	Gasket, Case-to-cover
2	778198	Gear, Bevel	25	778036	Gear, Output
2 3	786019	Pin, Drive	26	778083	
	786027	Block, Drive	27 🦂	778041	Shaft, Output
4 5 6	774028A	Carrier, Differential	28	786017	Spacer
6	774029A	Carrier, Differential	29 30 31	780001	
7	778033A	Gear, Ring	30	780090	Washer
8 .9	774526	Axle (13-11/64" long)	31	788008	Seal, Oil
. 9	774527	Axle (15-11/64" long)	32	786026	Pin, Dowel
10	780107	Washer	33	792046	Screw, Hex washer hd. taptite, 1/4 - 20
11	780042	Washer, Thrust		and a	x 1 Cal
12	792018	Ring, Snap	- 34	792122	Plug, Pipe (3.8-18)
13	792020	Screw, Hex hd., 1/4-20 x 2-1/4	36	790027	Disk, Brake
14	792006	Lockwasher, 1/4"	37	790006	Pad Brake
15	770052	Case Assy. (Incl. Nos. 16 & 17)	38	790007	Plate, Brake pad
16	780013	Bearing, Needle	39	790025	Holder, Brake pad
17	780088	Bearing, Needle	40	790017	Lever, Brake
18	772085	Cover Assy:, (Incl. Nos. 16 & 19)	41	792076	Washer, Flat
19	780089	Bearing, Needle	42	792075	Locknut, 5/16-24
20	782041A	Housing & Bushing Assy. (6-5/8"	43	792073	Screw, Flanged hex hd. thread
		long) (Incl. 2 of No. 21)			forming, 1/4-20 x 1-1/4
21	780054	Bushing	43A	792085	Screw, Flanged hex hd. thread
22	782042A	Housing & Bushing Assy. (8-5/8"			forming, 1, 4-20 x 2-1 4
· ·		long) (Incl. 2 of No. 21)	44	786086	Bracket, Brake lever
23	776207	Shaft, Brake	45	786066	Spacer



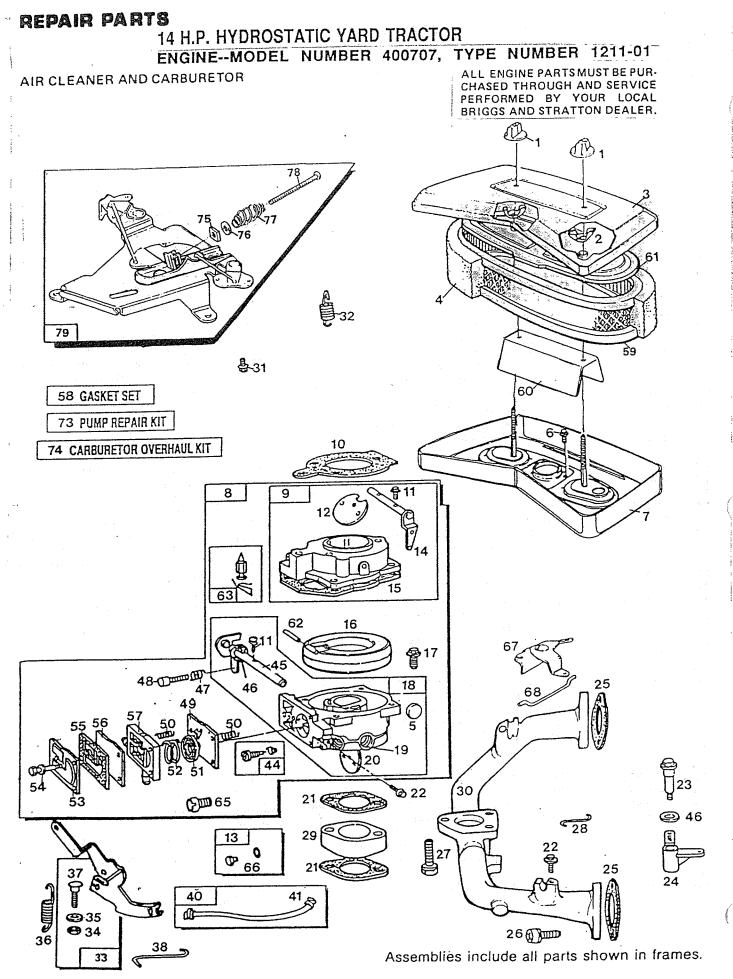
#### 14 H.P. HYDROSTATIC YARD TRACTOR

# . ENGINE -- MODEL NUMBER 400707, TYPE NUMBER 1211-01

#### CYLINDER, CRANKSHAFT AND ENGINE BASE GROUP

KEY		DESCRIPTION	KEY	PART	DESCRIPTION
NO	NO.		NO	NO	
				4 5 (	The second s
1	90576	Nut - Hex 8 - 32	40	94296	Retainer - E-Ring
4	27803	*Gasket >Valve Cover	41	491287	Foam Seal - Governor Shaft
5	92791	Washer - Lock, Shakeproof	42	261560	Upper Bushing - Governor
6	222892	Cover = Breather Cylinder No. 2	43	262332	Lower Bushing - Governor
7	93722	Terminal - Spade	44	491530	Crank • Governor
8	93394	Screw - Sem	45	220863	Washer - Governor Crank (Inside)
9	222912	Baffle - Air	46	394501	Gasket Set
10	93777	Screw - Hex Head (Back Plate to	47	271157	Seal - Filler Tube
	1	Cylinder	48	93469	Screw - Hex Head
11	93158	Screw - Sem	49	212968	Gear - Cam
12	491247	Housing - Blower	50	222875	Clamp - Oil Filler
13	93882	Screw - Crankcase Cover Mtg. Sem	51	280224	Tube - Oil Filler
14	270981	*Gasket - Crankcase	52	271170	Seal - Oil Filler Cap
15	222860	Cover Plate - Crankcase	53	394020	Cap and Dipstick - Oil Filler
16	261463	+ Seat - Intake Valve (Standard)	54	394394	Dipstick and Tube Assembly (Inc. Key
17	210940	+Seat - Exhaust Valve (Standard)		000400	No's. 47, 48, 50, 51, 52 & 53)
18	212462	Head - Cylinder No. 2	55	390420	Valve - Exhaust
19	93211	Screw - Cylinder Hd. (2 21/32 Lg.)	56	261528	Valve Intake
21	93686	Screw - Hex Head (10 - 32 x 5/8)	57	231445	Gear - Timing
22	92290	Washer - Lock (No. 10 x $1/16$ x	59	26828	Spring - Exhaust Valve
22	92230	3/64)	60	292260	Rotocoil - Exhaust Valve
23	393415	Oil Slinger Assembly	61	93630	Retainer - Exhaust Valve Rotocoil (2)
24	260924	Lock - Piston Pin	62	221596	Retainer - Intake Valve
25	394959	Ring Set - Piston (Standard)	63	65906	Spring - Intake Valve
25	394960	Ring Set - Piston (.010" O.S.)	64	261368	Tappet - Valve
		Ring Set - Piston (.020'' O.S.)	65	393382	**Crankshaft
25 25	394961	Ring Set - Piston (.030" O.S.)	66	261961	+Guide - Exhaust Valve
	394962	Piston Assembly (Standard) (Inc. Key	67	491730	Cylinder Assembly (Inc.Key No's 77&78)
26	394955	No's. 24 & 25)	68	230318	Connector - Impulse Pump
26	394956	Piston Assembly (.010" O.S.)	69	394539	Plug - Spark (Resistor)-Champion RJ-12
26 26	394957	Piston Assembly (.020" O.S.)			or equivalent
26	394958	Piston Assembly (.020 ° 0.5.)	70	66538	Elbow - Spark Plug
27	299691	Pin Assembly - Piston (Standard)	71	89838	Wrench - Spark Plug
21	233031	(Inc. Key No. 24)	72	280225	Tube Breather
27	39128C	Pin Assembly - Piston (.005'' O.S.)	73	394358	Filter - Fuel (In Fuel Line to
28	394348	Gear - Governor			Tank)
29	222773	Washer - Thrust	74	212461	Head - Cylinder No. 1
		Rod Assembly - Connecting (Inc. Key	75	271867	*Gasket - Cylinder
30	393270	No's. 31 & 32)	76	491304	Back Plate Assembly
		NOTE: FOR CONNECTING ROD	77	399265	+Bearing - Cylinder
		WITH .020" UNDERSIZE CRANK-	78	391086	Seal - Oil
		PIN BORE - ORDER NO. 393714	79	391115	Wire - Ground
2.1	92909	Screw - Connecting Rod	80	299146	Line - Fuel (Inc. Key No. 81)
31	223882	Washer, Governor Crank	81	93053	Clamp - Fuel Line
32			82	393370	Breather Assembly No. 1
33	291675	Seal - Oil Blue - Oil Desig	83	93496	Screw - Hex Hd.
34	91084	Plug - Oil Drain Base Assembly - Crankcase	84	221535	Clamp - Casing
35	393552	•	85	223890	Bracket - Choke Cable
36	271868	*Gasket - Cylinder Head No. 2	86	491260	Label Kit
37	271142	*Gasket - Crankcase Cover (1/64" thick)		INCLUDED	D IN GASKET SET 394501
37	271188	*Gasket - Crankcase Cover (.005" thick)			
37	271189	*Gasket - Crankcase Cover (.009" thick)		+SPECIAL T	OOLS REQUIRED TO INSTALL
38	222698	Key - Flywheel			C Key for Timing
39	93585	Screw - Hex Hd. Sem		Order 9419	6 Key for Timing
				Gear Retain	

Key 66 NOTE: 231218 Guide Intake (Brass)



#### 14 H.P. HYDROSTATIC YARD TRACTOR 2 8 - 2 - -ENGINE -- MODEL NUMBER 400707, TYPE NUMBER 1211-01

. Ad

۰.

AIR CLEANER AND CARBURETOR

÷

					9 - 2 - 19 <sup>4</sup>		
						المراجع بي المراجع الم المراجع بي مراجع المراجع المراجع المراجع المراجع	
	KEY	PART	DESCRIPTION	KEY	PART	DESCRIPTION	
	NO.	NO.	Deservition	NO	NO.	Descrimino (4.4 and a second and a	
	1	212706	Knob - Air Cleaner	32	262351	Spring Governor	
	2	94289	Nut Wing	33,#***	491297	Lever Assembly Governor (Inc. Key	
	3 4	223579 271271	Cover Air Cleaner Element Air Cleaner	24	92278	No's. 34, 35 & 37) - Nut Hex (10 - 24)	
	4 5	223472	Plug Welch	34 35	222289	Washer	
-	6	94166	Screw - Hex Head	36 <sup>000</sup>	261563	Spring - Governor Idle	
	7	398826	Body - Air Cleaner	37	93853	Bolt - Governor Lever	
	8	491427	Carburetor Assembly (Inc. Key No's 5,	38	261586	Link - Governor	
			9, 10, 11, 12, 14, 15, 16, 17, 18, 19, 20,	40	393815	Impulse Line and Clamp Assembly (Inc.	
			45, 46, 47, 48, 49, 50, 51, 52, 53, 54, 55, 56, 57, 63 & 63) (Remote Choke)		1	Key No. 41)	1000
	9	399327	Body Assembly - Upper Carburetor	41	93053	Clamp - Fuel Line	
	3	555527	(Inc. Key No's. 11, 12, 14 & 15)	44	491538	+Valve Assembly · Carburetor Idle	•
	10	271411	+ * Gasket - Air Cleaner	45	392672	Shaft and Lever - Throttle	
	11	93499	Screw - Throttle and Choke	46	271013 26157	+Washer - Throttle Shaft Spring - Throttle Adjustment	
			Valve Mounting Sem	47 48	91920	Screw - Machine Fill. Hd. (8 - 32 x	
	12	223534	Valve - Choke	40	31320	5/8)	
	13	397882	Plug and Seal - Solenoid (Inc. Key	49	270988	x Diaphragm	
		202072	No. 66)	50		xSpring	:
	14 15	392673 27160 <del>9</del>	Shaft and Lever - Choke +Gasket - Carburetor Body	51		x Cap - Spring	í
	16	298514	Float - Carburetor	52		x Spring · Pump	
	17	94152	Screw - Hex Head Sem	53	223688	Cover - Diaphragm	
			(10 - 32 × 3/4)	54 55	93829	Screw - Diaphragm Cover x Gasket - Carburetor Pump	
	18	491531	Body - Lower Carburetor (Inc. Key	55 56		x Diaphragm - Damping	
			No's, 11, 19, 20, 45 & 46)	57	280197	Body - Pump	
	19	231209	Bushing - Throttle Shaft	58	394501	Gasket Set	
	20	223370	Valve - Throttle	59	394019	Cartridge - Air Cleaner	
	21 22	271412 93897	+ *Gasket - Carburetor and Intake Elbow Screw - Sem			NOTE: USE 271197 GASKET BELOW	
	22	93971	Screw - Bex Head (Carb to Manifold)			CARTRIDGE	
	24	280818	Crank - Bell	60	224039	Shield Spitback	
	25	270884	+Gasket - Intake Manifold Mounting	61	223714	Cartridge Plate - Air Cleaner	
	26	93208	Screw - Intake Manifold Mounting	62 63		+Pin - Float Hinge +Valve - Fuel Inlet	
			Sem	65	231339	Jet - Needle Valve	
	27	93970	Screw - Hex Head	66	280474	O-Ring	
	28	261587		67	490207	Crank, Bell	
	29 30	280319 213290		68	262375	Link	
	30	93949		73	393397	Repair Kit - Pump	
				74 75	491539 94298	Carburetor Overhaul Kit	
				75 76	223882	Nut - Square Washer	
				77	262337	Spring - Compression	
				78	94297	Screw - Panhead	
				79	491282	Bracket - Speed Control	

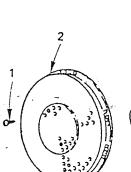
INCLUDED IN GASKET SET - PART NO. 394501

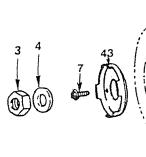
+INCLUDED IN CARBURETOR OVERHAUL KIT - PART NO. 491539

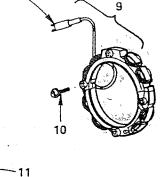
*xINCLUDED IN CARBURETOR OVERHAUL KIT* - PART NO. 491539 AND PUMP REPAIR KIT -PART NO. 393397

#### REPAIR PARTS 14 H.P. HYDROSTATIC YARD TRACTOR ENGINE MODEL NUMBER 402707, TYPE NUMBER 1211-01 ALTERNATOR AND STARTER MOTOR GROUP

ALL ENGINE PARTS MUST BE PURCHASED THROUGH AND WARRANTY SERVICE PER-FORMED BY YOUR LOCAL BRIGGS AND STRATTON DEALER.







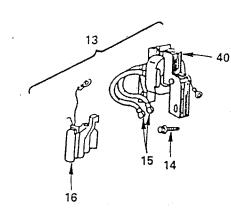
18

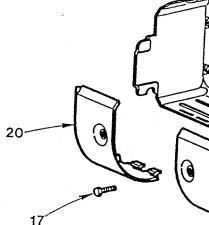
8

6

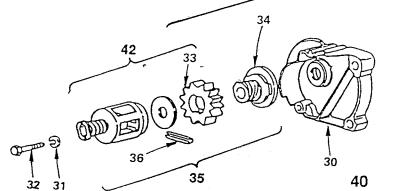
44

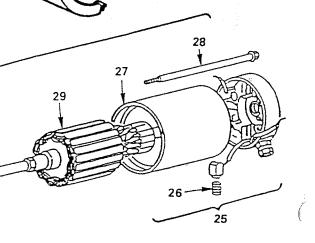
12





24





17

21

# 14 H.P. HYDROSTATIC YARD TRACTOR ENGINE MODEL NUMBER 402707, TYPE NUMBER 1211-01 ALTERNATOR AND STARTER MOTOR GROUP

÷						- á *-		
			•	š	4 a. 1 7	se <sub>na</sub> stras en ena	and a second	: 1
	KEY NO.	PART NO.	DESCRIPTION	n an	KEY NO.	PART NO.	DESCRIPTION	11
-	1	94326	Screw - Sem		18	222848	Cover - Air Guide	f
;	2	222673	Screen Flush Rotating	×				í
1	3	230674	Nut Hex	i ha 1 Diri - Marika Maraka	20	222846	Shield - Cylinder	E
1.0	4	222511	Washer Spring	n de la marcica name Se di Marcica de Service	21	222847	Shield - Cylinder	'
1	5	222674	Cup - Screen Mounting		24	394808	Motor Starting (Inc. Key No's. 25, 26,	'
č.	6	491180	Flywheel and Ring Gear	· ·	<		27, 28, 29, 30, 31, 32, 33 & 34)	;
			Assembly - Magneto		25	395537	Commutator, End Cap Assembly	
	7	93535	Screw - Sem.				Starter	
	8	393537	Connector Assembly	Caral and a second s	26	395538	Brush-Set	
	9	392595	Stator - Alternator (Tri Circui	t)	27	393825	Housing Assembly	à
i			(Inc. Key No. 8)		28	94003	Thru Bolt	
	0	93621	Screw - Sem		29	390837	Armature Assembly (Motor)	
1	1	391362	Gear - Flywheel Ring (Includes		30	394860	Drive End Cap Assembly - Starter	
	2		Mounting Parts)		31	90366	Lockwasher	
ា	2	19203	Puller - Flywheel (Optional Acc		32	91162	Screw - Hex Head	
1	3	394891	Armature Group (Inc. Key No'	s.			(5/16 - 18 × 1 - 1/2)	
			15, 16 & 40)				Gear - Starter	
1	4	93381	Screw - Armature Mounting				Clutch Assembly - Starter	
			Sem			393254	Kit Pinion Spring (Inc. Key No.'s 33 & 36)	
1		221798	Terminal · Ignition Cable		~~		Roll Pin	
1	6	394970	Trigger Coil Assembly Magnatro		-		Armature Assembly	
			Ignition	•	42	396865	Starter Drive Group	
1	7	93163	Screw - Sem				(Inc. Key No's. 33, 34 & 35)	
						223726	Retainer - Fan	
				4	14	280815	Fan - Flywheel	