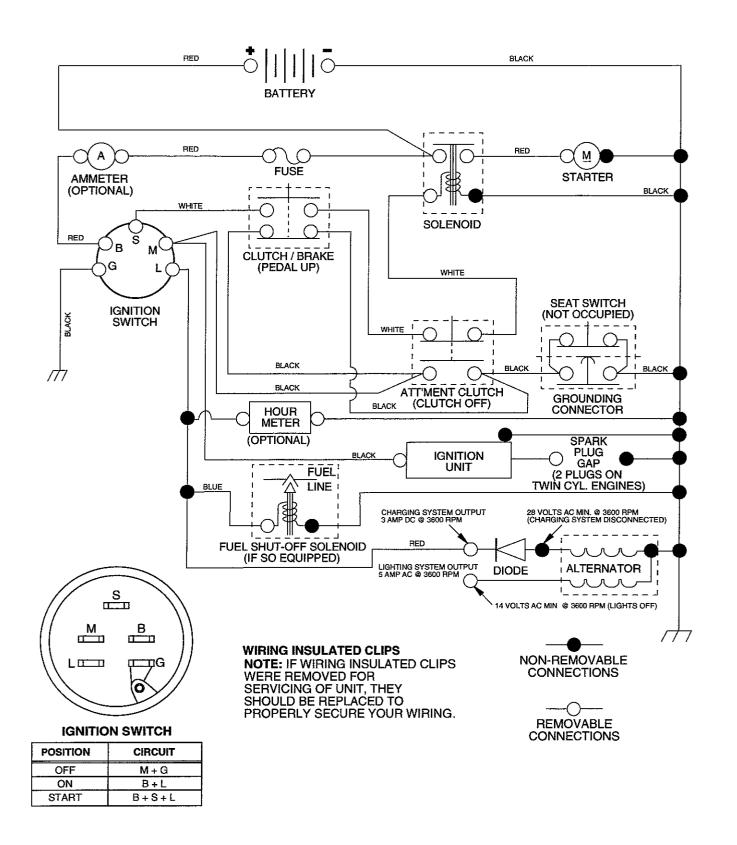
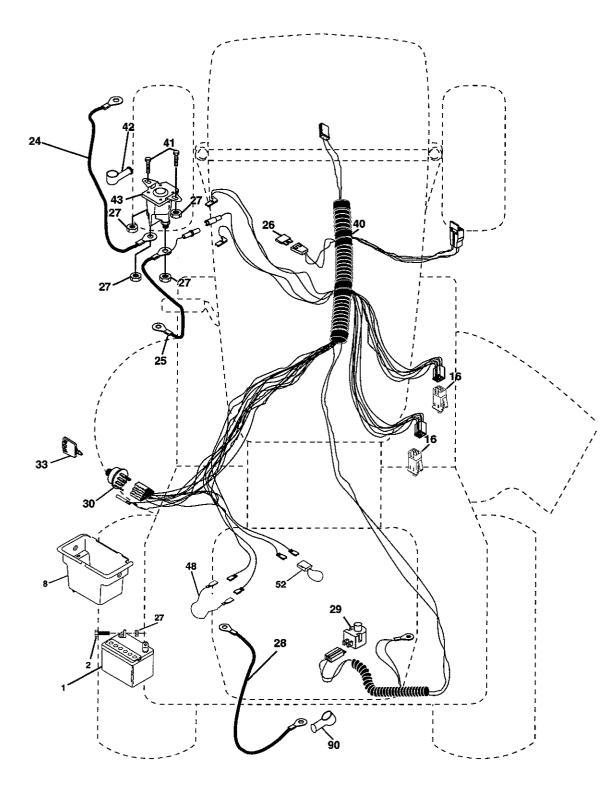
TRACTOR - - MODEL NUMBER REB1192 (REB1192B), PRODUCT NO. 964 79 60-00 SCHEMATIC



TRACTOR - - MODEL NUMBER REB1192 (REB1192B), PRODUCT NO. 964 79 60-00 ELECTRICAL



TRACTOR - - MODEL NUMBER REB1192 (REB1192B), PRODUCT NO. 964 79 60-00 **ELECTRICAL**

KEY PART NO. NO. DESCRIPTION

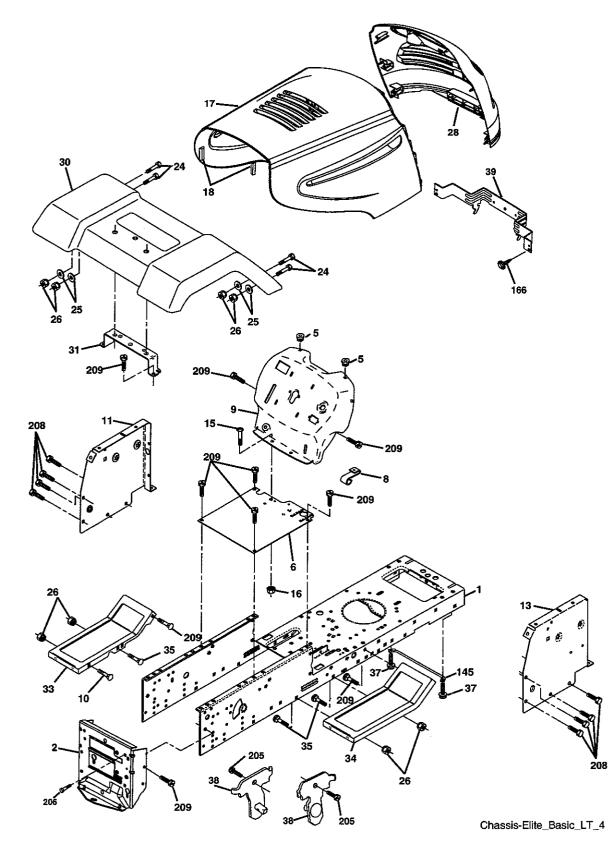
- 532 16 34-65 Battery
- 874 76 04-12 Bolt Hex Hd 1/4-20 unc x 3/4 532 17 66-89 Box Battery Fender 2 8
- 16
- 24
- 532 17 61-38 Switch Interlock 532 12 47-80 Cable Battery 6 Ga. 11" Red 532 14 61-47 Cable Battery 6 Ga. Red w/16 wir 532 17 51-58 Fuse 25
- 26

1

- 27 873 51 04-00 Nut Keps Hex 1/4-20 unc
- 532 12 47-73 Cable Ground 6 Ga. 12" black 28
- 29 532 12 13-05 Switch Plunger Nc Gray
- 532 17 55-67 Switch Ign 30
- 33
- 532 14 04-01 Key 532 17 97-30 Harness Ing 40
- 871 11 04-08 Bolt Blk Fin Hex 1/4 20 x 1/2 41
- 532 13 15-63 Cover Terminal Red 42
- 532 17 88-61 Solenoid 43
- 48 532 14 08-44 Adapter Ammeter Rectangular
- 532 14 19-40 Protection Wire Loop 52
- 90 532 18 04-49 Cover Terminal Battery

NOTE: All component dimensions given in U.S. inches. 1 inch = 25.4 mm.

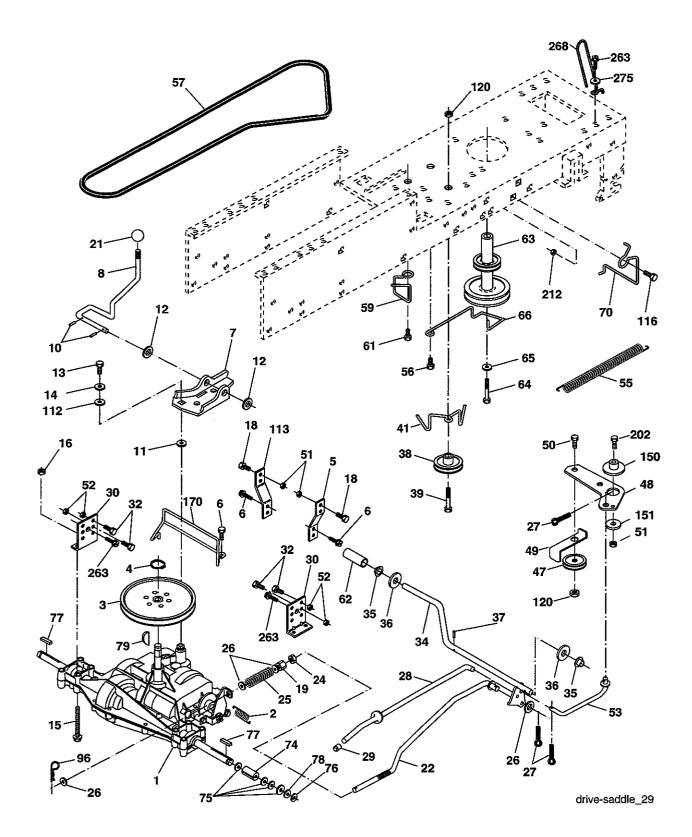
TRACTOR - - MODEL NUMBER REB1192 (REB1192B), PRODUCT NO. 964 79 60-00 CHASSIS



TRACTOR - - MODEL NUMBER REB1192 (REB1192B), PRODUCT NO. 964 79 60-00 CHASSIS

	PART NO.	DESCRIPTION
1	532 17 46-20	
2 5	532 17 65-54	
5	532 15 52-72	BumperHood/Dash
6	532 18 12-71	
8 9	532 18 54-80	Clip, Retainer Slide-On
10		Bolt, Carriage 3/8-16 x 1
11	532 17 49-96	Dashboard, Panel LH
13		Dashboard, Panel RH
15		Machine screw 5/16-18 unc x 3/4
16	873 51 05-00	Nut, Keps 5/16-18 unc
17	532 18 67-07	
18		BumperHood
24		Bolt, Hex Head, Fin. 3/8-16 x 1 Gr. 5
25		Washer 13/32 x 13/16 x 12 Ga.
26		Nut Lock Hex w/Ins. 3/8-16 unc
28 30	532 18 67-18 532 18 25-35	
31		Fender Bracket
33	532 18 11-93	
34	532 18 11-94	
35		Bolt 3/8-16 x 3/4
37		Screw Thdrol 5/16-18 x 1/2
38	532 17 57-10	Bracket Asm. Pivot Mower Rear
39	532 17 47-14	
145		Rod Pivot Chassis/Hood
166		Screw Hi-Lo #13-16 x 3/4
205		Screw Thdrol 3/8-16 x 1/2
206 208		Bolt Shoulder 5/16-18 TT Screw Thdrol 3/8-16 x 1/2
208		Screw Hexwsh Thdr 3/8-16 x 3/4
203	532 00 54-79	
	E: All compone	ent dimensions given in U.S. inches.
1 inch = 25.4 mm.		

TRACTOR - - MODEL NUMBER REB1192 (REB1192B), PRODUCT NO. 964 79 60-00 DRIVE

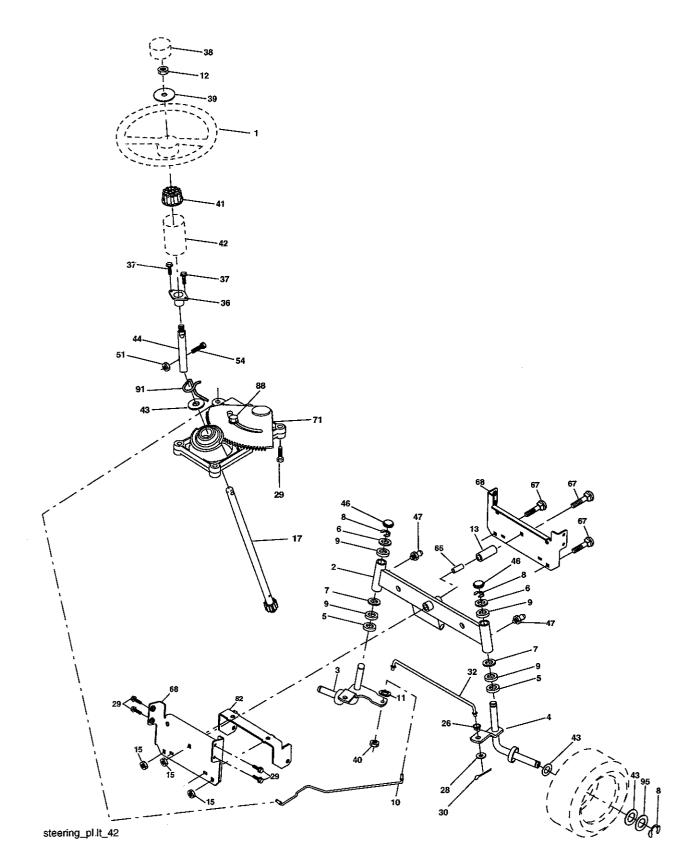


TRACTOR - - MODEL NUMBER REB1192 (REB1192B), PRODUCT NO. 964 79 60-00 DRIVE

KEY NO.	PART NO.	DESCRIPTION
1		Transaxle, Peerless, Model 204- 506B (Order parts from transaxle manufacturer)
2	532 14 66-82	Spring, Brake Return
2 3	532 12 36-66	Pulley, Transaxle
4	812 00 00-28	Ring, Retainer
5	532 12 15-20	
6 7	817 00 05-12	Screw, 5/16-18 x 3/4 SMGML
	532 16 22-40	Bracket, T/A, Saddle Shift
8	532 13 16-79	Rod, Shifter
10		Pin, Cotter 1/8 x 1
11		Washer, Shift Plate
12		Washer 15/32 x 3/4 x 16
13 14	874 55 04-12 810 04 04-00	Bolt 1/4-28 unf Gr. 8 w/Patch
14 15		Bolt, Hex Fighd 5/16-18 Gr. 5
16	873 80 05-00	Nut lock 5/16-18
18		Bolt, Fin Hex 3/8-16 unc x 1 Gr. 5
19		Locknut 3/8-16
21	532 10 69-33	
22	532 13 08-04	Rod, Brake
24	873 35 06-00	Nut, Hex Jam 3/8-16
25	532 10 68-88	Spring, Rod, Brake
26		Washer 13/32 x 13/16 x 16 Ga.
27		Pin, Cotter 1/8 x 3/4
28		Rod, Brake, Park
29	532 07 16-73	Cap, Plunger Brooket Tropopyle L.H.
30 32		Bracket, Transaxle, L.H. Bolt Hex Hd 5/16-18 unc x 3/4
32 34		Shaft, Foot Pedal
35	532 12 01-83	Bearing Nylon
36	819 21 16-16	Washer 21/32 x 1 x 16 Ga.
37		Pin,Roll 3/16 x 1
38	532 17 91-14	
39	872 11 06-22	Bolt RDHD 3/8-16 unc x 2-3/4 Gr. 5
41	532 17 55-56	Keeper, Belt
47	532 12 77-83	Pulley, Idler

KEY No.	PART NO.	DESCRIPTION
48	532 15	44-07 Bellcrank Asm Clutch
49	532 12	32-05 Retainer, Belt
50		06-12 Bolt, 3/8-16 x 1-1/2 Gr. 5
51	873 68	06-00 Nut, Crownlock 3/8-16
52		05-00 Nut, Crownlock 5/16-18
53	532 10	57-10 Link, Clutch
55	532 10	57-09 Spring, Return, Clutch
56		06-20 Screw 3/8-16 x 1-1/4
57		08-01 V-Belt, Drive
59	532 16	96-91 Keeper Belt Center Span
61		06-14 Screw 3/8-16 x .875
62		48-72 Cover, Foot Pedal
63 64		02-19 Pulley, Engine
65	910 0/	39-37 Boit, Hex 7/16-20 x 4 Gr. 5 07-00 Washer, Lock Hvy Hicl Spr 7/16
66	532 15	47-78 Keeper, Belt Engine F-Proof
70	532 18	02-18 Guide Belt Mower Drive RH
74		70-57 Spacer, Split
 75		17-49 Washer 25/32 x 1-1/4 x 16 Ga.
76	812 00	00-01 E-Ring
77	532 12	35-83 Key Square
78	532 12	17-48 Washer 25/32 x 1-5/8 x 16 Ga.
79		50-96 Key Woodruff #9 3/16 x 3/4
96	532 12	47-80 Retainer Spring 1" Ziinc/Cad
112	819 09	12-10 Washer 9/32 x 3/4 x 10 Ga
113	532 12	72-85 Strap Torque L.H. Lt
116	872 14	06-08 Bolt RDHD SQNK 3/8-16 unc x 1
120		06-00 Nut Lock Flg. 3/8-16 unc
150		54-56 SpacerRetainer 32-10 Washer 13/32 x 2 x 10 Ga.
151 170		74-14 Keeper, Belt, Transaxle
202		06-14 Bolt Carr Sh 3/8-16 x 1-3/4 Gr. 5
212		52-12 Nut Hex Flange Lock
263	817 00	06-12 Screw 3/8-16 x 3/4
268	532 18	24-02 Guard Muffler
275		16-14 Washer 13/32 x 1 x 14 Ga
	: All cor	nponent dimensions given in U.S. inches $= 25.4$ mm

TRACTOR - - MODEL NUMBER REB1192 (REB1192B), PRODUCT NO. 964 79 60-00 STEERING ASSEMBLY

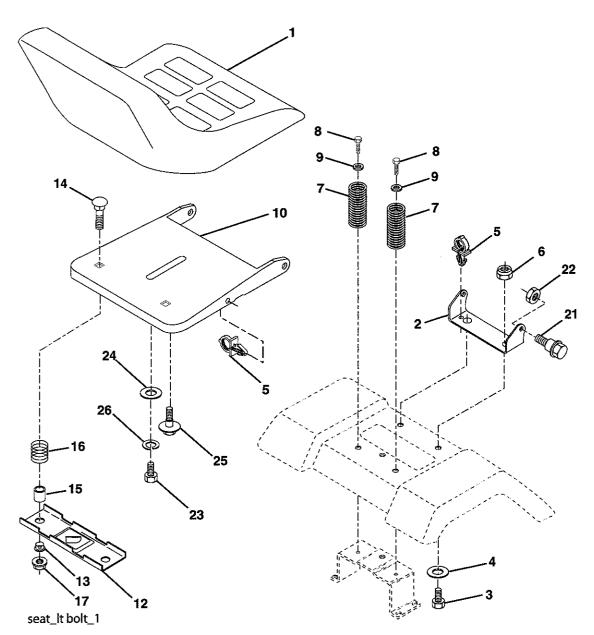


TRACTOR - - MODEL NUMBER REB1192 (REB1192B), PRODUCT NO. 964 79 60-00 STEERING ASSEMBLY

KEY NO.	PART NO.	DESCRIPTION
	NO. 532 13 97-68 532 17 51-31 532 16 98-40 532 16 98-39 532 12 49-31 532 12 17-48 819 27 20-16 812 00 00-29 532 12 49-37 532 17 51-21 810 04 06-00 873 94 08-00 532 13 65-18 532 14 52-12 532 15 29-27 532 15 29-27 532 15 29-27 532 16 96-33 532 12 17-49 532 18 06-40 532 12 12-32 532 18 02-40 532 16 98-35 532 16 98-35 532 16 98-35 532 16 98-35 532 17 51-46 532 16 98-35 532 13 38-35	Wheel Steering Opp. Sears Blk Axle Asm Spindle Asm LH Spindle Asm RH Bearing Race Thrust Harden Washer 25/32 x 1-5/8 x 16 Ga. Washer 27/32 x 1-1/4 x 16 Ga. Ring Klip #t5304-75 Bearing Col Strg Blk Link Drag Washer Lock Hvy Hlcl Spr 3/8 Nut Hex Jam Toplock 1/2-20 unf Spacer Brace Axle Nut Hexflange Lock Shaft Asm Strg Bushing Link Drag Blk LR Washer 13/32 x 7/8 x 16 Ga. Screw 3/8-16 x .75 Pin Cotter 1/8 x 3/4 Cad Rod Tie Wire Form 19 75 Mech Bushing Strg Nat .623/.618ld Screw TT #10-32 x 5 x 3/8 Flange Cap Wheel Steer P/L Washer 9/16 ID x 2-3/8 OD 12 Gr. Nut crownlock 3/8-24 Adaptor Wheel Strg Boot Shaft Steering Washer 25/32 x 1 1/4 x 16 Ga. Extension Steering Cap Spindle Fr Top Blk Fitting Grease Nut Crownlock 1/4-28 Bolt Hex 1/4-28 unf x 1-1/4 Gr. 8 Spacer Brace Axle Bolt RDHD SQ 3/8-16 unc x 2-1/4 Brace Axle
91 95	532 17 55-53 532 18 89-67	Cup Steering Washer Hardened

NOTE: All component dimensions given in U.S. inches. 1 inch = 25.4 mm.

TRACTOR - - MODEL NUMBER REB1192 (REB1192B), PRODUCT NO. 964 79 60-00 SEAT ASSEMBLY



KEY PART DESCRIPTION NO. NO.

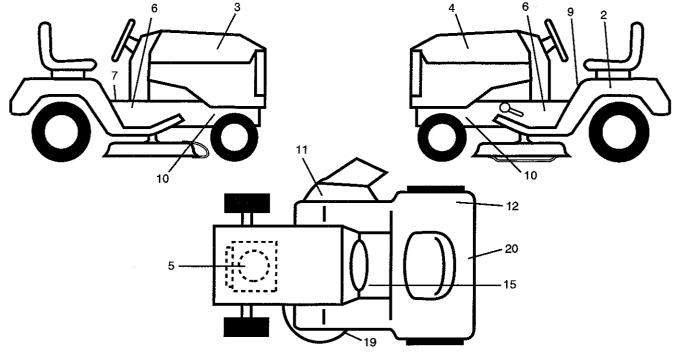
- 532 17 53-89 Seat 1
- 532 14 05-51 Bracket Pivot Seat 8 720 2
- 871 11 06-16 Bolt Fin Hex 3/8-16 unc x 1 3
- 819 13 16-10 Washer 13/32 x 1 x 10 Ga. 4
- 532 14 50-06 Clip Push-In 5
- 873 80 06-00 Nut Lock Hex w/Wsh 3/8-16 unc 6
- 532 12 41-81 Spring Seat Cprsn 2 250 Blk Zi 817 00 06-16 Screw 3/8-16 x 1.5 7
- 8
- 819 13 16-14 Washer 13/32 x 1 x 14 Ga. 9
- 10 532 18 24-93 Pan Seat
- 532 12 12-46 Bracket Mounting Switch 12
- 532 12 12-48 Bushing Snap Blk Nyl 50 ld 13

KEY	PART	
NO.	NO.	DESCRIPTION

- 872 05 04-12 Bolt Rdhd Sht Nk 1/4-20 x 1-1/2 14
- 532 13 43-00 Spacer Split 28 x 96 Yel Zinc 15
- 532 12 12-50 Spring Cprsn 1 27 Blk Pnt 16
- 532 12 39-76 Nut Lock 1/4 Lge Flg Gr. 5 Zinc 532 17 18-52 Bolt Shoulder 5/16-18 unc -2A 17
- 21
- 873 80 05-00 Nut Lock Hex W/Insert 5/16-18 Unc 22
- 871 11 08-14 Bolt Hex 23
- 819 17 19-12 Washer 17/32 x 1-3/16 x 12 Ga. 24
- 25 532 12 70-18 Bolt Shoulder 5/16-18 x 62
- 810 04 08-00 Washer Lock Hvy HLCLSPR 1/2 26

NOTE: All component dimensions given in U.S. inches. 1 inch = 25.4 mm

TRACTOR - - MODEL NUMBER REB1192 (REB1192B), PRODUCT NO. 964 79 60-00 DECALS



KEY PART

- NO. NO. DESCRIPTION
- 532 14 50-05 Decal Bat Dan/Poi P/L Symbols 2
- 3 532 18 76-20 Decal Hood RH
- 532 18 76-21 Decal Hood LH
- 532 18 47-64 Decal Engine 532 18 96-95 Decal Chas.
- 4 5 6 7
- 532 14 08-37 Decal Saddle Brake Parking 532 14 54-98 Decal Read Owners Manual Syms 9
- 532 15 97-36 Decal Chassis Hot Muffler 10
- 532 18 21-66 Decal Mower Cut finger Symbol 11

KEY PART

	17111	
NO.	NO.	DESCRIPTION
12	532 18 04-32	Decal 100 Dba
15	532 15 97-37	Decal Brake/Clutch
19	532 13 68-32	Decal V-Belt Sch
20	532 18 11-46	Decal Logo
	532 16 25-98	Decal Drawbar Load Limit
	532 13 83-11	Decal Lift Handle (Lift Handle)
	532 18 51-49	Manual Operator's Euro
	532 18 52-38	Manual Operator's Scan

532 19 00-30 Manual Parts - -

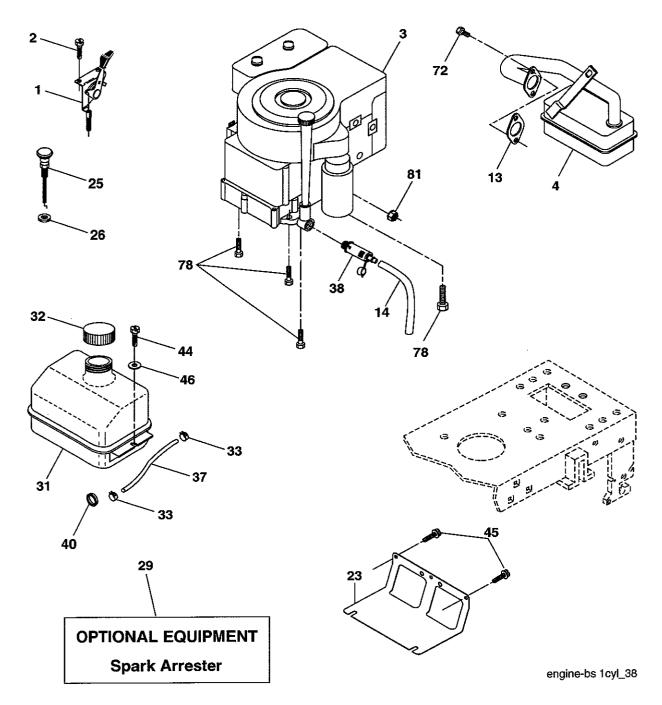
WHEELS & TIRES 1 5.8 2 4,10 3,9 0 6 11 wheel_1

KEY NO.	PART NO.	DESCRIPTION
1	532 05 91-92	Cap Valve Tire
2	532 06 51-39	
3	532 10 62-22	Tire F Ts 15 X 6 - 6 Service
4	532 05 99-04	Tube Front (Service Item Onl

- 532 05 99-04 Tube Front (Service Item Only)
- 532 18 33-37 Rim Asm 6" front Service 5
- 532 12 49-57 Fitting Grease (Front Wheel Only) 532 12 49-59 Bearing Flange (Front Wheel Only) 532 18 33-38 Rim Asm 8" rear Service 6
- 7
- 8
- 9 532 10 62-68 Tire R Ts 18 x 9.5-8 C. Service
- 10 532 12 49-26 Tube Rear (Service Item Only)
- 532 17 50-39 Cap Axle Blk 1 50 X 1 00 11

NOTE: All component dimensions given in U.S. inches 1 inch = 25.4 mm

TRACTOR - - MODEL NUMBER REB1192 (REB1192B), PRODUCT NO. 964 79 60-00 ENIGNE

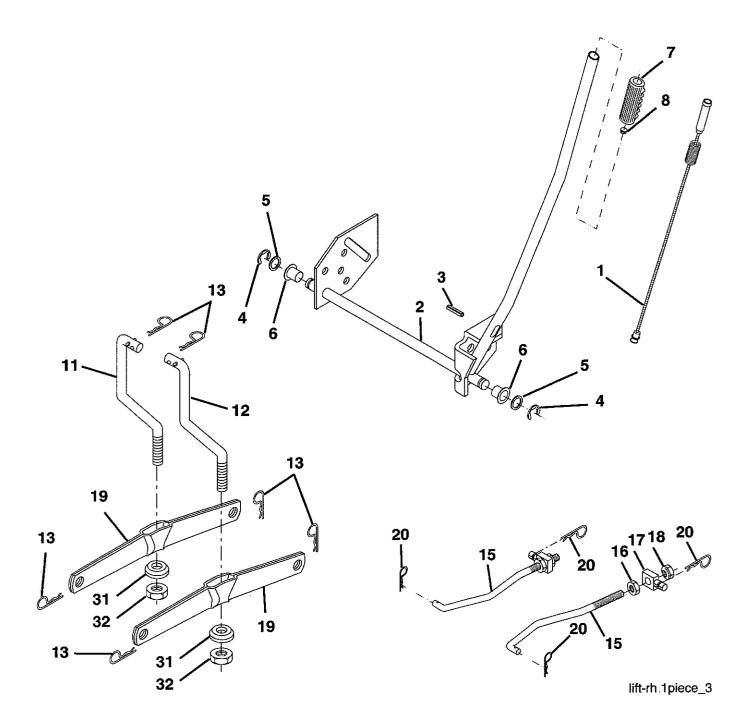


TRACTOR - - MODEL NUMBER REB1192 (REB1192B), PRODUCT NO. 964 79 60-00 ENIGNE

	PART	
NO.	NO.	DESCRIPTION
1	532 17 05-51	Control Throttle/Choke Flag
2 3	817 72 04-08	Screw Hex Thd Cut 1/4-20 x 1/2
3		Engine B&S Model No. 21A807
		(Order parts from engine manufacturer)
4	532 17 97-58	
13	532 16 52-91	
14		Tube Drain Oil Easy
23		Shield Brn/Dbr Guard
25		Control Choke
26		Nut Keps 3/8-24 unf
29		Kit Spark Arrecter
31		Tank Fuel Front 1.25
32		Cap Asm Fuel W/sym Vented
33		Clamp Hose Blk
37	532 13 70-40	
38		Plug Oil Drain Easy
40		Bushing Snap Nyl Blk Fuel Line
44		Screw Hexwsh Thdrol 1/4-20 x 3/4
45		Screw Hexwsh Thdrol 3/8-16 x 3/4
46		Washer 9/32 x 7/8 x 16 Ga.
72		Screw Socket Head 5/16-18 x 1
78		Screw 3/8-16 x 1-1/4
81	873 51 04-00	Nut Keps Hex 1/4-20 unc

NOTE: All component dimensions given in U.S. inches 1 inch = 25.4 mm

TRACTOR - - MODEL NUMBER REB1192 (REB1192B), PRODUCT NO. 964 79 60-00 MOWER LIFT



TRACTOR - - MODEL NUMBER REB1192 (REB1192B), PRODUCT NO. 964 79 60-00 **MOWER LIFT**

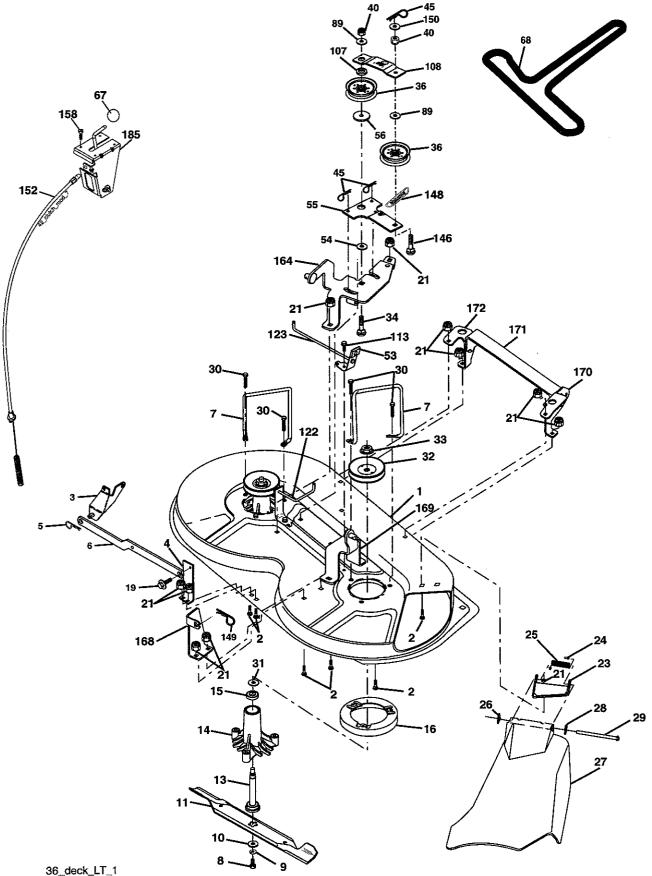
KEY	PART	

DESCRIPTION NO. NO.

- 1 532 15 94-61 Wire Asm Inner W/Plunger
- 2 532 15 94-76 Shaft Asm Lift
- З 532 17 89-81 Pin Groove
- 812 00 00-02 E Ring #5133-62 4
- 819 21 16-21 Washer PLTD 21/32 x 1 x 21Ga.
- 532 12 01-83 Bearing Nylon Blk 629 Id
- . 5 6 7 532 10 94-13 Grip Handle Bicycle Matte Blk 532 12 45-26 Button Plunger Black
- 8
- 11 532 13 98-65 Link Lift LH
- 532 13 98-66 Link Lift RH 12
- 13 532 12 46-70 Retainer Spring
- 532 17 32-88 Link Front 15
- 16 873 35 08-00 Nut Jam Hex 1/2-13 unc
- 532 17 56-89 Trunnion 17
- 873 80 08-00 Nut Lock W/Wsh 1/2-13 unc 18
- 532 13 98-68 Arm Suspension Rear 19
- 532 16 35-52 Retainer Spring 532 16 98-65 Bearing Pvt Lift 20
- 31
- 873 54 06-00 Nut Crownlock 3/8-24 32

NOTE: All component dimensions given in U.S. inches 1 inch = 25.4 mm

TRACTOR - - MODEL NUMBER REB1192 (REB1192B), PRODUCT NO. 964 79 60-00 MOWER



TRACTOR - - MODEL NUMBER REB1192 (REB1192B), PRODUCT NO. 964 79 60-00 MOWER

KEY	PART	DEGODIDEION
NO.	NO.	DESCRIPTION
1		Mower Deck Assembly
2	872 14 05-06	
3	532 13 80-17	Bracket Assembly, Sway Bar
4		Bracket Sway Bar
5 6		Retainer Spring Bar Sway Deck
7	532 17 80-24	
8		Bolt, Hex 3/8-24 x 1.25 Gr. 8
9		Washer, Lock Hvy Hicl 3/8
10		Washer, Hardened
11		Blade, Mower
13	532 13 76-45	Shaft Assembly, Mandrel, Vented
14		Housing, Mandrel, Vented
15	532 11 04-85	Bearing, Ball, Mandrel
16		Stripper, Mower Deck
19		Bolt, Shoulder
21		Nut Crownlock 5/16-18
23 24	532 10 53-04	Bracket, Mower Deflector
24 25		Spring, Torsion, Deflector
26	532 11 04-52	
27		Shield, Deflector
28		Washer 11/32 x 5/8 x 16 Ga
29	532 12 19-80	
30	532 17 39-84	
31	532 18 76-90	Washer, Spacer
32		Pulley, Mandrei
33		Nut, Toplock, Flanged
34		Bolt Rdhd 3/8-16 x 1-3/4
36		Pulley, Idler, Flat
40 45		Nut Crownlock 3/8-16
45 53		Retainer, Spring
53 54		Brake Assembly Washer,Hardened
55		Idler Arm Assembly
56		Spacer, Retainer
67		Knob RD 3/8-16 Pistc Thd
68	532 18 02-13	
89		Washer 13/32 x 13/16 x 11 Ga.
107		Spacer, Retainer
108		Stiffener, Idler Arm
113		Screw Thdrol 5/16-18 x 1/2
122		Rod, Brake, LH
123		Rod, Brake, RH
146 148		Bolt Carriage Idler Spring Return Idler
149	532 16 58-08	Retainer Spring Yellow Zinc
150		Washer 9/32 x 3/4 x 10 Ga.
152	532 17 60-79	
158		Screw Hex Thd Cut 1/4-20 x 1/2
164		Bracket Asm Idler Support
168		Bracket Deck Cable
169	532 17 49-77	Bracket Asm Suspension
170		Bracket Suspension RF
171	532 16 52-37	Brace Support Susp. Frt
172		Bracket Suspension LF
185		Head Asm Cable Clutch
		Mandrel Assembly (Includes Housing, Shaft and Shaft
. -		Hardware Only - Pulley Not Included) Replacement Mower,Complete
		•
NOTE	: All componer	nt dimensions given in U.S. inches

NOTE: All component dimensions given in U.S. inches 1 inch = 25.4 mm