Homelite

- **PARTS LIST**
- 🖪 LISTE DE PIÈCES
- **TEILELISTE**
- ELENCO DEI PEZZI
- LISTA DE PIEZAS

C\$40... UT10707- B

UT10708-B

UT10760

C\$50... UT10710- C

UT10711- C

250... UT10689- A

UT10724- D, E

300... UT10687- D, E

UT10700- C, D

UT10725- D, E

252... UT10732- B, C

UT10733-B, C

C\$4018... UT10736- R

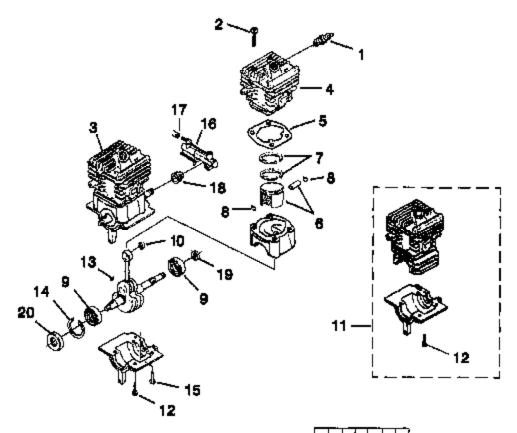
C\$5020... UT10737- R

Printed in U.S.A. Imprimé eux. E.-U. Gedruckt In den U.S.A. Stampato negli Stati Uniti Impreso en EE. UU.

P/N 18962 D

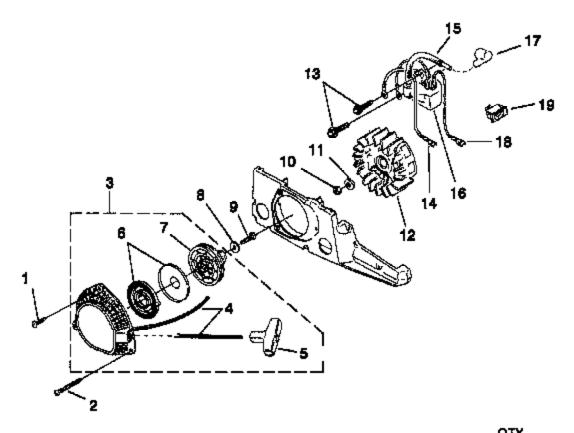
252 Chain Saw UT-10732-B

ENGINE INTERNAL



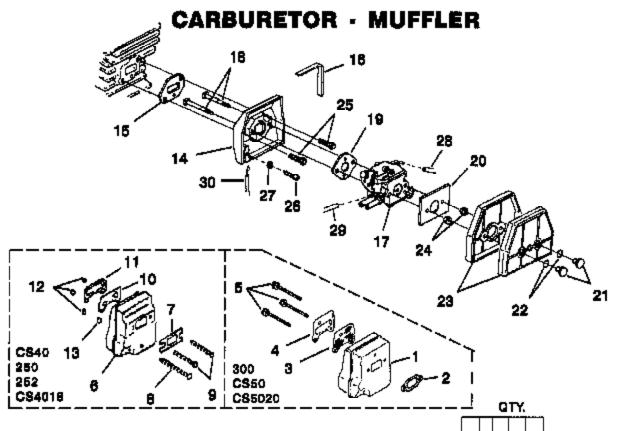
NO.		PART NO.	DESCRIPTION	CS-6018	Ņ	ñ	286	Ĥ	282	CSERVAN
1		93561 S	SPARK PLUG (CJ#Y)	1	1	1	1	1	1	1
1 1)	98217 S	5PARK PLUG (RCJ6Y) (INTL.)		'			١		
2		62568	SCREW-PAN Hd.(10-24 x .600)			Ш		4	4	4
3	• A	04511	SHORT BLOCK		Ι,]		1	1	1
Ιl	(ļ A	01544 D	SHORT BLOCK	1	[1	[1	1	Į		
4	▎▕▝▘▗	04513	CYLINDER & GASKET		Ι.			1	1	1
6	▎▕▐▃	02527	GASKET, CYLINDER	l i		il		1	1	1
6	│ ∤ ○ ⋪	02579 C	PISTON & PIN	1	1	1	٠,			
[7]	, ,	01545 B	RING, PISTON	2	2	2	2			
8		64813	RING, WRIST PIN RETAIN.	2	2	2	2			
6	• A	A 10880	PISTON & PIN					1	1	1
7		02263 A	RING, PISTON	ļ				2	2	2
8	\ <u> </u>	64813	RING, WRIST PIN RETAIN.	· [2	2	2
8		98797	BEARING, BALL	2	2	2	2	2		
10		70277	BEARING, NEEDLE	1	1	1	1	1	1	1
11	[● 🗚	02577 C	CYLINDER & CRANKCASE	[1]	1	1	1			
12		8D891	SCREW, Hex Hd. (12-24 X 7/6")]4	4	4	4			
13		75078	KEY, WOODRUFF]1	1	1	1	1	1	1
14		28922 1	RETAINING RING	[1	1	1	1	1	1	1
15		8 2146	SCREW, FIL. HD. (8-32 X 6/8")	(2	2	2	2	2	2	2
16	A	02802 A	OIL PUMP	1	1	1	t	1	1	1
17		02548	TUBING, OIL (TO GUIDE BAR)	[1]	1	1	1	1	1	t
18		00229	WORM GEAR, LEFT HAND	1	1	١	1	1	1	1
19		93858	SEAL, CRANKSHAFT	11	1	1	1	1	1	1
20)	98197 A	SEAL, SHAFT		1	1	1	1	1	1

STARTER - IGNITION



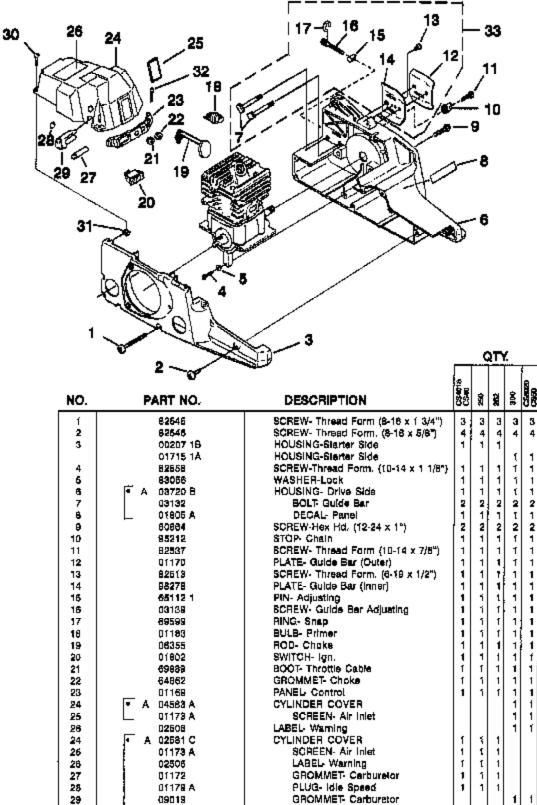
				QTY.						
NO.		PART NO.	DESCRIPTION		250	F	006 4 4 4 4 1 1 1 1 1 1 1 1 1 1 1 1 1 1 1			
1		82548	SCREW-Thread Form (8-16 x 5/8")	4	4	4	4	4		
2		82544	SCREW-Thread Form (8-16 x 2")	1	1	1				
·		82588	SCREW Thread Form (8-18 x 2 1/4)			Ι.	1	1		
3	_	04778 A	STARTER - COMPLETE	1	1	1	1	1		
4		97899 01	ROPE, STARTER (46")	1	1	1	1	1		
5		02264	GRIP, STARTER	1	1	1	1	1		
6	l A	97908	SPRING & CONTAINER	1	1	1	1	1		
7		97768 B	PULLEY	1	1	1	1	1		
8	_	94062	WASHER	1	1	1	1	1		
9		82409	SCREW Plastite(10-14 x 5/8")	11	1	1	1	1		
10		81124 A	NUT, JAM (3/8" X 24)	1	1	1	1	1		
11		83102	WASHER LOCK (3/8")	1	1	1	1	1		
12	A	00994 C	ROTOR & STARTER PAWLS	1	1	1	1	1		
13		88052	SCREW, Sems Hex Hd. (10-24 x 7/8")	2	2	2	2	2		
14	A	01821 A	IGNITION GROUND WIRE	1	1	1	1	1		
15		95098	SLEEVE, Insulating	1	1	1	1	1		
18	A	01646	IGNITION MADULE	11	1	1	1	۱,		
17	A	02597	SPARK PLUG BOOT KIT	1	1	1	1	1		
1B	A	01822 A	IGNITION WIRE	1	1	1	1	1		
19		01802	SWITCH	1	1	1	1	Ιi		

252 Chain Saw UT-10732-B



NO).		PART NO.	DESCRIPTION	5 8 8 8 8	250	75	300	00 00 00 00 00 00 00 00 00 00 00 00 00
NC	1 2 3 4 5 6 7 6 8 10 11 12 13 14 15 16 17 18	A A A A	06652 01729 01729 01733 01734 B 98058 08631 A 01543 B 02176 02508 01832 01531 A 81206 84003 04512 04508 03141 02583 00202 B 01823 07038 09203 00805 A	MUFFLER - Complete GASKET- Muffler SCREEN- Spark Arrestor COVER- Exheust SCREW-Sems (10-24) MUFFLER - Complete GASKET-Muffler SCREW- Square Hd. (10-32 x 2 1/2) SCREW- Square Hd. (10-32 x 2 1/4) SCREEN- Spark Arrestor COVER- Exhaust NUT Locking (10-32) WASHER- Flat (#12) SPACER- Carburetor GASKET- Carburetor Spacer FOAM- Adhesive SPACER-Carburetor Spacer FOAM- Adhesive CARBURETOR WIAIR FILTER (Walbro) CARBURETOR WIAIR FILTER (Zama) BCREW- Carburetor Retainer	1 1 2 1 1 3 1 1 1 1 2 2	11122131 1111 2	11121131	1 1 1 1 9 1 1 1 1 2	1 1 1 3 5 1 1 2
	19 20 21 22 23 24 25 26 27 28 29 30	A	08359 02595 01178 02718 02582 A 81009 82430 62513 84123 70310 38 70310 18	GASKET-Carburstor Helainer GASKET-Carburstor RETAINER PLATE RETAINER NUT- Filter "O" RING AIR FILTER NUT- Hex (8-32) SCREW Mach. Hex Hd. (8-32 x 7/8") SCREW Mach. Hex Hd. (8-32 x 7/8") SCREW Thread Form (8-19 x 5/6") WASHER Flat (#6) TUBING- Rubber (9") TUBING- Rubber (4 3/4") CABLE Throttle	1 1 2 2 1 2 2 1 1 1 1 1	111221221	11221221111		11221221111

ENGINE HOUSING



SCREW- Round Hd. (10-24 x .710)

NUT- Square (10-24)

GUIDE BAR FASTENER KIT

PIN-Dotter

3 3 3 3 3

3 3 3 3 3

1

30

31

32

33

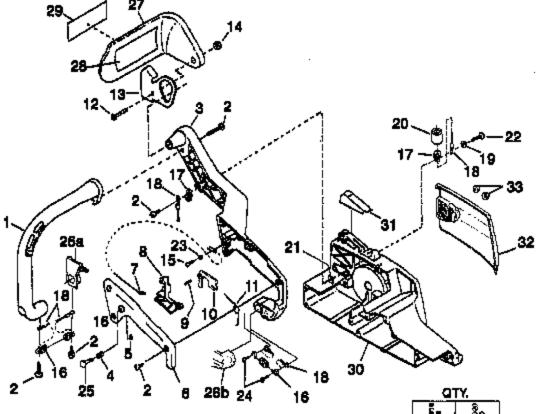
95792

70810

86334

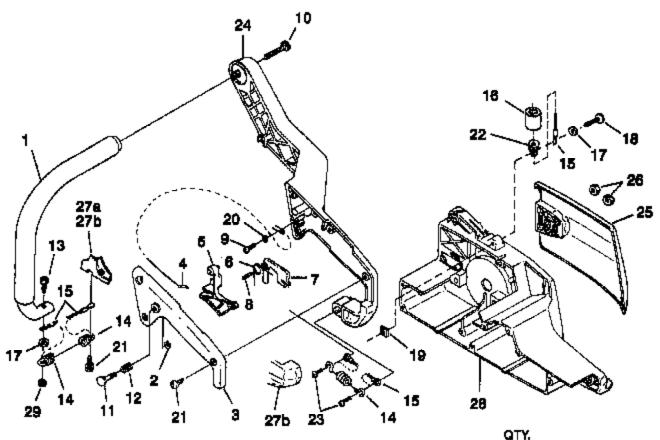
06635

HANDLES - CS40 - CS4018 - CS50 - CS5020



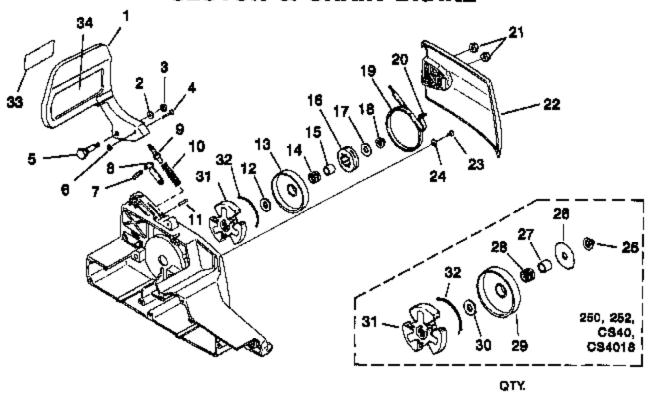
NO.	Р	ART NO.	DESCRIPTION	88	988 888 888	
*	<u>Г</u>	A 07217	HANDLE KIT	1	ş	1
Ť		A 01175	HANDLE BAR	1	1	ı
2		82646	SCREW, Thread Form (8-16 X 5/8")	7	7	ı
3	}	07164	HANDLE-Rear	1	1	1
4	[]	95020	SPRING-Compression	1	ļί	ı
5		5840B	RING, Retaining	1	1	ı
6		00210 C	COVER-Rear Handle	1	1	ı
6 7 8		00997 D	CABLE-Throttle	1	1	ı
		A 03808 A	TRIGGER & SWIVEL	1	1	ı
9		70253	P[N-Dowe[1	1	ı
10		93385 A	LOCK-Trigger	1	1	ı
11		02316	SPRING-Trottle	1	ſ	ı
12		60402 A	SCREW-Hex Cap	1	ſ	ŧ
131		00258	MOUNTING BRACKET-Handguard] 1	1	ı
14		81258	NUT-Flange Hax	ľt	1	ı
15	l l_	82613	SCREW, Thread Form (#8-19 X 7/6")	2	2	ı
	•	A 07214	ISOLATOR KIT	1	1	ı
16		01168	SPRING-Extension	2	2	ı
17		02813	SPR(NG-Extension	1	1	ı
18		03588	RETAINER-Spring	3	3	ı
19		84008	WASHER-Flat (#10)	ſ	1	ı
20		01813	SLEEVE-Spring	1	۱ - ۱	ı
21	▎ Ⅰ∟	70810	NUT-Square (#10-24)	1	1	ı
22		82552	SCREW-Pan Hd. (#10-24 X 7/8*)	1	1	ı
23		84128	WASHER-Flat	2	2 2	ı
24	l L	82546	SCREW-Thread Form (8-18 X 1/2)	2	2	ı
25		95671	PIN-Throttle Lock	1	1	ı
26a		00207 1B	HOUSING-Starter Side	1		ı
26b	l _	01716 1A	HOUSING-Starter Side		1	ı
27	l F	A 95088 A	HANDGUARD	ſ	1	ı
28	L	02681	DECAL-Klokbaok	ſ	1	
29	_	00317 A	DECAL-Klokbask	1	1	
30		A 03720 B	ENGINE HOUSING-(Drive Side)	ſſ	1	
31		00234	COVER-Snep On	1 1	1	
32		A 00226 A	DRIVE CASÉ COVER	1	1	
33	I	81196	NUT-Hex (5/16'-18)	2	2	ı

HANDLES - 250 - 252 - 300



				GIT.	
NO.	PART NO.	DESCRIPTION	Ñ	El I	8
	□ A 07216	HANDLE KIT	1	1	1
1 1	A 03498	HANDLE BAR	1	•	1
2 1	58409	RING, RETAINING	1	1	1
3 1	00210 C	COVÉR, REAR HANDLE	1	1	1
4 1	00997 D	CABLE, THROTTLE	1	1 1	1
5	A 03808 A	TRIGGER, THROTTLE	1	1 1	1
5 6 7	02316	SPRING, THROTTLE	1	1	ι
7	93365 A	LOCK, THROTTLE	1	1	1
8	70263	PIN. DOWEL	1	1	1 1
9	82513	SCREW, THREAD FORM (6-19 X 1/2°)	1	1	1
10	80891	SCREW, HEX Hd (12-24 X 7/8")	1	1	ť
11	95671	PIN, THROTTLE LOCK	Ť	1	ſ
12	85020	SPRING, COMPRESSION	1	1	ſ
13	96820	SCREW, TORX (10-24 X 1/2")	1	1	l f
' {	₹ A 07214	ISOLATOR KIT	1	Ιt	1 1
14	01168	SPRING, EXTENSION	2	2	2
15	03583	RETAINER, SPRING	3	3	3
18	01813	SLEEVE, SPRING	2	2	2
17	84008	WASHER, FLAT (#12)	2	2	2
18	82582	SCREW, PAN Hd. (10-24 X 7/8")	1	1	ſ
19	70810	NUT, SQUARE (# 10-24)	1	1	ſ
20	64123	WASHER, FLAT	ſ	l t	ĺ
21	82548	SCREW, THREAD FORM (8-16 X 5/67)	B	8	6
22	02813	SPRING, EXTENSION	1	Ιi	l i
29	82548	SCREW, THREAD FORM (8-16 X 1/2")	2	2	2
24	07163	HANDLE, REAR	1	1	ſ
25	A 00228 A	COVER, DRIVE CASE	ſ	ĺ	ĺ
28	61195	NUT, HEX	2	2	2
27a	01715 1A	HSG., STARTER SIDE	_	-	1
27b	00207 1B	HSG., STARTER SIDE	1	l f	
28	A 03720 B	ENG. HSG. DRIVE SIDE	1	1	1 1
29	81261	NUT, HEX	1	1	1 1

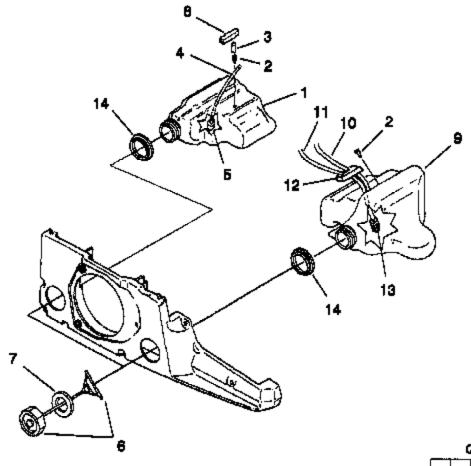
CLUTCH & CHAIN BRAKE



NO.	F	PART NO.	DESCRIPTION	CS4018	2	392	900	32
<u> </u>	A	08767	GUARD, HAND		1	1	1	
2		83203	WASHER, SELLVILLE		Ιì	1	Ιì	
3		98457	NUT - (M6)	1	١٠	ſſ.] 1	
4		98422 A	PIN	1	١٠	1	1 1	
1 6		98481	SCREW, SHOULDER	1	1	Ιí	1	
] &		01820	RING, RETAINER	1	Ιi	Ι'n	li	
8 7		98309	SPRING, COIL	1	١i	Ιi	Ιi	
1 6		98317 A	BRAKE LATCH ASSY.	1	١٠	lii	i	
ا و ا		00888 A	ADJUSTER, BRAKE	1	Ιi	Ιi	Ιi	
10	-	00690 1A	SPRING, COMPRESSION	1	١ <u>;</u> ا	1 ;	i	
I iř I		98456	PIN	ł	1	1 1	;	
12		68833	WASHER, THRUST (INNER)	ļ	ι.	Ι'	;	
13	Δ	02980	SPLINE & DRUM					
14		02989	BEARING, NEEDLE	Į	ļ	ļ	;	
15		03039	RACE, INNER				Ι'n,	
16		07341	SPROCKET RIM (.325 X 7T)	1			lil	ĺ
17		65027	WASHER, THRUST	1	ſ	1	Ι'nΙ	1
16		81255	NUT, HEX LOCK (3/8*-24)	Ιi	Ιi		ΙiΙ	;
19	- A	98286 B	BRAKE BAND ASSY	Ι'	i i	;	; ;	۱ '
20	- ^	08672	PIN, DOWEL		;	;	Hii	
20	<u> </u>	81196	NUT, HEX	2	2	2	2	2
		00226 A	COVER, DRIVE CASE	1	1	ſź		1
22 23	A	82613	,,	'		ľ	1 1	'
		01180	SCREW, THREAD FORM (#6)	1	1	ľ		
24		71177	RETAINER, BRAKE BAND	١.,]]	ľ	!	
25		B1255	NUT, HEX LOCK (3.8*-24)	1	1	- 1	ויו	1
25		65084	WASHER, THRUST			1		!
27		69423	RACE, INNER	1	1	1		1
28		64393	BEARING, NEEDLE	1		1		1
29		00998 A	SPROCKET & DRUM	1	1	£		1
30	Η.	65027	WASHER, THRUST	1	1	1	,	1
31	- {• A	00895	GLUTCH ASSY	1	1	1	1	1
32	L	98453	SPRING, CLUTCH	1	1	1	1	1
33		02661 A	LABEL, KICKBACK	Ι.	1	E	!	
34		02661	DECAL, SAFETY	<u> </u>	_1	_ <u>_</u>	1	_ 1_

252 Chain Saw UT-10732-B

FUEL & OIL TANKS



NO.	PART NO.	DESCRIPTION	C8-0780	â	a	Ř	30 30 30
1 2 3 4 5 8 7 8 9 2 6 7 0 1 1 2 3 4 1 4 1 1 1 1 1 1 1 1 1 1 1 1 1 1 1 1	A 06636 03134 03585 70310 29 A 68593 A 00904 A 02762 A 69443 A 06637 03134 A 00904 A 02762 A 70310 21 70310 36 02952 49422 D0993	OIL TANK ASSY. VALVE-Check PIN-Spirol TUBING- Rubber (7 (/4") FILTER- OII CAP- Tank (w/Retainer) GASKET-Fuel Cap FILTER- OII Tank Valve FUEL TANK ASSY. VALVE- Check CAP- Tank (w/Retainer) GASKET-Fuel Cap TUBING-Rubber (5 1/4") TUBING- Rubber (9") FILTER- Foam FILTER- Fuel SAWDUST SEAL	1111111111111	11111111112	111111111111	11111111112	1 1 1 1 1 1 1 1 1 1 1 1 1 1 1 1 1 1 1 1