
XL2S Chain Saw UT-10569 Page 1 of 8

PART NO. 17048 Printed In U.S.A. Price 35¢

parts list

HOMELITE®



XL-2S

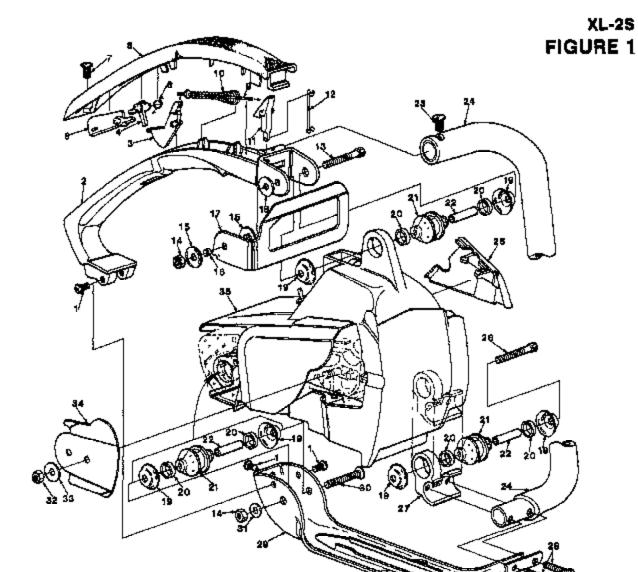
ACCESSORIES

GASKET- Oil pump body	69596
KIT- Spark arrestor (for A-69253-1 Muffler)	A-69586-B
Includes:	20525
SCREW- Self tapping (#6 x 1/4) (3)	80328
KIT- Hand guard	A-70796-A
Includes:	
SCREW	80312
SCREW- (10-32 x 5/8)	80572
WASHER- Belleville (2)	70728
SPACER	70748
TUBING- Rubber (10 ft.) (oil)	70309-99
TUBING- Rubber (10 ft.) (fuél)	70310- 9 9

TOOLS

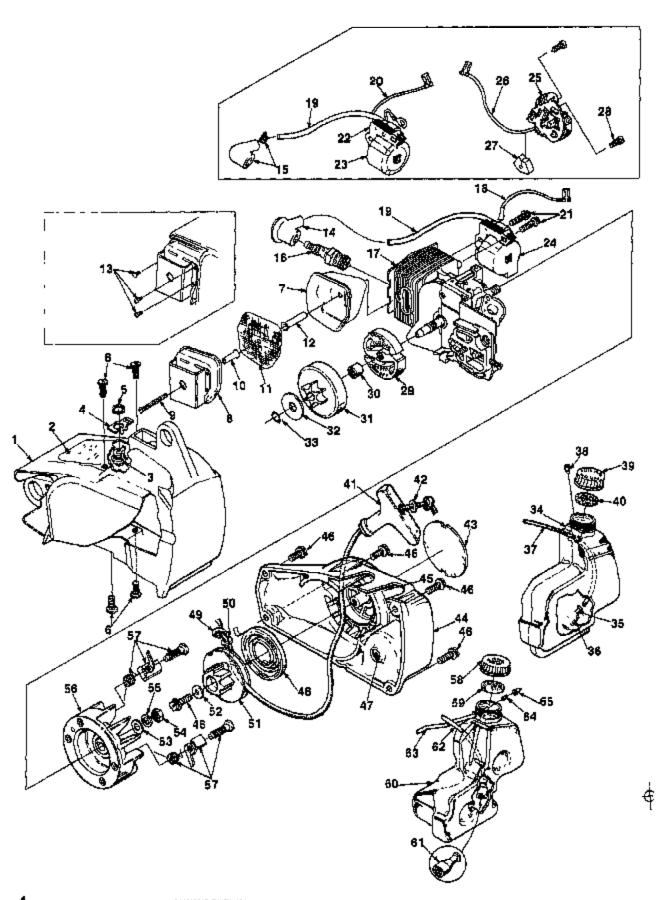
PULLER- Magneto rotor	A-24747-A
Includes:	
BOLT- 5/16-18 x 1 3/4	80288
NUT- Hex 5/16-18 (2)	81196
WRENCH- Hex soc. 5/32	
(For 10-24 screw)	22126
WRENCH- Hex soc. 9/64	
(For 8-32 screw)	23528
WRENCH- Spanner (Clutch)	A-93791
includes:	
PIN	23717-A
WRENCH- Flat (for guide bar nut)	24814
DRIVE- Check valve (HDC carb. only)	24972
PLIERS- Tru-Arc	17198
GREASE- Multi-Use	94137

XL2S Chain Saw UT-10569 Page 3 of 8



NO. DESCRIPTION	PART NO.	QTY.	NO. DESCRIPTION	PART NO.	QTY.
1 SCREW- Panind (8-32 x 3/8)	80677-2	3	20 RING- Isolator	70432	8
2 HANDLE- Throttle	70588-2	ſ	21 ISDLATOR: Vibration	7048 6-A	3
3 TRIGGER	70819	1	22 SPACER- Isolator	70493	3
4 STOP- Throttle safety	70593	1	23 SCREW- Pan washer hd		
5 LEVER- Throttle eafety	70594	1	(10-32 x 6/8)	82238	1
6 SPRING- Torsion	70591	1	24 HANDLE BAR	A-70604	1
7 SCREW- Pan hd [10-82 x 5/8)	82239	1	25 COVER- Air filter	70571	ŧ
8 COVER- Handle	70026	1	28 SCREW- Cap hax ago		
8 ROD-Throttle	A-70614	1	(10-32 k 1 3/4)	82310	ſ
10 SPRING- Throule rod	88249	1	27 BRACKET- Isolator mtg	70558-2	ſ
11 LEVER- Throttle	59107	1	28 SCREW- Hex hd		
12 ROD- Throttle	70612	i	(10-32 x 1 3/16)	80841	2
13 SCREW- Cap hex soo, hd			29 BRACE- Handle	70654-1	1
(10-32 x 2")	82321	1	30 SCREW- Paning (10-32 x 1 3/4")	62817	1
14 NUT- Hex (10-32)	81206	2	31 WASHER- Flat (10)	84008	1
15 WASHER- Belleville	70728	2	32 NUT- Guide bar (1/4-28)	81065-2	1
16 SPACER- Hand guard	70748	ī	33 WASHER- Flat	89309-1	1
17 GUARD- hand	70802-1	1	34 PLATE- Guide bar	59360	1
18 WASHER- Flat	70632	1	36 HOUSING- Engine	A-70662-B	1
19 WASHER- legister	70440-A	Ð	(see Fig. 2 for breakdown)		

XL2S Chain Saw UT-10569 Page 4 of 8



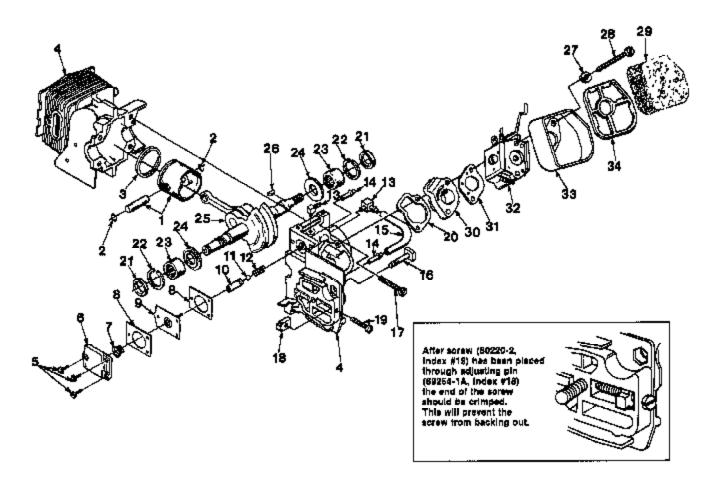
XL2S Chain Saw UT-10569 Page 5 of 8

XL-28 FIGURE 2

N		PART NO.	QTY.	NO.	DERCRIPTION		QTY,
7	HOUSING- Engine	A-70662-B	1		- Starter rope	70211	1
	includes			42 WAS	HER- Fint	84026	τ
2	PLATE- Instructions	70835	1	43 DEC	AL	70617	1
8	SWITCH- Blop (grounding)	A-63938	1		SING- Rewind starter	A-70683	1
	Includes	7000			Includes	69443	2
4	PLATE- "ON-OFF"	70834	1		FILTER- Fuel tenk velve	- Openio	•
5	NUT- Hex	72084-Af			EW- Hex washer hd	86984	
	SCREW- pan hd (10-24 x 1/2)	82 218	4		12 x 5/8)	80704	5
7	MUFFLER	A-94061-B	1		- Center locking hex (#10-32)	81206	1
	Includes			48 SPRI	ING- Rewind	69217	1
8	CAP- Muffler	A-0542B	1	49 ROP	E- Blartar (#4, 34" long)	A-83874	1
9	SDREW- (10-24 x 1 3/4)	82320	1	I	ncludes		
	SPARK ARRESTOR	A-84139	1	50 1	WASHER- Nylon	83862	1
	Includes			61 PULI	LEY- Starter	88168	1
10	SPACER	83989	1		HER- Flat	63606	1
11	SCREEN- Spark errestor	D-93991	i		HER- Flat	84085-1	1
12	SPACER	83290	i	54 NUT		81117	1
	SCREW- #4 x 260 (Note 6)	82342	9		HER- Lock	83002	1
		020-2	4		OR & STARTER PAWL	4000	
1 •	TERMINAL- Spark plug (Solid state)				d state)	A-94717	1
	(Serviced with item #16)					N-04117	'
70	TERMINAL- Spark plug (Point ignition)	A-33065	ţ		OR & STARTER PAWL	4 00007-4	1
	SPARK PLUG- Champion DJ-7J	68816-S	1		ır iBuiriau)	A-69287-A	'
17	CYLINDER & CRANKCASE (Solid state)	A-95071	1		ncludes		
	CYLINDER & CRANKCASE (Point ignition)	A-89421-B	1		Weg Tehel -TI		_
	(See Fig. 3 for breakdown)				See Note 4)	A-70286-A	2
18	LEAD- Ground (Solid state)	A- B4 721	1		- Teak od	A-70883-A	1
19	LEAD- High tension (See Note 1)	89326	1	ı	ncludes		
	LEAD- Ground (Point Ignition)	A-85051	1	59 C	BASKET- Fuel filler cap		
	SCREW- Hex w/washer (6-32 x 3/4)	82248	2	(See Note 3)	94638	1
	CORE- Corl (Point ignition)	68324	1	BO TAN	K- Oil	A-70683	1
	COIL- Ignition (Point ignition)	68323	Í		ncludes		
	RETAINER- Coil (Not Shown)	44444	'		ILTER- OIL	A-88593	1
		68325	1		UBING- Rubber	70309-24	1
54	(Point ignition)	A-94711	i		INE- Pressure	A-89366	i
	MODULE- Ignition (Solid state)	W-Salvin	•	45 6	Includes		
4 7	POINT SET- Breaker	4 00000		64	CONNECTOR- Oil line	69659-1A	1
	(Point (phytian)	A-69336	1	65		69451	1
	Includes		_	50	VALVE- Check (Duckbill)	00401	'
26	LEAD- Electrical (Point ignition)	70249	1				
	SEAL- Lead (Point ignition)	69247	1				
28	8CREW- Fit hd , (6-32 x 3/8)						
	(Point ignition)	88026	2	NOTE 1	For Solid State Ignition out wire	to 6 1/2"	
29	CLLITCH- "S" (See Note 2)	A-70961-A	1				
30	BEARING- Clutch Drum	88512	1	NOTE 2	Butaining Ring, item 33, must no		
31	SPROCKET & DRUM	A-70221-C	1		has been removed Item 33 is in	CANDED MULTI DOLL	שיפויו
32	WASHER- Thrust (Clutch)	86136	1		28 and 31		
	RING- Retaining (Ses Note 2)	98972	f	NOTE 3	Use 70826 Gasket in A-70898 &	and A-70884 ext	ernal
	TANK- Fuel	A-70582	1	.,	thread caps Use 69585 Gasket		
	(neludes				threads		• • • • • • • • • • • • • • • • • • • •
35	FILTER- Fuel	A-69928	ſ				
-	Includes		•	NOTE 4	Replacement Starter Pawl Kit,	tem #57 inctude	BB ■N
36	ELEMENT- Fult	84083	1		over sized orn. Paint, stamp or a		
37	TUBING- Rubber	70810-29	i		eized pin when installing Oversi		
38		89481	i		tightly only once if over sized p		8 80°
	VALVE- Check (Ouckbill)				tire rotor assembly must be rep	leced	
33	CAP- Fuel (Red)	A-70894-A	ş	NOTE 6	Units with separate shield requi	ma index #59 e	CHRUI
	Includes			HOTE	All new multipr oap A-96428 inc		
40	GASKET- Filler cap				·	MANAGE BILLETO ME	
	(See Note 3)	94898	1		to cap		

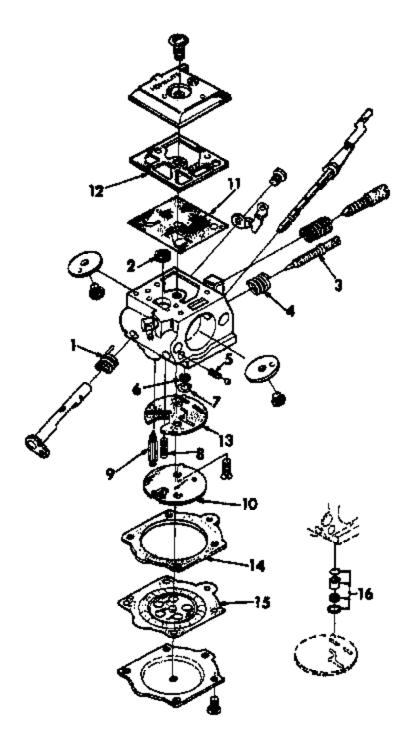
XL2S Chain Saw UT-10569 Page 6 of 8

XL-28 FIGURE 3



NQ.	DESCRIPTION	PART NO.	OTY.	NO.	DESCRIPTION	PARTING. 9	TY.
1 P!	STON & PIN	A-69398		15	LINE- Oil	70161	1
	Includes			16	BOLT- Guide bar	69195	1
2	RING- Piston retaining	85261	2	17	SCREW- Sem hex hd , 8-32 x 1	85044	4
3	PISTON RING	69312	1	18 PIN	√- Adjusting	69254-1A	1
4 CF	RANKCASE & CYLINDER	A-95071	1	19 SC	REW- Adjusting fit hd 8-32 x 1	60220-2	1
(9)	olid state)			20 GA	SKET- Intake manifold	69148	ſ
ĊF	RANKCASE & CYLINDER	A-89421-B	1	21 9E	AL	94838	2
{P:	oint ignilion)			22 SP.	ACER- Seal	89407	2
	Includes			23 BE	ARING- Needla	12530	2
	SCREW- Tapping pan			24 WA	SHER- Thrust	69083-A	2
	(Not Shown)	93932	1		ANKSHAFT- (Bolid state)	A-84712	1
5	SCREW- Pan hd , 8-32 x 3/8	6 0571	Э	ĊR	ANKSHAFT- (Point ignition)	A-70362	1
8	COVER- Oil pump	69224-10	, 1		Y- Magneto (See insert)	89250	1
7	SPRING- Oil pump	69447	1	27 WA	SHER- Lock #10	83006-1	2
Ð	GASKET- Oil pump	89244-1	2	28 3C	REW- Hex hd (10-32 x 2 1/4)	80481	2
9	PLUNGER- Oil pump	A-12356-B	1	28 EL	EMENT- Air filter	70568	1
10	BODY- Oil pump	89843-1	1	30 MA	NIFOLD- Intake	A-69378-A	1
11	BALL- Check valve	B O 051	1	31 GA	SKET- Carburetor	65016	1
12	SPRING- Check valve	68570	1	32 GA	RBURETOR- (HDC-49)	A-94054	1
13	FITTING- OII line	70204	2	33 ÇU	P- Air filter	70557	1
14	FITTING- Tubs	69833	2	34 RE	TAINER- Air filler	70666	1

XL-25



CARBURETOR

A-94054

HDC-49

REPAIR KIT (Includes: 1-15) 94061-A

GASKET/DIAPHRAGM KIT (Includes: 11-15) CHECK VALVE REPAIR KIT (#16) 70655

93901

CIRCUIT PLATE- High altitude .029 (Not shown) 94057

INLET NEEDLE (#9) 64229

XL2S Chain Saw UT-10569 Page 8 of 8



P O Box 7047

14401 Carowinds Boulevard
Charlotte, N C. 28217

