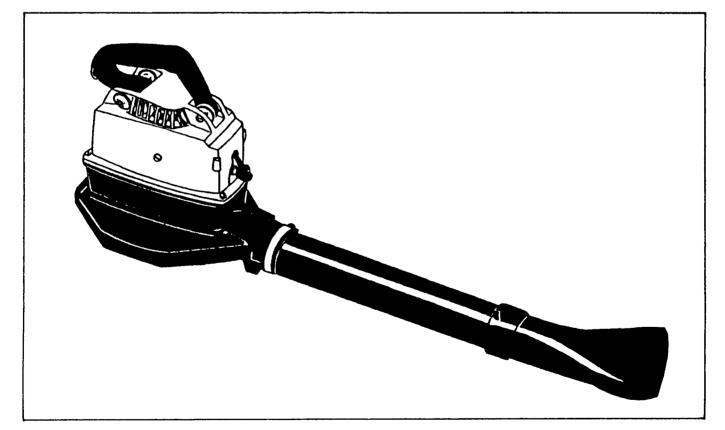


22HB 28HBV



1. 1988 Spare parts Pièces détachées

530-0673-69

Page No. 1

HUSQVARNA PARTS LIST

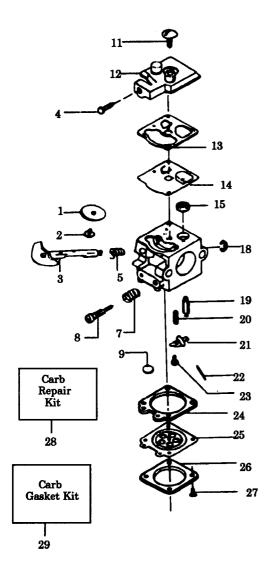
Note: Illustrations may differ from actual models due to design changes

BLOWER MODEL: 22HB BLOWER/VAC MODEL: 28HBV

A. Carburetor Assembly

Replaces

None



PART	DESCRIPTION		
NO.			
530-035197	Valve Throttle		
530-035015	Screw-Throttle Valve		
530-035132	Shaft Ass'yThrottle		
530-035156	Idle Speed Screw		
530-035138	Spring–Throttle Return		
530-035200	Spring-High Speed Mixture Needle		
530-035198	Needle-High Speed Mixture		
530-035162	 Plug-5/16 Dia. Welch 		
530-035017	Screw-Pump Cover		
530035191	Cover-Fuel Pump		
530035164	+ *Gasket-Fuel Pump		
530-035166	+ *Diaphragm–Fuel Pump		
530-035178	Screen–Fuel Inlet		
530-035007	Ring–Throttle Retainer		
530-035106	* Valve-Inlet Needle		
530-035139	 Spring-Metering Lever 		
530-035031	* Lever-Metering		
530-035028	* Pin-Metering Lever		
530-035016	 Screw-Metering Lever Pin 		
530-035151	+ *Gasket-Metering Diaphragm		
530-035014	+ *Diaphragm-Metering		
530-035003	Cover-Metering Diaphragm		
530-035021	Screw Ass'yMetering Cover		
530-035199	Kit-Carb. Kwik Repair (+ Indi-		
	cates Contents)		
530-035186	Kit-Carb. Gasket/Diaphragm		
	(*Indicates Contents)		
	NO. 530-035197 530-035015 530-035132 530-035138 530-035138 530-035200 530-035198 530-035198 530-035162 530-035162 530-035164 530-035166 530-035166 530-035166 530-035017 530-035031 530-035028 530-035028 530-035014 530-035021 530-035029 530-035021 530-035021 530-035029		

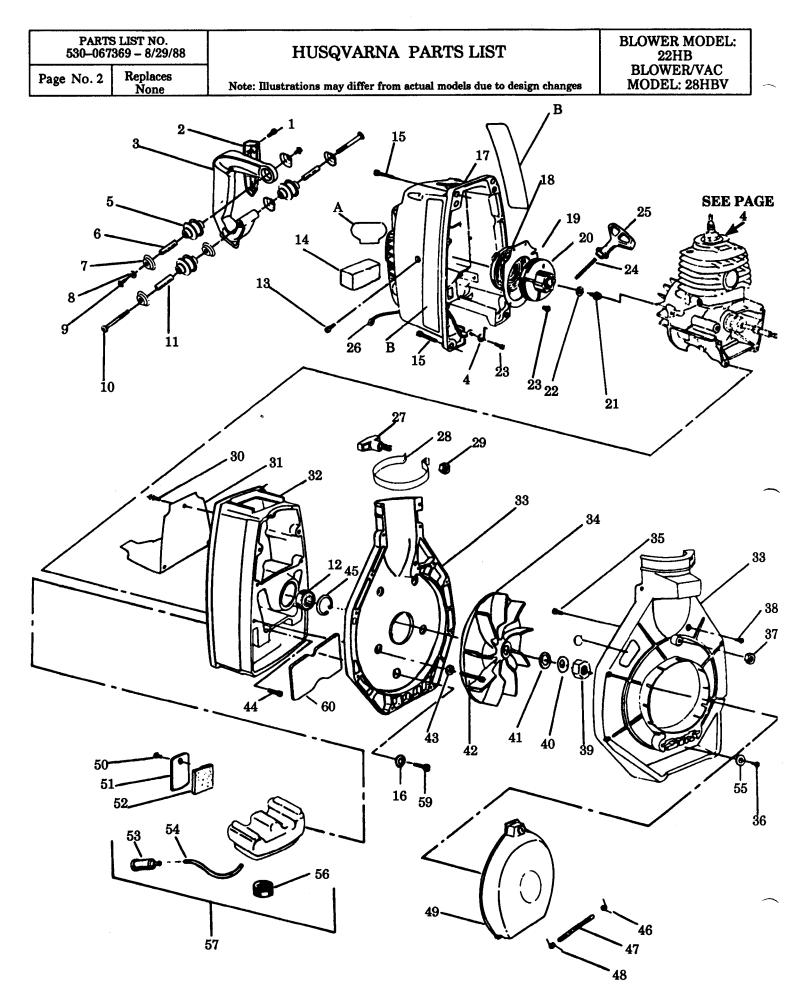
B. Blower Assembly

	KEY NO.	PART NO.	DESCRIPTION
	1	530-069271	Blower Tube Kit
	Not Shown	- 530-067366 530-067367	Operator's Manual Model 22HB Model 28HBV
1			

175

All repairs, adjustments

All repairs, adjustments and maintenance not described in the Operator's Manual must be performed by qualified service personnel.



PARTS LIST NO. 530-067369 - 8/29/88

Page No. 3

Replaces

None

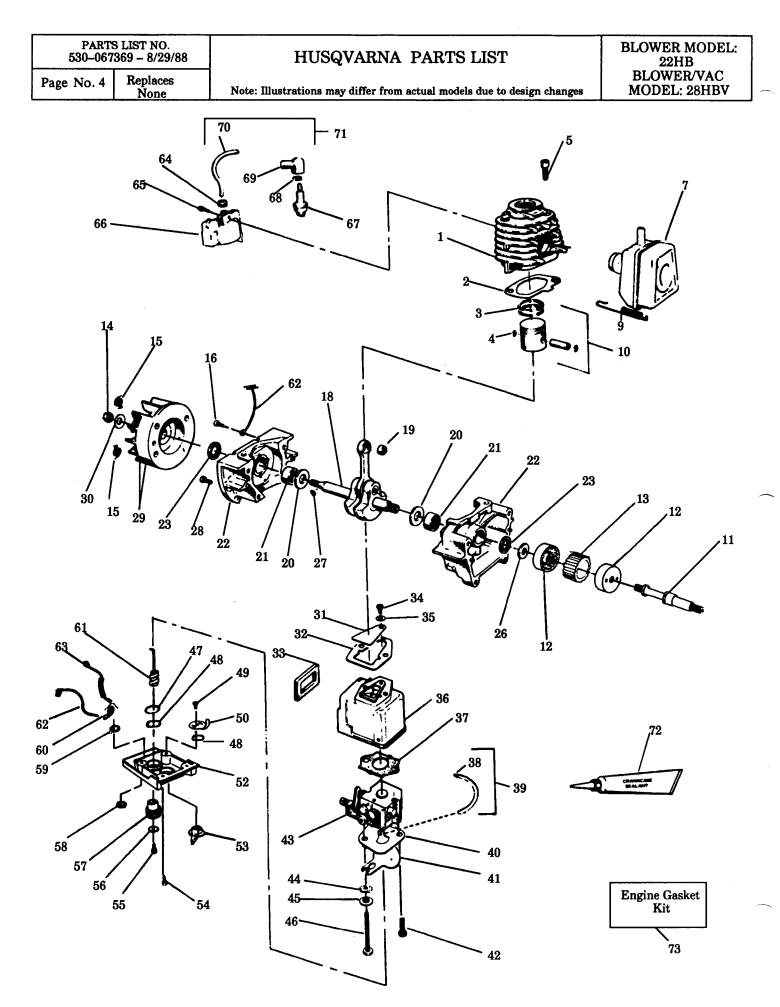
HUSQVARNA PARTS LIST

Note: Illustrations may differ from actual models due to design changes

BLOWER MODEL: 22HB BLOWER/VAC MODEL: 28HBV

KEY NO.	PART NO.	DESCRIPTION	KEY NO.	PART NO.	DESCRIPTION
$1 \\ 2 \\ 3 \\ 4 \\ 5 \\ 6 \\ 7 \\ 8 \\ 9 \\ 10 \\ 11 \\ 12 \\ 13 \\ 14 \\ 15 \\ 16 \\ 17 \\ 18 \\ 19 \\ 20 \\ 21 \\ 22 \\ 23 \\ 24 \\ 25 \\ 26 \\ 27 \\ 28 \\ 29 \\ 30 \\$	530-015635 530-094212 530-027157 530-026994 530-015343 530-015629 530-015628 530-015561 530-015561 530-015342 530-015700 530-024371 530-015123 530-024371 530-015123 530-026780 530-026780 530-026780 530-015123 530-015123 530-01544 530-015544 530-015544 530-069232 530-026735 530-027175 530-026735 530-027175 530-026735 530-027175 530-015197 530-015636	Screw Handle Cover Handle Ass'y. Static Ground Wire Handle Isolator Isolator Spacer (Front) Isolator Cup Washer Screw Screw Air Filter Screw Washer Fan Housing Starter Pulley Spring Air Baffle Pulley Replacement Kit Screw Washer Screw Rope Kit Starter Rope Handle Ground Wire "T" Handle Kit Blower Tube Clamp Nut Screw	31 32 33 34 35 36 37 38 39 40 41 42 43 44 45 46 47 48 49 50 51 52 53 54 55 56 57 59 60 Decals B C	530-026776 530-010824* 530-094215 530-01561 530-015495 530-015495 530-01543 530-01564 530-01564 530-015626 530-015682 530-015682 530-015682 530-015687 530-015672 530-015672 530-015672 530-015637 530-015637 530-015637 530-015637 530-015637 530-015683 530-01582 530-010897 530-01582 530-01582 530-01583 530-015683 530-015683 530-029034 - 530-029031 530-029032 530-027334	Heat Deflector Shroud (Incl. #12 & 45) Blower Hsg. Kit (Incl. #36, 46–49,55, & Vac. Tubes) Impeller Screw Screw Nut Screw Nut Washer Screw Washer Screw Shroud Bearing Retainer Spring-Tension (Right) Pivot Pin Spring-Tension (Left) Inlet Door Ass'y. Screw Fuel Tank Retainer Fuel Tank Retainer Fuel Tank Cushion Fuel Pick-Up Ass'y Line Kit Washer Fuel Cap Ass'y. (Incl. O-Ring) Fuel Tank Ass'y. (Incl. #53,54 & 56) Screw Fuel Tank Shield Instruction Decal Fan Housing Decal (Left & Right) Model 22HB Model 28HBV Blower/Vac Warning Decal

* When removing or installing the bearing (#32091), the area of the shroud (#10824) receiving the bearing must be heated to approximately 300°F. to avoid damaging the shroud.



PARTS LIST NO. 530-067369 - 8/29/88

Page No. 5

Replaces None

HUSQVARNA PARTS LIST

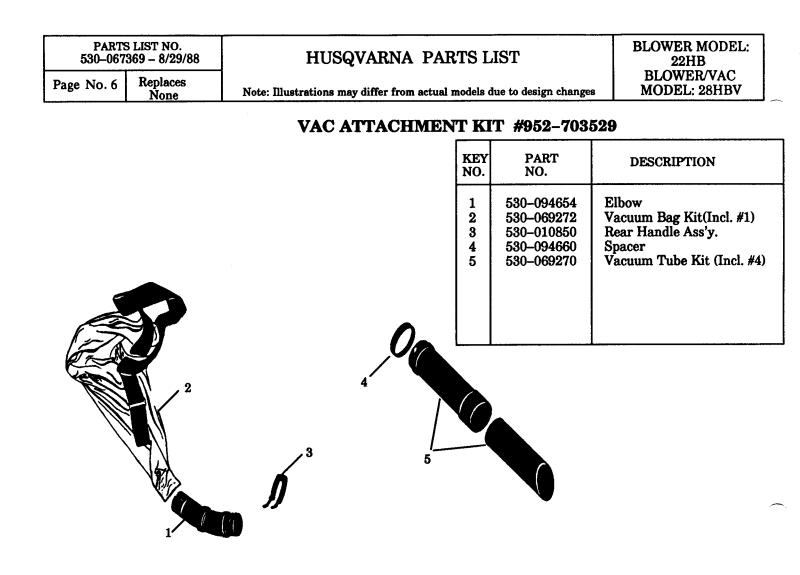
Note: Illustrations may differ from actual models due to design changes

BLOWER MODEL: 22HB BLOWER/VAC MODEL: 28HBV

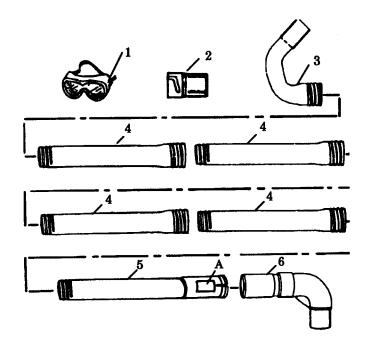
KEY	PART		KEY	PART	
NO.	NO.	DESCRIPTION	NO.	NO.	DESCRIPTION
1	_	Cylinder	36	530-026818	Carburetor Case
	530-012168	Model 22HB	37	* 530-019157	Carburetor Gasket
	530-012192	Model 28HBV	38	530-026981	Fuel Line Fitting
2	*530-019111	Cylinder Gasket	39	530-010875	Fuel Line & Fitting Ass'y.
3	-	Piston Ring	40	530-026797	Choke Guide Plate
	530-026413	Model 22HB	41	530-026772	Choke Shutter
	530-026681	Model 28HBV	42	530-015674	Screw
4	530-015162	Wrist Pin Retainer	43	530-035196	Carburetor
5	530-015 239	Screw	44	530-015254	Wave Washer
7	530-069245	Muffler Ass'y.	45	530-015673	Spacer
9	530-024903	Muffler Attachment Spring	46	530-015630	Screw
10	-	Piston Kit (Incl. #3,4 & Pin)	47	530-015654	Retaining Ring
	530-010753	Model 22HB	48	530-015147	Wave Washer
	530-069203	Model 28HBV	49	530-015407	Screw
11	530-069242	Shaft Kit	50	530-026773	Choke Actuator
12	530-012145	Shaft Coupling	52	530-026764	Carb. Case Cover
13	530-094243	Plastic Coupling	53	530-023807	Choke Knob
14	530-626605	Flywheel Nut	54	530-015675	Screw
15	530-023817	Starter Dog Spring	55	530-015660	Screw
16	530-015004	Screw	56	530-015123	Washer
18	-	Crankshaft & Rod Ass'y.	57	530-015614	Throttle Knob
	530-027273	Model 22HB	58	530-023575	Grounding Switch Nut
	530-010853	Model 28HBV	59	530-024569	Washer
19	530-032092	Piston Pin Bearing Model 28HBV Only	60	530-069204	Toggle Switch Kit (Incl. #58 & 59)
20	530-015351	Washer	61	530-026771	Throttle Wire Ass'y.
21	530-032029	Crankshaft Bearing	62	530-026951	Ignition Wire
22	530-010757	Crankcase Ass'y. (Incl.	63	530026829	Ground Wire
		#21, 23 & 28)	64	530-024435	Plug Wire Grommet
23	*530-019059	Crankcase Seal	65	530-015128	Screw
26	530-001717	Coupling Washer	66	530-039124	Ignition Module
27	530-015126	Flywheel Key	67	530-030058	Spark Plug (RCJ-8)
28	530-015168	Screw	68	530-003933	Spark Plug Lead Connector
29	530-039111	Flywheel Ass'y.	69	530-003934	Spark Plug Boot
30	530-015127	Flywheel Washer	70	530-039082	High Tension Lead Wire
31	530-024438	Reed Valve	71	530-039103	High Tension Lead Ass'y.
32	*530-019108	Carburetor Case to Crank-			(Incl. #68,69 & 70)
	+590 010105	case Gasket	72	530-030054	Crankcase Sealant (Not Sup- plied With Unit)
33	*530-019105	Carburetor Case Seal	73	530-069219	Engine Gasket Kit(*Indicates
34 35	530-015241 530-023367	Screw Washer	10	000-009419	Contents)

*Indicates Engine Gasket Kit Contents

~~



GUTTER ATTACHMENT KIT #952-703530



1 530–062003 Goggles 2 530–351416 Coupler 3 530–094426 Nozzle 4 530–094425 Extension Tube 5 530–094424 Pivot Tube 6 530–094518 Elbow	KEY NO.	DESCRIPTION
A 530-029036 Warning Decal	3 4 5 6	Coupler Nozzle Extension Tube Pivot Tube Elbow