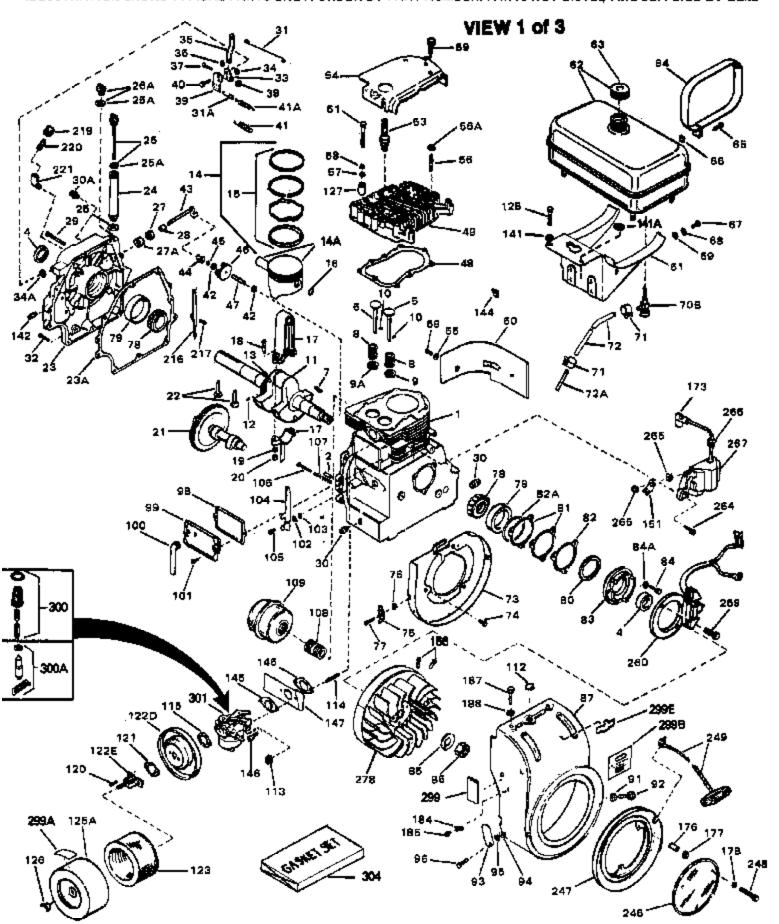
ILLUSTRATION SHOWS TYPICAL PARTS ONLY, ORDER BY PART NUMBER, PARTS NOT LISTED ARE SUPPLIED BY DEAL

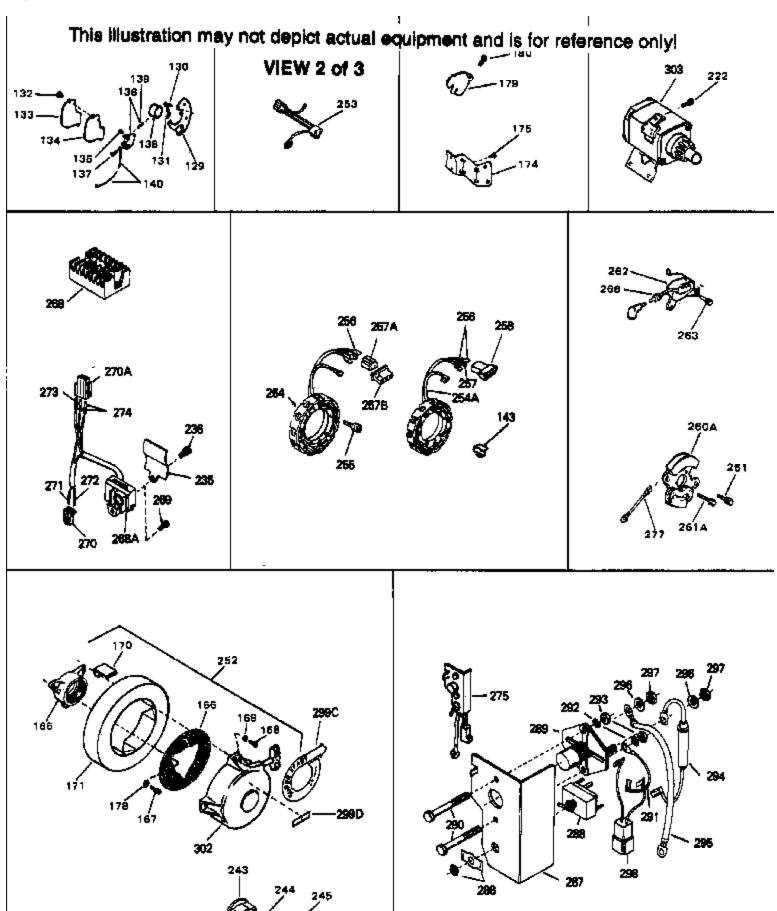


Ref #	Part Number Qt	
1		Cylinder (Incl. 2, 4, 30 & 47) (3-1/2 " Bore)
2	27652	Pin, Dowel
4	31950	Seal, Oil
	31940	Intake Valve (Std.)
	31941	Intake Valve (1/32" OS) (Incl. 9)
	31942	Exhaust Valve (Std.)
	31943	Exhaust Valve (1/32" OS) (Incl. 9)
	650592	Key, Flywheel
	31944	Spring, Valve
	31946	Cap, Lower valve spring (1/32" OS)
	31945	Cap, Lower valve spring (1732 CG)
	31945	Cap, Lower valve spring (Std.)
	31946	Cap, Lower valve spring (Old.) Cap, Lower valve spring (1/32" OS)
	20810	
	33420B	Pin, Valve spring retainer
	29783	Crankshaft (Incl. 12, 13, 78 & 79)
	31931	Pin, Crankshaft gear
		Gear, Crankshaft Pioton, Pin & Ping Set (Std.) (3.1/2" Pare)
	34511	Piston, Pin & Ring Set (Std.) (3-1/2" Bore)
	34512	Piston, Pin & Ring Set (.010" OS)
	34513	Piston, Pin & Ring Set (.020" OS)
	34524	Piston, Pin & Ring Set (.030" OS)
	34525	Piston, Pin & Ring Set (.040" OS)
	32238B	Piston & Pin Ass'y. (Std.)(Incl.16)(3 -1/2")
	32239B	Piston & Pin Ass'y. (.010" OS) (Incl. 16)
	32240B	Piston & Pin Ass'y. (.020" OS) (Incl. 16)
	32621B	Piston & Pin Ass'y. (.030" OS) (Incl. 16)
	32622B	Piston & Pin Ass'y. (.040" OS) (Incl. 16)
	32241	Ring Set (Std.) (3-1/2" Bore)
	32242	Ring Set (.010" OS)
	32243	Ring Set (.020" OS)
	32625	Ring Set (.030" OS)
15	32626	Ring Set (.040" OS)
	32336	Re-Ringing Set, Piston
16	31919	Ring, Piston pin retaining
	33093A	Connecting Rod Ass'y.(Std.)(Incl.18, 19 & 20)
17	34383	Connecting Rod Assy.(.010" US)(Incl.1 8,19,20)
17	34384	Connecting Rod Assy.(.020" US)(Incl.1 8,19,20)
18	32077	Bolt, Connecting rod
19	26073	Washer, Connecting rod
20	28264	Nut Assy., Lock
21	32150	Camshaft (MCR)
22	31939	Lifter, Valve
23	32816	Cylinder Cover (Incl.4,25,26A,28,30,3 4 & 43)
	31956A	* Gasket, Cylinder cover
	29673	* Gasket, Oil fill
	33069	Dipstick (Incl. 25A)
	32426	Spacer, Governor rod
	650588	Screw, 1/4-20 x 2"
	31927	Oil Drain Plug
	31968	Link, Governor
	650451	Screw, 1/4-20 x 1"
	31964	Clamp, Governor lever
	29193	Ring, Retaining
	31963	Lever, Governor adjusting
	650518	Lockwasher
	650544	Screw, 10-24 x 7/8"
	7975	Nut, 10-24 x 7/8
		·
39	31965	Plate, Governor spring

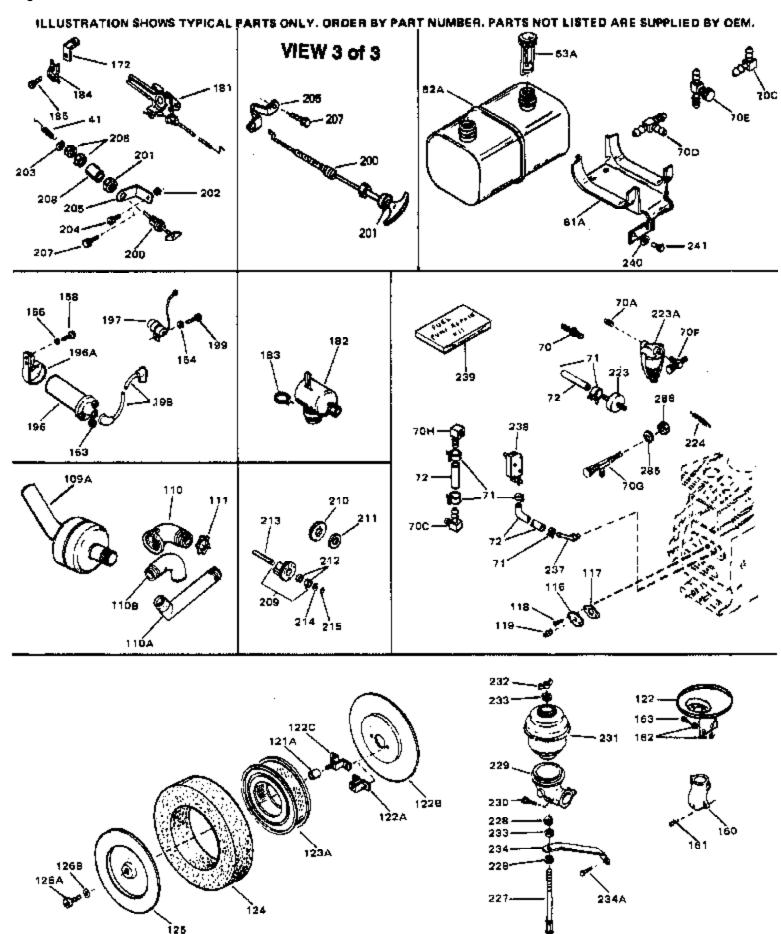
Dof #	Dort Number	Description
	Part Number Qty	
	30312	Screw, 10-32 x 1/2"
	31967	Spring, Governor
	30590A	Washer, Flat
	32425	Rod Assy., Governor
	31948	Spool, Governor
	29193	Ring, Retaining
	31947	Gear Assy., Governor
	31930	Shaft, Mechanical Governor
	32246A	* Gasket, Cylinder head
	33034	Head, Cylinder
	650694A	Screw, 5/16-18 x 2" (Use as required)
	650711	Screw, 5/16-18 x 1-5/8" (Use as requi red)
	650628A	Screw, 5/16-18 x 2-3/8" (Use as requi red)
	650695A	Screw, 5/16-18 x 2-1/4" (Use as requi red)
51	650714	Screw, 5/16-18 x 1-5/8" (Use as requi red)
	650697A	Screw, 5/16-18 x 2-1/2" (Use as requi red)
	650692	Screw, 5/16-18 x 1-3/4" (Use as requi red)
51	650603	Screw, 5/16-18 x 5/8" (Use as require d)
53	33636	Resistor Spark Plug (RJ-8C)
53	34251	Resistor Spark Plug (RJ-17LM)
54	33035	Cover, Cylinder head
55	28537	Washer, Plain
57	650691	Washer, Flat (Use as required)
58	650690	Washer, Belleville (Use as required)
58	8274	Washer, Lock (Use as required)
59	650128	Screw, 10-24 x 1/2"
60	31976	Extension, Blower housing
61	31978	Bracket, Fuel tank
63	410144B	Fuel Cap (White Plastic)(Std.)(As req uired)
63	34210	Fuel Cap (Red Plastic) (Spurt resistant, High profile) (Use as
		required)
64	31979	
	650451	Strap, Fuel tank Screw, 1/4-20 x 1"
	650456	
	650517	Nut, Flange whiz-lock, 1/4-20
	650561	Screw, 1/4-20 x 27/32" (Use as requir ed) Screw, 1/4-20 x 5/8" (Use as required)
	30063	Screw, 1/4-20 x 3/6 (Use as required) Screw, 1/4-20 x 1/2" (Use as required)
		Screw, 5/16-18 x 7/8" (Use as required)
	792028	
	29683 26460	Strainer & Shut-off, Fuel
		Clamp, Fuel line (Use as required)
	30705 30962	Fuel Line (Braided) (16") (Use as required)
		Fuel Line (Braided) (32") (Use as required)
	30965	Fuel Line (Braided) (48") (Use as required)
	29774	Fuel Line (Braided) (8.25") (Use as r equired)
	31975	Baffle, Blower housing
	650561	Screw, 1/4-20 x 5/8"
	33356 38545	Terminal Crommet Plastic
	28545 650760	Grommet, Plastic
	650760	Screw, 8-32 x 3/8"
	31932	Bearing, Tapered roller
	31928	Cup, Bearing
80	32031	Spacer, Steel (.010" thick) NOTE: Determine the gap
		between the cover and the machined surface on the cylinder
		which can be from .001"up to .007" in which case no shim
		gaskets will be required. Use of gasket must be limited to a
		combined total of .010" thick. Steel spacersmust be used
		as required

betweer which c	et, Shim (.004/.005 thick) NOTE: Determine the gap en the cover and the machined surface on the cylinder can be from .001"up to .007" in which case no shim s will be required. Use of gasket must be limited to a
	ned total of .010" thick. Steel spacersmust be used
betweer which c gaskets	ng et, Shim (.005/.007 thick) NOTE: Determine the gap en the cover and the machined surface on the cylinder can be from .001"up to .007" in which case no shim s will be required. Use of gasket must be limited to a ned total of .010" thick. Steel spacersmust be used
and the .001"up required	Cylinder NOTE: Determine the gap between the cover emachined surface on the cylinder which can be from to .007" in which case no shim gaskets will be ed. Use of gasket must be limited to a combined total "thick. Steel spacersmust be used as required to the contract of t
84 650668 85 650666 Washer 86 650594 Nut, Fly 87 33037 Blower 91 8274 92 650595 Screw, 93 32039 Switch, 94 650890 Washer 95 26073 Washer 98 31958 99 31957 Breathe 100 35350 Tube, B 101 650128 Screw, 102 28558 Washer 103 31966 Bushing 104 31984A Lever, 105 650597 Screw, 106 650591 Screw, 107 33099 Spring 109 32043B Muffler 112 33038 Plug, Bi 113 29752 Nut & L 114 650587 Stud, 115 27272 Screw, 120 650399 Screw, 121 30767 Spacer, 122D 32378 Bracket 122E 32376 Bracket 1226 650513 Nut, Will 128 650713 Screw, 126 650513 Screw, 127 Spacer, 128 650713 Screw, 128 650719	ywheel, 3/4-16 ' Housing er, Lock 5/16-24 x 3/8" , Stop er, Shakeproof er, Flat 5/16-24 x 9/16" eet, Breather er Assy. Breather 10-24 x 1/2" er, Wave g, Control lever Control 10-24 x 5/8" 10-24 x 2" Button (Use as required) Lockwasher Assy. Carburetor eet, Air cleaner et, Air cleaner et, Air cleaner Air cleaner Air cleaner Air cleaner

Ref #	Part Number	Qty	Description
145	31960		* Gasket, Carburetor
147	31959		Baffle, Air
156	730201		Trigger Pin Kit (Use as required)
173	610118		Cover, Spark plug (Use as required)
176	31992		Spacer, Screen
177	8345		Washer, 1/4 plain (Use as required)
178	27070		Washer, Lock 1/4 E.T. (Use as require d)
178	650675		Washer, Flat 1/4 (Use as required)
184	27793		Clip, Conduit
185	28942		Screw, 10-32 x 3/8"
187	650713		Screw, 5/16-18 x 5/8"
188	26073		Washer, Flat
246	33776		Screen, Starter pulley
247	31980		Pulley, Starter
248	650680		Screw, 1/4-20 x 1-1/2"
249	32046		Rope Assy., Starter (Use as required)
266	610750		Grommet, Lead wire
278	610758		Flywheel
299B	550223		Decal, Name
299B	32676		Decal, Solid State
299A	31752		Decal, Air cleaner
299	34346		Decal, Instruction
300	32255A		Valve, Seat, Spring & Gasket Assy.
301	631533		Carburetor (Incl. 145) (Refer to Division 5, Section A, page 94 for breakdown)
304	33237A		* Gasket Set (Incl. items marked *)



Ref #	Part Number	Qty	Description
178	27070		Washer, Lock 1/4 E.T. (Use as require d)
178	650675		Washer, Flat 1/4 (Use as required)
180	650701		Screw, 8-18 x 7/16" (Use as required)
222	792028		Screw, 5/16-18 x 7/8" (Use w/32817 st r.motor)
222	650781		Screw,5/16-18 x 11/16"(Use w/33835 st r.motor)
235	34276		Plate, Cover (Use as required to cover regulator mounting
			hole in blower housing)
236	650736		Screw, 10-16 x 3/8" (Use as required)
252	730134		Rewind Starter Kit (Incl. 165, 166, 167, 168, 169 & 291) (Use
			as required)
253	33018		Harness Assy., Adapter (Use as requir ed)
257B	610824		Flat Connector (Female terminals) (As req.)
260A	610759		Solid State Magneto
261	650489		Screw, 1/4-20 x 5/8"
261A	650669		Screw, 5/16-18 x 1-1/4"
262	610760		Solid State Transformer Ass'y.(Incl.1 73,266)
263	650561		Screw, 1/4-20 x 5/8"
266	610750		Grommet, Lead wire
275	730198		Starter Switch Kit(Incl. 287-298) (As req.)
277	30831		Ground Wire (Incl. 75)



Ref #	Part Number C	Oty Description
41	31967	Spring, Governor
62A	31977	Fuel Tank (Incl. 63)
70	29634	Fitting, Fuel line
71	26460	Clamp, Fuel line (Use as required)
72	30705	Fuel Line (Braided) (16") (Use as req uired)
72	30962	Fuel Line (Braided) (32") (Use as req uired)
72	30965	Fuel Line (Braided) (48") (Use as req uired)
72	29774	Fuel Line (Braided) (8.25") (Use as r equired)
110A	32585	55 Degree Exhaust Elbow
111	650590	Nut, Conduit
119	28534	Pipe Plug, 1/8-27 (Use as required)
119	9556	Plug, Pipe, 1/8-27 (Use as required)
123A	32008	Element, Air cleaner
184	27793	Clip, Conduit
185	28942	Screw, 10-32 x 3/8"