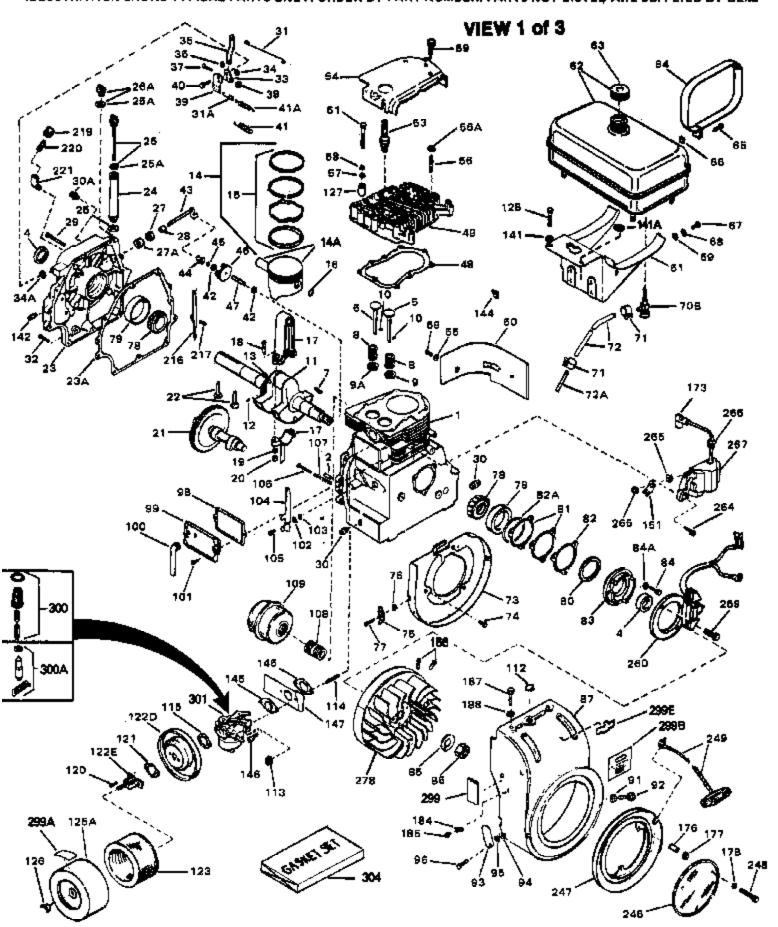
## ILLUSTRATION SHOWS TYPICAL PARTS ONLY, ORDER BY PART NUMBER, PARTS NOT LISTED ARE SUPPLIED BY DEM.

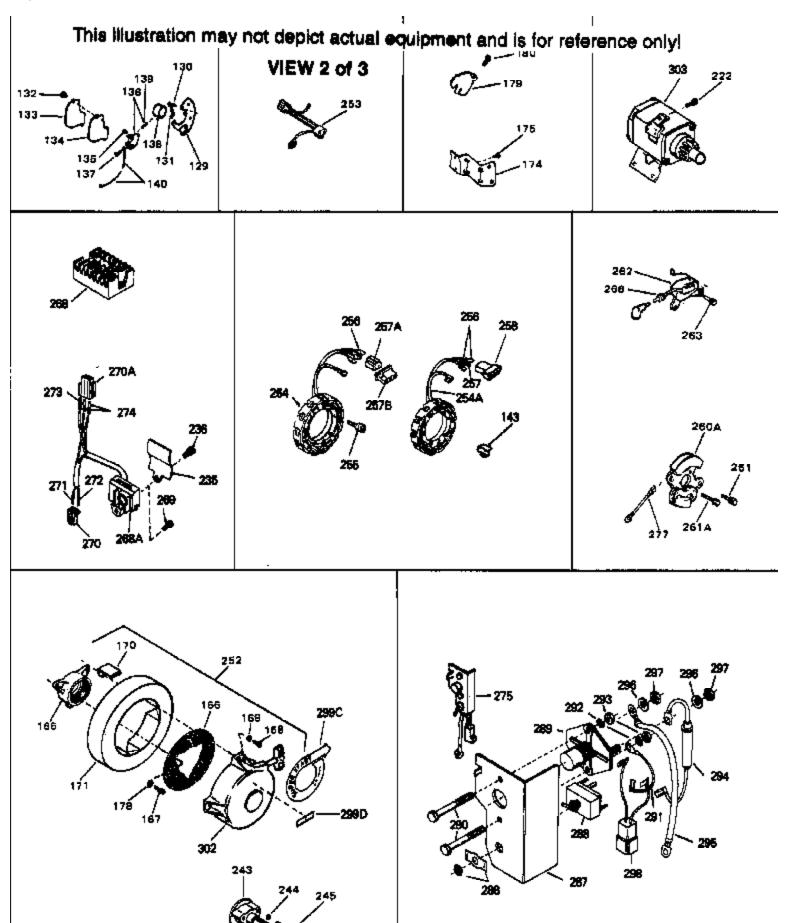


Ref # Part Numbe	r Otv	Description
1 33042		Cylinder (Incl. 2, 4, 30 & 47) (3-1/2 " Bore)
2 27652		Pin, Dowel
4 31950		Seal, Oil
5 31940		Intake Valve (Std.)
5 31941		Intake Valve (1/32" OS) (Incl. 9)
6 31942		Exhaust Valve (Std.)
6 31943		Exhaust Valve (1/32" OS) (Incl. 9)
7 650592		Key, Flywheel
8 31944		Spring, Valve
9A 31945		Cap, Lower valve spring (Std.)
9A 31946		Cap, Lower valve spring (1/32" OS)
9 31946		Cap, Lower valve spring (1/32" OS)
9 31945		Cap, Lower valve spring (Std.)
10 20810		Pin, Valve spring retainer
11 33390B		Crankshaft (Incl. 12, 13, 78 & 79)
12 29783		Pin, Crankshaft gear
13 31931		Gear, Crankshaft
14A 32238B		Piston & Pin Ass'y. (Std.)(Incl.16)(3 -1/2")
14A 32239B		Piston & Pin Ass'y. (.010" OS) (Incl. 16)
14A 32240B		Piston & Pin Ass'y. (.020" OS) (Incl. 16)
14A 32621B		Piston & Pin Ass'y. (.030" OS) (Incl. 16)
14A 32622B		Piston & Pin Ass'y. (.040" OS) (Incl. 16)
14 34511		Piston, Pin & Ring Set (Std.) (3-1/2" Bore)
14 34511		Piston, Pin & Ring Set (3td.) (3-1/2 Bore)
		g ,
14 34513		Piston, Pin & Ring Set (.020" OS)
14 34524		Piston, Pin & Ring Set (.030" OS)
14 34525		Piston, Pin & Ring Set (.040" OS)
15 32241		Ring Set (Std.) (3-1/2" Bore)
15 32242		Ring Set (.010" OS)
15 32243		Ring Set (.020" OS)
15 32625		Ring Set (.030" OS)
15 32626		Ring Set (.040" OS)
15 32336		Re-Ringing Set, Piston
16 31919		Ring, Piston pin retaining
17 33093A		Connecting Rod Ass'y.(Std.)(Incl.18, 19 & 20)
17 34383		Connecting Rod Assy.(.010" US)(Incl.1 8,19,20)
17 34384		Connecting Rod Assy.(.020" US)(Incl.1 8,19,20)
18 32077		Bolt, Connecting rod
19 26073		Washer, Connecting rod
20 28264		Nut Assy., Lock
21 32150		Camshaft (MCR)
22 31939		Lifter, Valve
23A 31956A		* Gasket, Cylinder cover
23 32580A		Cover, Cylinder (Incl. 4, 28, 30, 34, & 43)
24 33893A		Oil Fill Tube
25A 33590		"O" Ring
26 33984A		Dipstick (Incl. 25A)
28 32426		Spacer, Governor rod
29 650588		Screw, 1/4-20 x 2"
31 31968		Link, Governor
32 650451		Screw, 1/4-20 x 1"
33 31964 34 30103		Clamp, Governor lever
34 29193 35 34063		Ring, Retaining
35 31963 30 050540		Lever, Governor adjusting
36 650518		Lockwasher
37 650544		Screw, 10-24 x 7/8"
38 7975		Nut, 10-24
39 31965		Plate, Governor spring

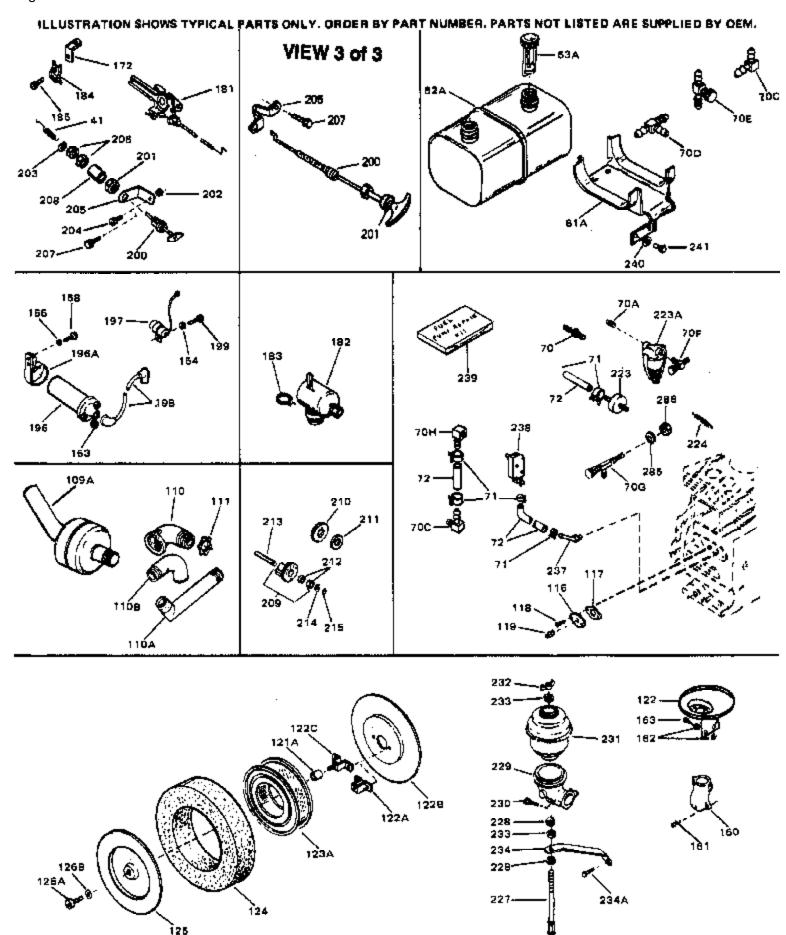
Ref #	Part Number	Qty	Description
	30312		Screw, 10-32 x 1/2"
	31967		Spring, Governor
42	30590A		Washer, Flat
	32425		Rod Assy., Governor
	31948		Spool, Governor
	29193		Ring, Retaining
	31947		Gear Assy., Governor
	31930		Shaft, Mechanical Governor
48	32246A		* Gasket, Cylinder head
	33034		Head, Cylinder
51	650694A		Screw, 5/16-18 x 2" (Use as required)
51	650711		Screw, 5/16-18 x 1-5/8" (Use as required)
	650628A		Screw, 5/16-18 x 2-3/8" (Use as requi red)
	650695A		Screw, 5/16-18 x 2-1/4" (Use as requi red)
	650714		Screw, 5/16-18 x 1-5/8" (Use as requi red)
	650697A		Screw, 5/16-18 x 2-1/2" (Use as requi red)
	650692		Screw, 5/16-18 x 1-3/4" (Use as requi red)
	650603		Screw, 5/16-18 x 5/8" (Use as require d)
	33636		Resistor Spark Plug (RJ-8C)
	34251		Resistor Spark Plug (RJ-17LM)
	33035		Cover, Cylinder head
	28537		Washer, Plain
	650691		Washer, Flat (Use as required)
	650690		Washer, Belleville (Use as required)
	8274		Washer, Lock (Use as required)
	650128		Screw, 10-24 x 1/2"
	31976		Extension, Blower housing
	410144B		Fuel Cap (White Plastic)(Std.)(As req uired)
	34210		Fuel Cap (Red Plastic) (Spurt resistant, High profile) (Use as
			required)
67	650517		Screw, 1/4-20 x 27/32" (Use as requir ed)
	650561		Screw, 1/4-20 x 5/8" (Use as required )
	30063		Screw, 1/4-20 x 1/2" (Use as required )
	792028		Screw, 5/16-18 x 7/8" (Use as require d)
	26460		Clamp, Fuel line (Use as required)
	29774		Fuel Line (Braided) (8.25") (Use as r equired)
	30705		Fuel Line (Braided) (16") (Use as req uired)
	30962		Fuel Line (Braided) (32") (Use as req uired)
	30965		Fuel Line (Braided) (48") (Use as req uired)
	31975		Baffle, Blower housing
	650561		Screw, 1/4-20 x 5/8"
	28545		Grommet, Plastic
	650760		Screw, 8-32 x 3/8"
	31932		Bearing, Tapered roller
	31928		Cup, Bearing
	32031		Spacer, Steel (.010" thick) NOTE: Determine the gap
00	<del></del>		between the cover and the machined surface on the cylinder
			which can be from .001"up to .007" in which case no shim
			gaskets will be required. Use of gasket must be limited to a
			combined total of .010" thick. Steel spacersmust be used
			as required

	Part Number 31971	Qty	Description  * Gasket, Shim (.004/.005 thick) NOTE: Determine the gap between the cover and the machined surface on the cylinder which can be from .001"up to .007" in which case no shim gaskets will be required. Use of gasket must be limited to a combined total of .010" thick. Steel spacersmust be used as req
	32599 31972		"O" Ring * Gasket, Shim (.005/.007 thick) NOTE: Determine the gap between the cover and the machined surface on the cylinder which can be from .001"up to .007" in which case no shim gaskets will be required. Use of gasket must be limited to a combined total of .010" thick. Steel spacersmust be used as req
83	32577		Cover, Cylinder NOTE: Determine the gap between the cover and the machined surface on the cylinder which can be from .001"up to .007" in which case no shim gaskets will be required. Use of gasket must be limited to a combined total of .010" thick. Steel spacersmust be used as required to eliminat
84 85 86 87 91 92 95 96 98 99 100 101 102 103 104 105 106 107 112 115 120 121 126 128 128 128 141A 141 145 146 147 151	650679 792028 650666 650594 33041 8274 650595 8274 650595 31958 31957 35350 650128 28558 31966 31984A 650597 650591 33099 33038 27272 650399 30767 650513 650713 650429 792028 8274 26073 33263 650451 34061 610908 730201 610118 31992		Lockwasher, 5/16" (Use as required) Screw, 5/16-18 x 7/8" Washer, Lock Nut, Flywheel, 3/4-16 Blower Housing Washer, Lock Screw, 5/16-24 x 3/8" Washer, Lock Screw, 5/16-24 x 3/8" Washer, Lock Screw, 5/16-24 x 3/8" * Gasket, Breather Breather Assy. Tube, Breather Screw, 10-24 x 1/2" Washer, Wave Bushing, Control lever Lever, Control Screw, 10-24 x 5/8" Screw, 10-24 x 2" Spring Plug, Button (Use as required) * Gasket, Air cleaner Screw, 10-32 x 5/8" Spacer, Air cleaner Nut, Wing Screw, 5/16-18 x 5/8" (Use as require d) Screw, 5/16-18 x 7/8" (Use as require d) Lockwasher, Split (Use as required) Washer, Flat (Use as required) * Gasket, Carburetor Screw, 1/4-20 x 1" Baffle, Air Terminal, Female Trigger Pin Kit (Use as required) Cover, Spark plug (Use as required) Spacer, Screen
	8345		Washer, 1/4 plain (Use as required)

Ref #	Part Number	Qty Description
178	27070	Washer, Lock 1/4 E.T. (Use as require d)
178	650675	Washer, Flat 1/4 (Use as required)
184	27793	Clip, Conduit
185	28942	Screw, 10-32 x 3/8"
187	650713	Screw, 5/16-18 x 5/8"
188	26073	Washer, Flat
219	32154	Cap, Pipe
220	32438	Nipple, Pipe
246	33776	Screen, Starter pulley
247	31980	Pulley, Starter
248	650680	Screw, 1/4-20 x 1-1/2"
249	32046	Rope Assy., Starter (Use as required)
259	650399	Screw, 10-32 x 5/8"
260	610965	Solid State Stator Plate Ass'y.
	650661	Screw, 1/4-20 x 3/4"
265	610408	Nut, Hex
266	610750	Grommet, Lead wire
267	610906	Solid State Magneto (Incl.151,173,265,266)(20 Amp)
278	611000	Flywheel
299	34346	Decal, Instruction
299B	32730	Decal, Craftsman
300A	631725	Inlet Needle, Seat & Clip Assy.
301	631969	Carburetor (Incl. 145) (Refer to Division 5, Section A, page
		150 for breakdown)
304	33237A	* Gasket Set (Incl. items marked *)



Ref # F	Part Number C	Oty Description
174 3	31755	Bracket, Guard
175 2	28942	Screw, 10-32 x 3/8"
178 2	27070	Washer, Lock 1/4 E.T. (Use as require d)
178 6	650675	Washer, Flat 1/4 (Use as required)
180 6	650701	Screw, 8-18 x 7/16" (Use as required)
222 7	792028	Screw, 5/16-18 x 7/8" (Use w/32817 st r.motor)
222 (	650781	Screw,5/16-18 x 11/16"(Use w/33835 st r.motor)
235 3	34276	Plate, Cover (Use as required to cover regulator mounting
		hole in blower housing)
236 6	650736	Screw, 10-16 x 3/8" (Use as required)
252 7	730134	Rewind Starter Kit (Incl. 165, 166, 167, 168, 169 & 291) (Use
		as required)
253 .3	33018	Harness Assy., Adapter (Use as requir ed)
257B (		Flat Connector (Female terminals) (As req.)
	610750	Grommet, Lead wire
	730198	Starter Switch Kit(Incl. 287-298) (As req.)



Ref #	Part Number	Qty	Description
41	31967		Spring, Governor
70G	32961		Valve, Fuel shut-off
71	26460		Clamp, Fuel line (Use as required)
72	29774		Fuel Line (Braided) (8.25") (Use as r equired)
72	30705		Fuel Line (Braided) (16") (Use as req uired)
	30962		Fuel Line (Braided) (32") (Use as req uired)
	30965		Fuel Line (Braided) (48") (Use as req uired)
	28534		Pipe Plug, 1/8-27 (Use as required)
	9556		Plug, Pipe, 1/8-27 (Use as required)
	34071		Bracket, Air cleaner
122C	32907B		Bracket, Air cleaner
	32008		Element, Air cleaner
	32906		Element, Pre-Air cleaner
	32904		Cover, Pre-air cleaner
	31990		Bracket, Choke control
	27793		Clip, Conduit
	28942		Screw, 10-32 x 3/8"
	34279A		Filter Assy., Fuel
	32958		Fitting, Fuel
	32959		Fuel Pump, Impulse
	33010		Repair Kit, Impulse fuel pump
	32960		Washer, Lock
286	650849		Nut, Hex jam, 3/8-24