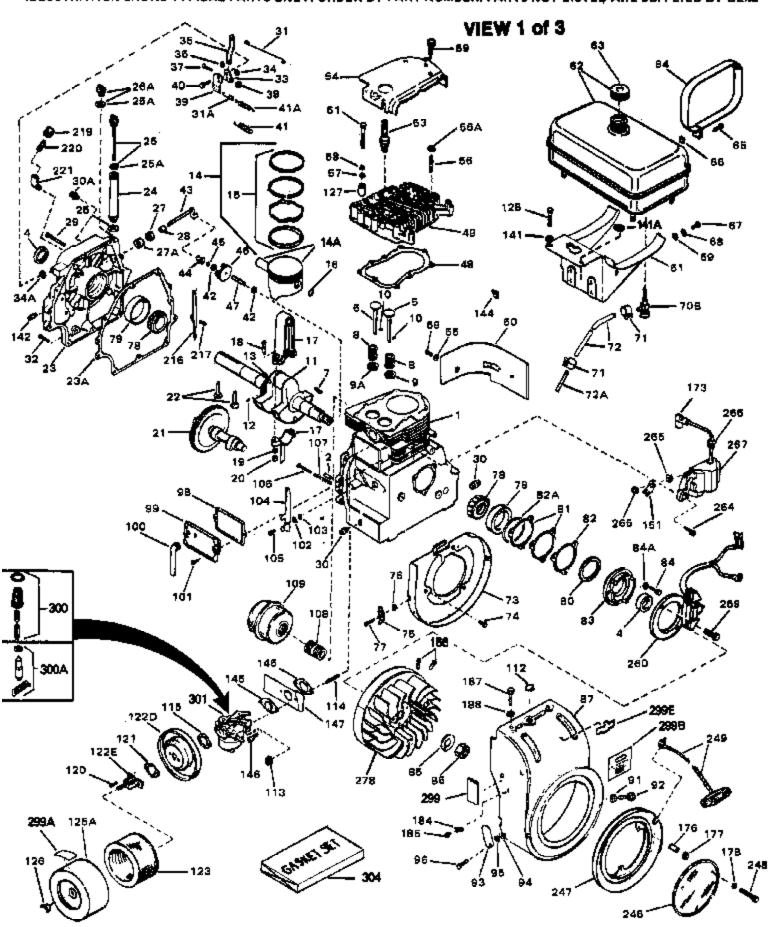
ILLUSTRATION SHOWS TYPICAL PARTS ONLY, ORDER BY PART NUMBER, PARTS NOT LISTED ARE SUPPLIED BY DEM.

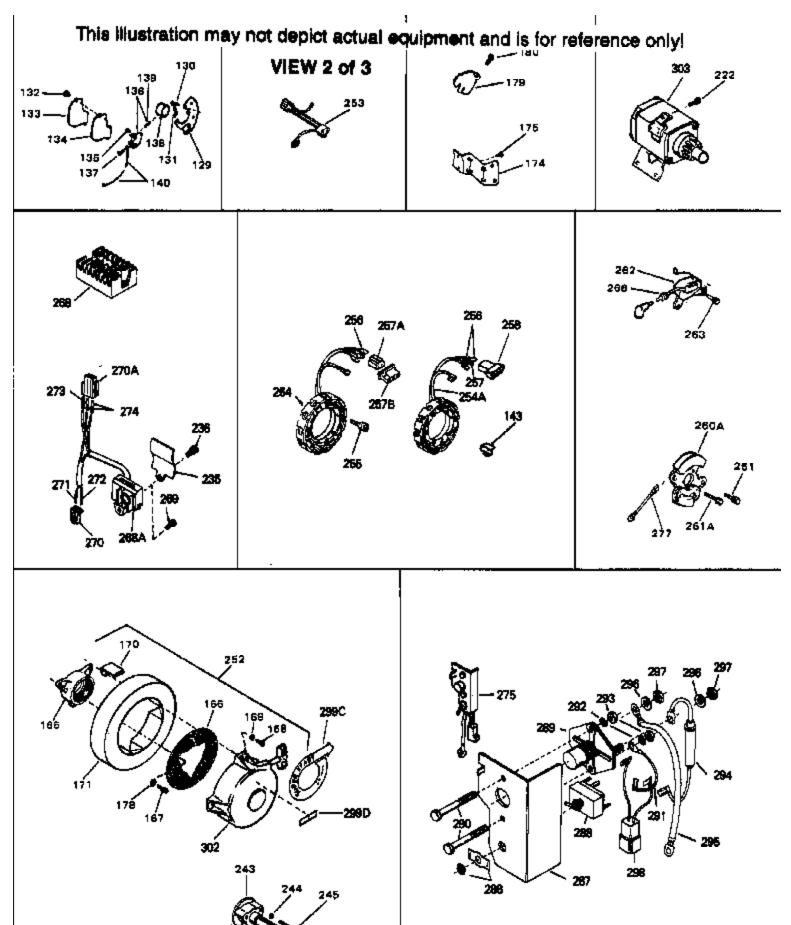


2 27652 Pin, Dowel 4 31950 Seal, Oil	-, 30 & 47) (3-1/2 " Bore)
2 27652 Pin, Dowel 4 31950 Seal, Oil	., 30 & 47) (3-1/2 " Bore)
4 31950 Seal, Oil	
·	
	,
5 31940 Intake Valve (Std.)	
5 31941 Intake Valve (1/32	, ,
6 31942 Exhaust Valve (St	
6 31943 Exhaust Valve (1/3	32" OS) (Incl. 9)
7 650592 Key, Flywheel	
8 31944 Spring, Valve	
9A 32475 Cap, Lower valve s	spring (Rotator)
9 31946 Cap, Lower valve s	spring (1/32" OS)
9 31945 Cap, Lower valve s	spring (Std.)
10 20810 Pin, Valve spring r	retainer
11 33390B Crankshaft (Incl. 1	2, 13, 78 & 79)
12 29783 Pin, Crankshaft ge	ear
13 31931 Gear, Crankshaft	
14 34511 Piston, Pin & Ring	g Set (Std.) (3-1/2" Bore)
14 34512 Piston, Pin & Ring	
14 34513 Piston, Pin & Ring	
14 34524 Piston, Pin & Ring	
14 34525 Piston, Pin & Ring	
·	y. (Std.)(Incl.16)(3 -1/2")
• • • • • • • • • • • • • • • • • • •	y. (.010" OS) (Incl. 16)
•	y. (.020" OS) (Incl. 16)
•	y. (.030" OS) (Incl. 16)
	y. (.040" OS) (Incl. 16)
15 32241 Ring Set (Std.) (3-	
15 32242 Ring Set (.01d.) (6	
15 32243 Ring Set (.020" OS	•
15 32625 Ring Set (.030" OS	•
15 32626 Ring Set (.030 O.	•
15 32336 Re-Ringing Set (.040 OK	
16 31919 Ring, Piston pin re	
	Ass'y.(Std.)(Incl.18, 19 & 20)
	Assy.(.010" US)(Incl.1 8,19,20)
· ·	Assy.(.020" US)(Incl.1 8,19,20)
18 32077 Bolt, Connecting re	
19 26073 Washer, Connecti	ng roa
20 28264 Nut Assy., Lock	
21 32150 Camshaft (MCR)	
22 31939 Lifter, Valve	A 4 0E 0CA 00 00 0 4 8 40\
·	icl.4,25,26A,28,30,3 4 & 43)
23A 31956A * Gasket, Cylinder	cover
24 31985 Oil Fill Tube	
25A 29673 * Gasket, Oil fill	
25 29673 * Gasket, Oil fill tu	
26 33070 Dipstick (Incl. 25A	•
28 32426 Spacer, Governor	
29 650588 Screw, 1/4-20 x 2"	•
30 31927 Oil Drain Plug	
31 31968 Link, Governor	
32 650451 Screw, 1/4-20 x 1"	
33 31964 Clamp, Governor le	ever
34 29193 Ring, Retaining	
35 31963 Lever, Governor ac	djusting
36 650518 Lockwasher	
37 650544 Screw, 10-24 x 7/8	8"
38 7975 Nut, 10-24	

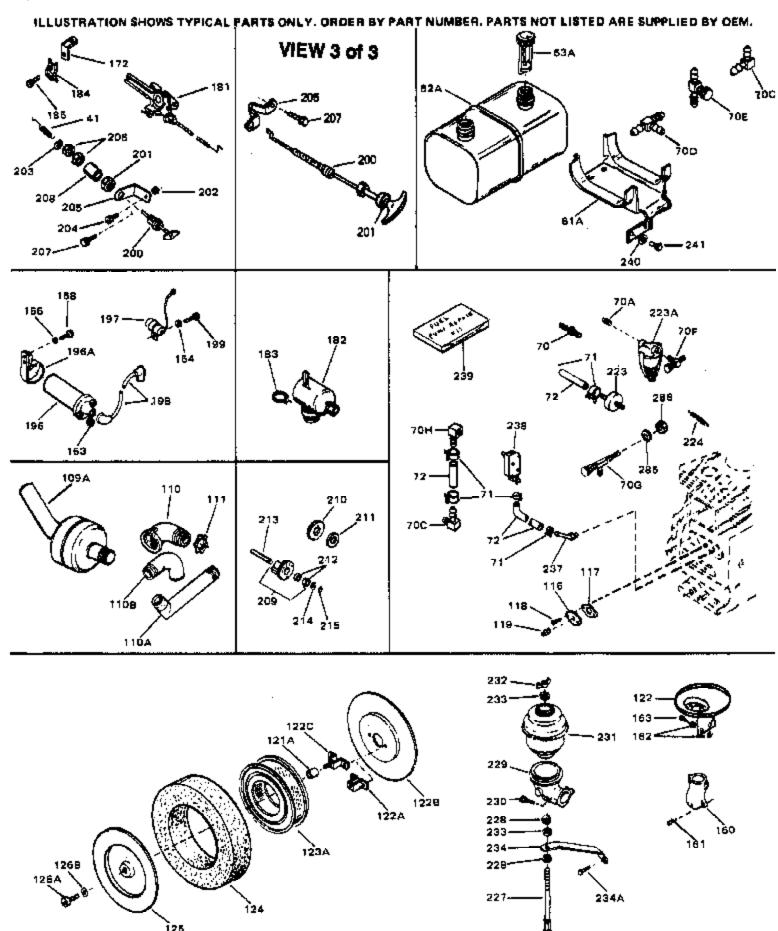
Ref #	Part Number Qty	Description
39	31965	Plate, Governor spring
40	30312	Screw, 10-32 x 1/2"
41	31967	Spring, Governor
	30590A	Washer, Flat
	32425	Rod Assy., Governor
	31948	Spool, Governor
	29193	Ring, Retaining
	31947	Gear Assy., Governor
	31930	Shaft, Mechanical Governor
	32246A	* Gasket, Cylinder head
	33034	
		Head, Cylinder
	650694A	Screw, 5/16-18 x 2" (Use as required)
	650711	Screw, 5/16-18 x 1-5/8" (Use as requi red)
	650628A	Screw, 5/16-18 x 2-3/8" (Use as requi red)
	650695A	Screw, 5/16-18 x 2-1/4" (Use as requi red)
	650714	Screw, 5/16-18 x 1-5/8" (Use as requi red)
	650697A	Screw, 5/16-18 x 2-1/2" (Use as requi red)
	650692	Screw, 5/16-18 x 1-3/4" (Use as requi red)
	650603	Screw, 5/16-18 x 5/8" (Use as require d)
	33636	Resistor Spark Plug (RJ-8C)
	34251	Resistor Spark Plug (RJ-17LM)
54	33035	Cover, Cylinder head
55	28537	Washer, Plain
57	650691	Washer, Flat (Use as required)
58	650690	Washer, Belleville (Use as required)
58	8274	Washer, Lock (Use as required)
59	650128	Screw, 10-24 x 1/2"
60	31976	Extension, Blower housing
61	31978	Bracket, Fuel tank
63	410144B	Fuel Cap (White Plastic)(Std.)(As req uired)
	34210	Fuel Cap (Red Plastic) (Spurt resistant, High profile) (Use as
		required)
0.4	04070	. ,
	31979	Strap, Fuel tank
	650451	Screw, 1/4-20 x 1"
	650456	Nut, Flange whiz-lock, 1/4-20
	650517	Screw, 1/4-20 x 27/32" (Use as requir ed)
	650561	Screw, 1/4-20 x 5/8" (Use as required)
	30063	Screw, 1/4-20 x 1/2" (Use as required)
	792028	Screw, 5/16-18 x 7/8" (Use as require d)
	29683	Strainer & Shut-off, Fuel
	26460	Clamp, Fuel line (Use as required)
72	30705	Fuel Line (Braided) (16") (Use as req uired)
72	30962	Fuel Line (Braided) (32") (Use as req uired)
72	30965	Fuel Line (Braided) (48") (Use as req uired)
72	29774	Fuel Line (Braided) (8.25") (Use as r equired)
73	32579	Baffle, Blower housing
74	650561	Screw, 1/4-20 x 5/8"
	31932	Bearing, Tapered roller
	31928	Cup, Bearing
	32031	Spacer, Steel (.010" thick) NOTE: Determine the gap
50		between the cover and the machined surface on the cylinder
		which can be from .001"up to .007" in which case no shim
		gaskets will be required. Use of gasket must be limited to a
		combined total of .010" thick. Steel spacersmust be used
		as required
		ao 104anoa

Ref #	Part Number	Otv	Description
81	31971	<u> </u>	* Gasket, Shim (.004/.005 thick) NOTE: Determine the gap between the cover and the machined surface on the cylinder which can be from .001"up to .007" in which case no shim gaskets will be required. Use of gasket must be limited to a combined total of .010" thick. Steel spacersmust be used as req
	32599 31972		"O" Ring * Gasket, Shim (.005/.007 thick) NOTE: Determine the gap between the cover and the machined surface on the cylinder which can be from .001"up to .007" in which case no shim gaskets will be required. Use of gasket must be limited to a combined total of .010" thick. Steel spacersmust be used as req
83	32577		Cover, Cylinder NOTE: Determine the gap between the cover and the machined surface on the cylinder which can be from .001"up to .007" in which case no shim gaskets will be required. Use of gasket must be limited to a combined total of .010" thick. Steel spacersmust be used as required to eliminat
84A	650679		Lockwasher, 5/16" (Use as required)
	792028		Screw, 5/16-18 x 7/8"
	650666		Washer, Lock
	650594 33044A		Nut, Flywheel, 3/4-16 Plower Hea. (Incl. 73) (For electric starter)
	8274		Blower Hsg. (Incl.73) (For electric s tarter) Washer, Lock
	650595		Screw, 5/16-24 x 3/8"
	8274		Washer, Lock
	650624		Screw, 5/16-24 x 9/16"
	31958		* Gasket, Breather
	31957		Breather Assy.
	35350		Tube, Breather
	650128		Screw, 10-24 x 1/2"
	650597 33099		Screw, 10-24 x 5/8"
	32042		Spring Nipple, Exhaust pipe
	32043B		Muffler
	33038		Plug, Button (Use as required)
	29752		Nut & Lockwasher Assy.
	650587		Stud, Carburetor
	27272		* Gasket, Air cleaner
	650399		Screw, 10-32 x 5/8"
	30767 32376		Spacer, Air cleaner Bracket, Air cleaner
	32378		Bracket, Air cleaner
	32009		Cover, Air cleaner
	650513		Nut, Wing
128	650713		Screw, 5/16-18 x 5/8" (Use as require d)
	650429		Screw, 5/16-18 x 3/4" (Use as require d)
	792028		Screw, 5/16-18 x 7/8" (Use as require d)
141A			Lockwasher, Split (Use as required)
	26073 31960		Washer, Flat (Use as required) * Gasket, Carburetor
	31959		Baffle, Air
	33356		Terminal, Ground
	730201		Trigger Pin Kit (Use as required)
173	610118		Cover, Spark plug (Use as required)

Ref #	Part Number	Qty	Description
176	31992	-	Spacer, Screen
177	8345		Washer, 1/4 plain (Use as required)
178	27070		Washer, Lock 1/4 E.T. (Use as require d)
178	650675		Washer, Flat 1/4 (Use as required)
187	650713		Screw, 5/16-18 x 5/8"
188	26073		Washer, Flat
246	33776		Screen, Starter pulley
247	31980		Pulley, Starter
248	650680		Screw, 1/4-20 x 1-1/2"
249	32046		Rope Assy., Starter (Use as required)
264	650661		Screw, 1/4-20 x 3/4"
265	610408		Nut, Hex
266	610750		Grommet, Lead wire
267	610748		Solid State Magneto (Incl.151,173,265 ,266)
278	610746		Solid State Flywheel
299	34346		Decal, Instruction
299A	31752		Decal, Air cleaner
299B	550223		Decal, Name
299B	32676		Decal, Solid State
300	32411A		Valve, Seat, Spring & Gasket Assy.
301	631498		Carburetor (Incl. 145) (Refer to Division 5, Section A, page 94
			for breakdown)
304	33237A		* Gasket Set (Incl. items marked *)



Ref #	Part Number	Otv	Description
178 178 180 222 222	27070 650675 650701 792028 650781 34276	σ.,	Washer, Lock 1/4 E.T. (Use as require d) Washer, Flat 1/4 (Use as required) Screw, 8-18 x 7/16" (Use as required) Screw, 5/16-18 x 7/8" (Use w/32817 st r.motor) Screw,5/16-18 x 11/16"(Use w/33835 st r.motor) Plate, Cover (Use as required to cover regulator mounting hole in blower housing)
	650736 730134		Screw, 10-16 x 3/8" (Use as required) Rewind Starter Kit (Incl. 165, 166, 167, 168, 169 & 291) (Use as required)
	33018 610761		Harness Assy., Adapter (Use as requir ed) Alternator Coil (Solid State) (10 Amp) (Incl. Nos. 253, 256 & 257A)
256 257B 257A 266 268 275	650416 610922 610824 610819 610750 610749 730198 33835		Screw, 10-32 x 1" Terminal, Female Flat Connector (Female terminals) (As req.) Connector, Pyramid (For female termin als) Grommet, Lead wire Solid State Regulator (10 Amp) Starter Switch Kit(Incl. 287-298) (As req.) Electric Starter Motor (12 Volt) NOTE: The 32817 and 33835 starter motors are used interchangeably on the se models. Refer to service numberstamped on end cap of motor, or on decal for identification. Refer to Division 5, Section D for breakdown.



Ref #	Part Number	Qty	Description
41	31967		Spring, Governor
62A	31977		Fuel Tank (Incl. 63)
71	26460		Clamp, Fuel line (Use as required)
72	30705		Fuel Line (Braided) (16") (Use as req uired)
72	30962		Fuel Line (Braided) (32") (Use as req uired)
72	30965		Fuel Line (Braided) (48") (Use as req uired)
72	29774		Fuel Line (Braided) (8.25") (Use as r equired)
119	28534		Pipe Plug, 1/8-27 (Use as required)
119	9556		Plug, Pipe, 1/8-27 (Use as required)
123A	32008		Element, Air cleaner
200	32421		Control Assy., Speed (Incl. 206)
201	650641		Nut, Jam
205	33597		Bracket, Speed control
206	650456		Nut, Flanged whiz-lock
207	30513		Screw & Lockwasher
208	31992		Spacer
237	32958		Fitting, Fuel
238	32959		Fuel Pump, Impulse
239	33010		Repair Kit, Impulse fuel pump