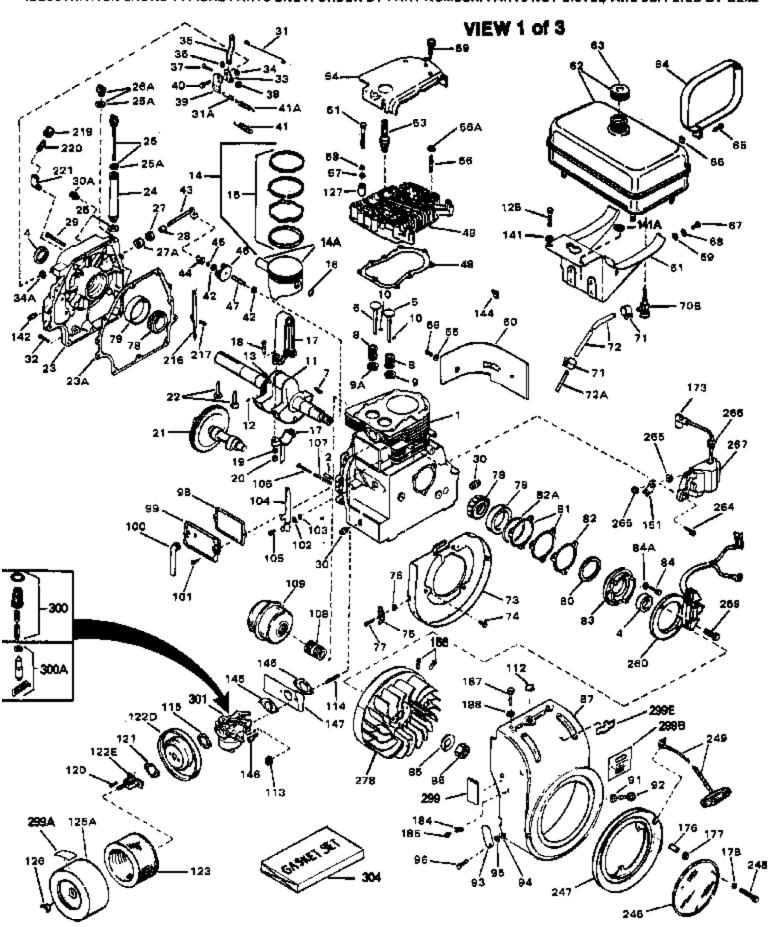
## ILLUSTRATION SHOWS TYPICAL PARTS ONLY, ORDER BY PART NUMBER, PARTS NOT LISTED ARE SUPPLIED BY DEAL

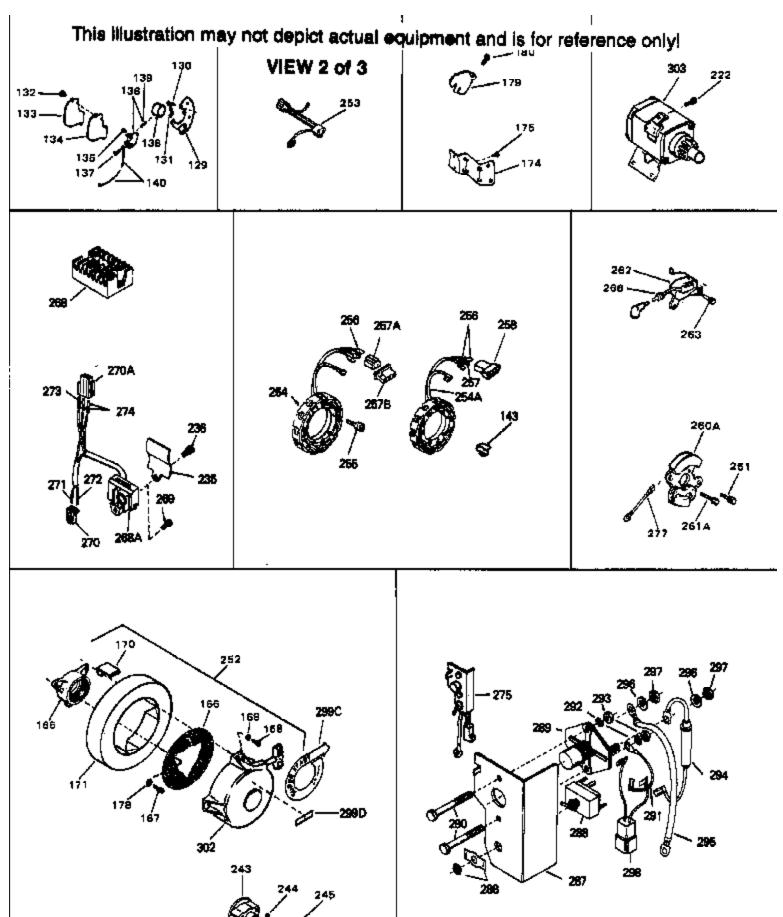


Ref # Part Number	Oty Description
	Qty Description  Odinder (Incl. 2, 4, 30 & 47) (3-1/2 " Bore)
1 33042 2 37652	Cylinder (Incl. 2, 4, 30 & 47) (3-1/2 " Bore)
2 27652	Pin, Dowel
4 31950	Seal, Oil
5 31940	Intake Valve (Std.)
5 31941	Intake Valve (1/32" OS) (Incl. 9)
6 31942	Exhaust Valve (Std.)
6 31943	Exhaust Valve (1/32" OS) (Incl. 9)
7 650592	Key, Flywheel
8 31944	Spring, Valve
9 31946	Cap, Lower valve spring (1/32" OS)
9 31945	Cap, Lower valve spring (Std.)
9A 31945	Cap, Lower valve spring (Std.)
9A 31946	Cap, Lower valve spring (1/32" OS)
10 20810	Pin, Valve spring retainer
11 33497C	Crankshaft (Incl. 12,13,78,79,209,210 & 211)
12 29783	Pin, Crankshaft gear
13 31931	Gear, Crankshaft
14A 32238B	Piston & Pin Ass'y. (Std.)(Incl.16)(3 -1/2")
14A 32239B	Piston & Pin Ass'y. (.010" OS) (Incl. 16)
14A 32240B	Piston & Pin Ass'y. (.020" OS) (Incl. 16)
14A 32621B	Piston & Pin Ass'y. (.030" OS) (Incl. 16)
14A 32622B	Piston & Pin Ass'y. (.040" OS) (Incl. 16)
14 34511	Piston, Pin & Ring Set (Std.) (3-1/2" Bore)
14 34512	Piston, Pin & Ring Set (.010" OS)
14 34513	Piston, Pin & Ring Set (.020" OS)
14 34524	Piston, Pin & Ring Set (.030" OS)
14 34525	Piston, Pin & Ring Set (.040" OS)
15 32241	Ring Set (Std.) (3-1/2" Bore)
15 32242	Ring Set (.010" OS)
15 32243	Ring Set (.020" OS)
15 32625	Ring Set (.030" OS)
15 32626	Ring Set (.040" OS)
15 32336	Re-Ringing Set, Piston
16 31919	Ring, Piston pin retaining
17 33093A	Connecting Rod Ass'y.(Std.)(Incl.18, 19 & 20)
17 34383	Connecting Rod Assy.(.010" US)(Incl.1 8,19,20)
17 34384	Connecting Rod Assy.(.020" US)(Incl.1 8,19,20)
18 32077	Bolt, Connecting rod
19 26073	Washer, Connecting rod
20 28264	Nut Assy., Lock
21 33470	Camshaft (MCR)
22 31939	Lifter, Valve
23 34002A	Cover, Cylinder (Incl. 4, 30, 119 & 2 13)
23A 31956A	* Gasket, Cylinder cover
24 33468	Oil Fill Tube
25 29673	* Gasket, Oil fill tube
25A 29985	"O" Ring
26 33764	Dipstick
28 32426	Spacer, Governor rod
29 650492 20 34037	Screw, 1/4-20 x 2-1/4"
30 31927	Oil Drain Plug
31 31968	Link, Governor
32 650451	Screw, 1/4-20 x 1"
33 31964	Clamp, Governor lever
34 29193	Ring, Retaining
35 31963 32 353543	Lever, Governor adjusting
36 650518	Lockwasher
37 650544	Screw, 10-24 x 7/8"

Ref #	Part Number Qty	Description
	7975	Nut, 10-24
	31965	Plate, Governor spring
	30312	Screw, 10-32 x 1/2"
	31967	Spring, Governor
	30590A	Washer, Flat
	32425	Rod Assy., Governor
	31948	Spool, Governor
	29193	Ring, Retaining
	31947	Gear Assy., Governor
	31930	Shaft, Mechanical Governor
	32246A	·
	33034	* Gasket, Cylinder head
		Head, Cylinder
	650694A	Screw, 5/16-18 x 2" (Use as required)
	650711	Screw, 5/16-18 x 1-5/8" (Use as requi red)
	650628A	Screw, 5/16-18 x 2-3/8" (Use as requi red)
	650695A	Screw, 5/16-18 x 2-1/4" (Use as requi red)
	650714	Screw, 5/16-18 x 1-5/8" (Use as requi red)
	650697A	Screw, 5/16-18 x 2-1/2" (Use as requi red)
	650692	Screw, 5/16-18 x 1-3/4" (Use as requi red)
	650603	Screw, 5/16-18 x 5/8" (Use as require d)
	33636	Resistor Spark Plug (RJ-8C)
	34251	Resistor Spark Plug (RJ-17LM)
	33035	Cover, Cylinder head
	28537	Washer, Plain
	650691	Washer, Flat (Use as required)
	650690	Washer, Belleville (Use as required)
	8274	Washer, Lock (Use as required)
	650128	Screw, 10-24 x 1/2"
	31976	Extension, Blower housing
	410144B	Fuel Cap (White Plastic)(Std.)(As req uired)
63	34210	Fuel Cap (Red Plastic) (Spurt resistant, High profile) (Use as
		required)
67	650517	Screw, 1/4-20 x 27/32" (Use as requir ed)
	650561	Screw, 1/4-20 x 5/8" (Use as required )
	30063	Screw, 1/4-20 x 1/2" (Use as required )
	792028	Screw, 5/16-18 x 7/8" (Use as require d)
	26460	Clamp, Fuel line (Use as required)
	29774	Fuel Line (Braided) (8.25") (Use as r equired)
	30705	Fuel Line (Braided) (16") (Use as required)
	30962	Fuel Line (Braided) (32") (Use as req uired)
	30965	Fuel Line (Braided) (48") (Use as req uired)
	32579	Baffle, Blower housing
	650561	Screw, 1/4-20 x 5/8"
	31932	Bearing, Tapered roller
	31928	•
	32031	Cup, Bearing Spacer, Steel (.010" thick) NOTE: Determine the gap
00	32031	
		between the cover and the machined surface on the cylinder
		which can be from .001"up to .007" in which case no shim
		gaskets will be required. Use of gasket must be limited to a
		combined total of .010" thick. Steel spacersmust be used
		as required

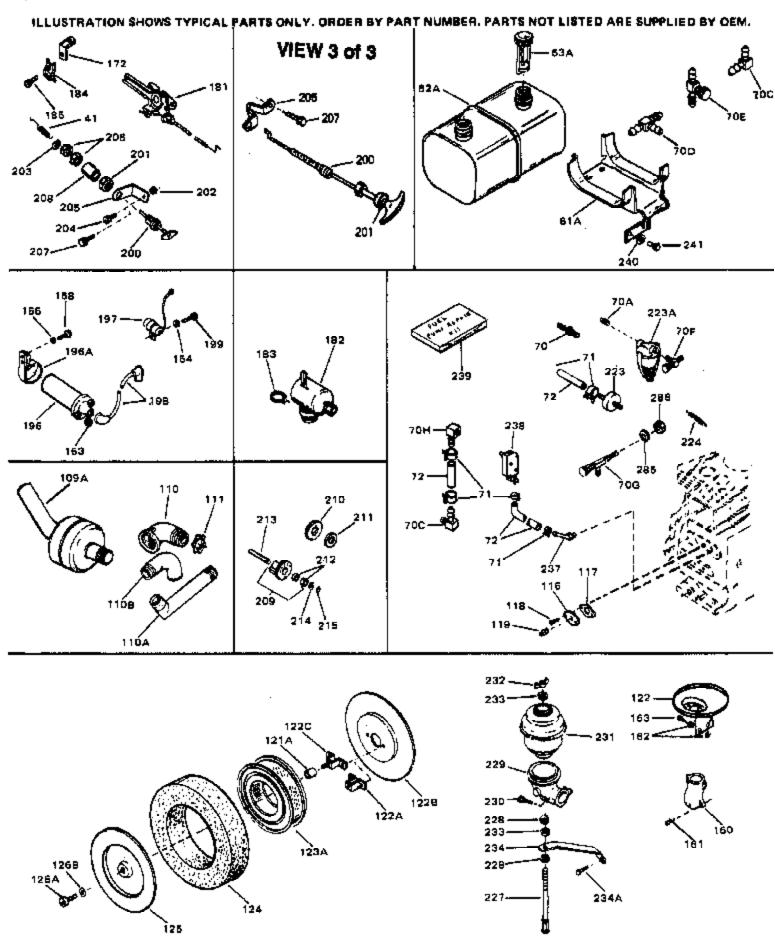
between the cover and the machined surface on the cylinde which can be from .001"up to .007" in which case no shim gaskets will be required. Use of gasket must be limited to a combined total of .010" thick. Steel spacersmust be used as req  82A 32599  83 32577  Cover, Cylinder NOTE: Determine the gap between the cover and the machined surface on the cylinder which can be from .001"up to .007" in which case no shim gaskets will be required. Use of gasket must be limited to a combined total of .010 "thick. Steel spacersmust be used as required to eliminat  84A 650679  84 792028  85 650615  Washer, Flat  86 650616  Nut, Flywheel, 3/4-16  87 33044A  Blower Hsg. (Incl.73) (For electric s tarter)  Washer, Look  96 650624  Screw, 5/16-24 x 3/8"  Washer, Look  97 31957  Breather Assy.  100 35350  Tube, Breather  101 650128  Screw, 10-24 x 1/2"  Washer, Wave  103 31966  Bushing, Control lever  Lever, Control  Screw, 10-24 x 28"  107 33099  108 32808  Nipple, Exhaust pipe  Plug, Button (Use as required)  Nut & Lockwasher Assy.  104 & 505687  Stud, Carburetor		Part Number 31971	Qty	Description  * Gasket, Shim (.004/.005 thick) NOTE: Determine the gap between the cover and the machined surface on the cylinder which can be from .001"up to .007" in which case no shim gaskets will be required. Use of gasket must be limited to a combined total of .010" thick. Steel spacersmust be used as req	
Cover, Öylinder NOTE: Determine the gap between the cover and the machined surface on the cylinder which can be from .001"up to .007" in which case no shim gaskets will be required. Use of gasket must be limited to a combined tota of .010" thick. Steel spacersmust be used as required to eliminat  84A 650679  84 792028  Screw, 5/16-18 x 7/8"  85 650615  Washer, Flat  Nut, Flywheel, 3/4-16  87 33044A  Blower Hsg. (Incl.73) (For electric s tarter)  Washer, Lock  92 650595  Screw, 5/16-24 x 3/8"  Washer, Lock  Screw, 5/16-24 x 9/16"  * Gasket, Breather  93 31957  100 35350  Tube, Breather  101 650128  Screw, 10-24 x 1/2"  102 28558  Washer, Wave  Bushing, Control lever  Lever, Control  505057  Screw, 10-24 x 2/8"  Screw, 10-24 x 2/8"  Screw, 10-24 x 2/8"  Screw, 10-24 x 5/8"  Screw, 10-24 x 2/8"  Scr	82	31972		gaskets will be required. Use of gasket must be limited to a combined total of .010" thick. Steel spacersmust be used	
84       792028       Screw, 5/16-18 x 7/8"         85       650615       Washer, Flat         86       650616       Nut, Flywheel, 3/4-16         87       33044A       Blower Hsg. (Incl.73) (For electric s tarter)         91       8274       Washer, Lock         92       650595       Screw, 5/16-24 x 3/8"         95       8274       Washer, Lock         96       650624       Screw, 5/16-24 x 9/16"         98       31958       * Gasket, Breather         99       31957       Breather Assy.         100       35350       Tube, Breather         101       650128       Screw, 10-24 x 1/2"         102       28558       Washer, Wave         103       31966       Bushing, Control lever         104       31984A       Lever, Control         105       650597       Screw, 10-24 x 5/8"         106       650591       Screw, 10-24 x 2"         107       33099       Spring         108       32808       Nipple, Exhaust pipe         112       33038       Plug, Button (Use as required)         113       29752       Nut & Lockwasher Assy.         114       650587       Stud, Ca				Cover, Cylinder NOTE: Determine the gap between the cover and the machined surface on the cylinder which can be from .001"up to .007" in which case no shim gaskets will be required. Use of gasket must be limited to a combined total of .010" thick. Steel spacersmust be used as required to	
120 650399 Screw, 10-32 x 5/8" 121 30767 Spacer, Air cleaner 122E 32376 Bracket, Air cleaner 122D 32378 Bracket, Air cleaner 125A 32009 Cover, Air cleaner 126 650513 Nut, Wing 128 650713 Screw, 5/16-18 x 5/8" (Use as require d) 128 650429 Screw, 5/16-18 x 3/4" (Use as require d) 128 792028 Screw, 5/16-18 x 7/8" (Use as require d) 141A 8274 Lockwasher, Split (Use as required) 141 26073 Washer, Flat (Use as required) 145 31960 * Gasket, Carburetor 147 31959  Screw, 10-32 x 5/8" Screw, 10-32 x 5/8" Spacer, Air cleaner Cover, Air cleaner Spacer, Air cleaner Spacer	84 85 86 87 91 92 95 96 98 99 100 101 102 103 104 105 106 107 108 112 113 114 115 120 121 122E 122D 125A 126 128 128 128 141A 141 145	792028 650615 650616 33044A 8274 650595 8274 650624 31958 31957 35350 650128 28558 31966 31984A 650597 650591 33099 32808 33038 29752 650587 27272 650399 30767 32376 32378 32009 650513 650713 650429 792028 8274 26073 31960		Screw, 5/16-18 x 7/8" Washer, Flat Nut, Flywheel, 3/4-16 Blower Hsg. (Incl.73) (For electric s tarter) Washer, Lock Screw, 5/16-24 x 3/8" Washer, Lock Screw, 5/16-24 x 9/16" * Gasket, Breather Breather Assy. Tube, Breather Screw, 10-24 x 1/2" Washer, Wave Bushing, Control lever Lever, Control Screw, 10-24 x 5/8" Screw, 10-24 x 2" Spring Nipple, Exhaust pipe Plug, Button (Use as required) Nut & Lockwasher Assy. Stud, Carburetor * Gasket, Air cleaner Screw, 10-32 x 5/8" Spacer, Air cleaner Bracket, Air cleaner Bracket, Air cleaner Bracket, Air cleaner Nut, Wing Screw, 5/16-18 x 5/8" (Use as require d) Screw, 5/16-18 x 7/8" (Use as require d) Screw, 5/16-18 x 7/8" (Use as require d) Screw, 5/16-18 x 7/8" (Use as require d) Lockwasher, Split (Use as required) Washer, Flat (Use as required) * Gasket, Carburetor	

		Description
	33356	Terminal, Ground
156	730201	Trigger Pin Kit (Use as required)
173	610118	Cover, Spark plug (Use as required)
176	32426	Spacer, Screen
177	650675	Washer, Flat 1/4"
177	8345	Washer, 1/4 plain (Use as required)
178	27070	Washer, Lock 1/4 E.T. (Use as require d)
178	650675	Washer, Flat 1/4 (Use as required)
184	27793	Clip, Conduit
185	28942	Screw, 10-32 x 3/8"
187	650713	Screw, 5/16-18 x 5/8"
188	26073	Washer, Flat
216	33467	Tube, Extension, Oil fill
217	650744	Screw, 10-24 x 7/8"
246	32953	Screen, Starter pulley
248	650670	Screw, 1/4-20 x 3/4"
249	32046	Rope Assy., Starter (Use as required)
264	650661	Screw, 1/4-20 x 3/4"
265	610408	Nut, Hex
266	610750	Grommet, Lead wire
267	610748	Solid State Magneto (Incl.151,173,265,266)
278	610746	Solid State Flywheel
	34346	Decal, Instruction
299B	550223	Decal, Name
299B	32676	Decal, Solid State
299A	31752	Decal, Air cleaner
300	32255A	Valve, Seat, Spring & Gasket Assy.
301	631533	Carburetor (Incl. 145) (Refer to Division 5, Section A, page 94 for breakdown)
304	33237A	* Gasket Set (Incl. items marked *)



Ref #	Part Number	Qty	Description
	27070		Washer, Lock 1/4 E.T. (Use as require d)
	650675		Washer, Flat 1/4 (Use as required)
	650701		Screw, 8-18 x 7/16" (Use as required)
	792028		Screw, 5/16-18 x 7/8" (Use w/32817 st r.motor)
	650781		Screw,5/16-18 x 11/16"(Use w/33835 st r.motor)
235	34276		Plate, Cover (Use as required to cover regulator mounting
			hole in blower housing)
236	650736		Screw, 10-16 x 3/8" (Use as required)
243	32252		Shaft, Flywheel extension
	27513		Lockwasher
	792051		Screw, 1/4-20 x 1-3/4"
252	730134		Rewind Starter Kit (Incl. 165, 166, 167, 168, 169 & 291) (Use
			as required)
253	33018		Harness Assy., Adapter (Use as requir ed)
254	610761		Alternator Coil (Solid State) (10 Amp) (Incl. Nos. 253, 256 &
			257A)
255	650416		Screw, 10-32 x 1"
256	610922		Terminal, Female
257B	610824		Flat Connector (Female terminals) (As req.)
257A	610819		Connector, Pyramid (For female termin als)
	610750		Grommet, Lead wire
	610749		Solid State Regulator (10 Amp)
	730198		Starter Switch Kit(Incl. 287-298) (As req.)
303	33835		Electric Starter Motor (12 Volt) NOTE: The 32817 and 33835
			starter motors are used interchangeably on the se models.
			Refer to service numberstamped on end cap of motor, or on
			decal for identification. Refer to Division 5, Section D for
			breakdown.

Page 8 of 9



Ref #	Part Number	Qty	Description
41	31967		Spring, Governor
70	29634		Fitting, Fuel line
71	26460		Clamp, Fuel line (Use as required)
72	29774		Fuel Line (Braided) (8.25") (Use as r equired)
72	30705		Fuel Line (Braided) (16") (Use as req uired)
72	30962		Fuel Line (Braided) (32") (Use as req uired)
72	30965		Fuel Line (Braided) (48") (Use as req uired)
119	28534		Pipe Plug, 1/8-27 (Use as required)
119	9556		Plug, Pipe, 1/8-27 (Use as required)
123A	32008		Element, Air cleaner
172	31990		Bracket, Choke control
184	27793		Clip, Conduit
185	28942		Screw, 10-32 x 3/8"
209	33500A		Weight Assy. Kit, Counterbalance (Gears have helical teeth
			which replace straight tooth gears) (Incl. 33965 weight assy.
			& 33963 gear)
210	33963		Gear, Counterbalance Weight
	33499		Spacer
	33501		Bearing, Needle
	33502		Shaft, Counterbalance
	33503		Washer, Thrust
	792017		Ring, Retaining