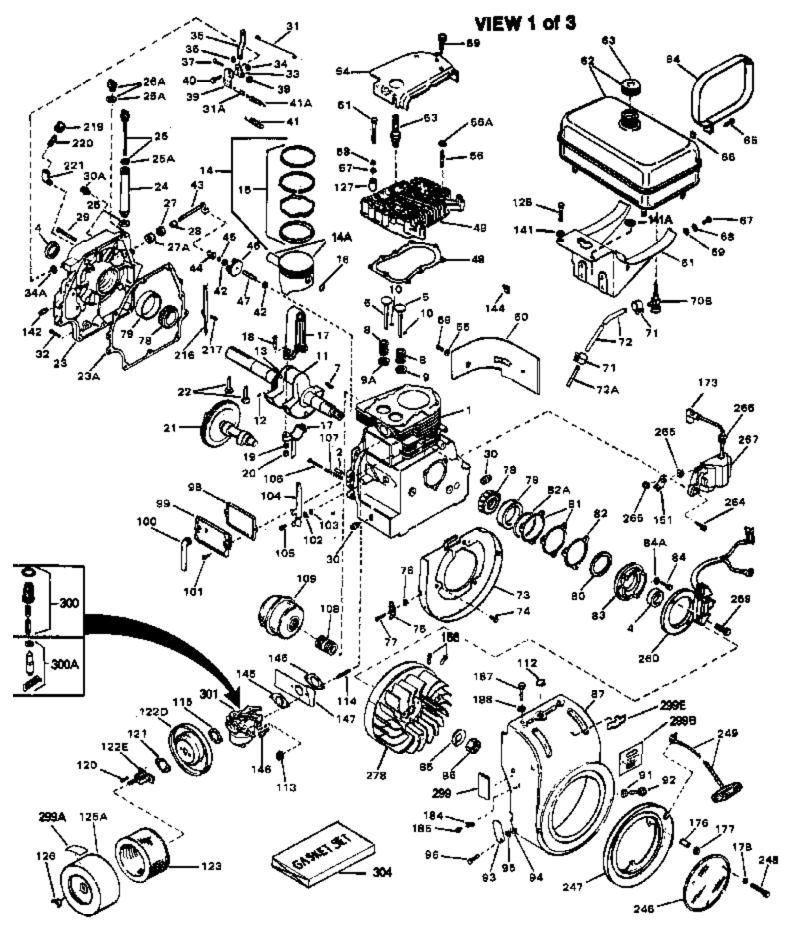
ILLUSTRATION SHOWS TYPICAL PARTS ONLY, ORDER BY PART NUMBER, PARTS NOT LISTED ARE SUPPLIED BY DEM.



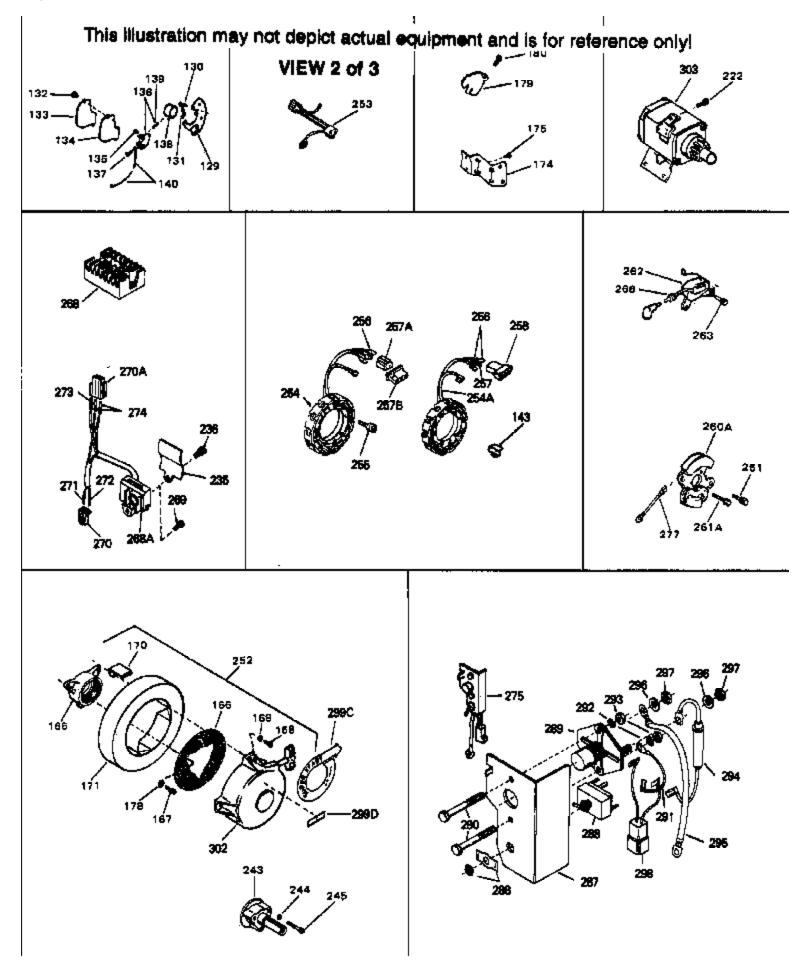
| Ref # | Part Number Qty | Description |
|-------|-----------------|--|
| | 33042 | Cylinder (Incl. 2, 4, 30 & 47) (3-1/2 " Bore) |
| | 27652 | Pin, Dowel |
| | 31950 | Seal, Oil |
| | 31940 | Intake Valve (Std.) |
| | 31941 | Intake Valve (1/32" OS) (Incl. 9) |
| | 31942 | Exhaust Valve (Std.) |
| | 31943 | Exhaust Valve (1/32" OS) (Incl. 9) |
| | 650592 | Key, Flywheel |
| | 31944 | Spring, Valve |
| | 31945 | Cap, Lower valve spring (Std.) |
| | 31946 | Cap, Lower valve spring (1/32" OS) |
| | 31946 | Cap, Lower valve spring (1/32 °CC) |
| | 31945 | Cap, Lower valve spring (1/62 CC) |
| | 20810 | Pin, Valve spring retainer |
| | 33390B | Crankshaft (Incl. 12, 13, 78 & 79) |
| | 29783 | Pin, Crankshaft gear |
| | 31931 | Gear, Crankshaft |
| | | • |
| | 34511 34512 | Piston, Pin & Ring Set (Std.) (3-1/2" Bore) |
| | | Piston, Pin & Ring Set (.010" OS) |
| | 34513 | Piston, Pin & Ring Set (.020" OS) |
| | 34524 | Piston, Pin & Ring Set (.030" OS) |
| | 34525 | Piston, Pin & Ring Set (.040" OS) |
| | 32238B | Piston & Pin Ass'y. (Std.)(Incl.16)(3 -1/2") |
| | 32239B | Piston & Pin Ass'y. (.010" OS) (Incl. 16) |
| | 32240B | Piston & Pin Ass'y. (.020" OS) (Incl. 16) |
| | 32621B | Piston & Pin Ass'y. (.030" OS) (Incl. 16) |
| | 32622B | Piston & Pin Ass'y. (.040" OS) (Incl. 16) |
| | 32241 | Ring Set (Std.) (3-1/2" Bore) |
| | 32242 | Ring Set (.010" OS) |
| | 32243 | Ring Set (.020" OS) |
| | 32625 | Ring Set (.030" OS) |
| | 32626 | Ring Set (.040" OS) |
| | 32336 | Re-Ringing Set, Piston |
| | 31919 | Ring, Piston pin retaining |
| | 33093A | Connecting Rod Ass'y.(Std.)(Incl.18, 19 & 20) |
| | 34383 | Connecting Rod Assy.(.010" US)(Incl.1 8,19,20) |
| | 34384 | Connecting Rod Assy.(.020" US)(Incl.1 8,19,20) |
| | 32077 | Bolt, Connecting rod |
| | 26073 | Washer, Connecting rod |
| | 28264 | Nut Assy., Lock |
| | 32150 | Camshaft (MCR) |
| | 31939 | Lifter, Valve |
| | 32685 | Cylinder Cover (Incl.4,25,26A,28,30,3 4 & 43) |
| | 31956A | * Gasket, Cylinder cover |
| | 33992A | Oil Fill Tube |
| | 33590 | "O" Ring |
| | 33993A | Dipstick (Incl. 25A) |
| | 32426 | Spacer, Governor rod |
| | 650588 | Screw, 1/4-20 x 2" |
| | 31927 | Oil Drain Plug |
| | 31927 | Oil Drain Plug |
| | 31968 | Link, Governor |
| | 650451 | Screw, 1/4-20 x 1" |
| | 31964 | Clamp, Governor lever |
| 34 | 29193 | Ring, Retaining |
| 35 | 31963 | Lever, Governor adjusting |
| 36 | 650518 | Lockwasher |
| 37 | 650544 | Screw, 10-24 x 7/8" |
| | | |

| | | Description |
|------|---------|--|
| 38 | 7975 | Nut, 10-24 |
| 39 3 | 31965 | Plate, Governor spring |
| | 30312 | Screw, 10-32 x 1/2" |
| | 31967 | Spring, Governor |
| | 30590A | Washer, Flat |
| | | |
| | 32425 | Rod Assy., Governor |
| | 31948 | Spool, Governor |
| | 29193 | Ring, Retaining |
| 46 3 | 31947 | Gear Assy., Governor |
| 47 3 | 31930 | Shaft, Mechanical Governor |
| 48 3 | 32246A | * Gasket, Cylinder head |
| | 33034 | Head, Cylinder |
| | 650694A | Screw, 5/16-18 x 2" (Use as required) |
| | | |
| | 650711 | Screw, 5/16-18 x 1-5/8" (Use as required) |
| | 650628A | Screw, 5/16-18 x 2-3/8" (Use as required) |
| | 650695A | Screw, 5/16-18 x 2-1/4" (Use as requi red) |
| 51 (| 650714 | Screw, 5/16-18 x 1-5/8" (Use as requi red) |
| 51 (| 650697A | Screw, 5/16-18 x 2-1/2" (Use as required) |
| | 650692 | Screw, 5/16-18 x 1-3/4" (Use as required) |
| | 650603 | Screw, $5/16-18 \times 5/8$ " (Use as require d) |
| | 33636 | Resistor Spark Plug (RJ-8C) |
| | | |
| | 34251 | Resistor Spark Plug (RJ-17LM) |
| | 33035 | Cover, Cylinder head |
| | 28537 | Washer, Plain |
| 57 6 | 650691 | Washer, Flat (Use as required) |
| 58 (| 650690 | Washer, Belleville (Use as required) |
| 58 8 | 8274 | Washer, Lock (Use as required) |
| | 650128 | Screw, 10-24 x 1/2" |
| | 31976 | Extension, Blower housing |
| | 31978 | Bracket, Fuel tank |
| | | |
| | 410144B | Fuel Cap (White Plastic)(Std.)(As req uired) |
| 63 3 | 34210 | Fuel Cap (Red Plastic) (Spurt resistant, High profile) (Use as |
| | | required) |
| 64 (| 31979 | Strap Euclitank |
| | | Strap, Fuel tank |
| | 650451 | Screw, 1/4-20 x 1" |
| | 650456 | Nut, Flange whiz-lock, 1/4-20 |
| 67 6 | 650517 | Screw, 1/4-20 x 27/32" (Use as requir ed) |
| 67 (| 650561 | Screw, 1/4-20 x 5/8" (Use as required) |
| 67 3 | 30063 | Screw, 1/4-20 x 1/2" (Use as required) |
| | 792028 | Screw, 5/16-18 x 7/8" (Use as require d) |
| | 29683 | Strainer & Shut-off, Fuel |
| | 29083 | |
| | | Clamp, Fuel line (Use as required) |
| | 29774 | Fuel Line (Braided) (8.25") (Use as r equired) |
| | 30705 | Fuel Line (Braided) (16") (Use as req uired) |
| | 30962 | Fuel Line (Braided) (32") (Use as req uired) |
| 72 🕄 | 30965 | Fuel Line (Braided) (48") (Use as req uired) |
| | 32579 | Baffle, Blower housing |
| | 650561 | Screw, 1/4-20 x 5/8" |
| | 31932 | Bearing, Tapered roller |
| | | |
| | 31928 | Cup, Bearing |
| 80 3 | 32031 | Spacer, Steel (.010" thick) NOTE: Determine the gap |
| | | between the cover and the machined surface on the cylinder |
| | | which can be from .001"up to .007" in which case no shim |
| | | gaskets will be required. Use of gasket must be limited to a |
| | | combined total of .010" thick. Steel spacersmust be used |
| | | as required |
| | | |

| | Part Number 31971 | Qty | Description * Gasket, Shim (.004/.005 thick) NOTE: Determine the gap |
|------|----------------------|-----|--|
| | | | between the cover and the machined surface on the cylinder which can be from .001"up to .007" in which case no shim gaskets will be required. Use of gasket must be limited to a combined total of .010" thick. Steel spacersmust be used as req |
| 82 | 31972 | | * Gasket, Shim (.005/.007 thick) NOTE: Determine the gap between the cover and the machined surface on the cylinder which can be from .001"up to .007" in which case no shim gaskets will be required. Use of gasket must be limited to a combined total of .010" thick. Steel spacersmust be used as req |
| | 32599 32577 | | "O" Ring Cover, Cylinder NOTE: Determine the gap between the cover and the machined surface on the cylinder which can be from .001"up to .007" in which case no shim gaskets will be required. Use of gasket must be limited to a combined total of .010" thick. Steel spacersmust be used as required to eliminat |
| | 650679 792028 | | Lockwasher, 5/16" (Use as required) Screw, 5/16-18 x 7/8" |
| | 650666 | | Washer, Lock |
| 86 | 650594 | | Nut, Flywheel, 3/4-16 |
| | 33044A | | Blower Hsg. (Incl.73) (For electric s tarter) |
| | 8274 | | Washer, Lock |
| | 650595 8274 | | Screw, 5/16-24 x 3/8" Washer, Lock |
| | 650595 | | Screw, 5/16-24 x 3/8" |
| | 31958 | | * Gasket, Breather |
| | 31957 | | Breather Assy. |
| | 35350 | | Tube, Breather |
| | 650128 28558 | | Screw, 10-24 x 1/2" |
| | 20000 31966 | | Washer, Wave Bushing, Control lever |
| | 31984A | | Lever, Control |
| | 650597 | | Screw, 10-24 x 5/8" |
| | 650591 | | Screw, 10-24 x 2" |
| | 33099 | | Spring |
| | 32042 23042P | | Nipple, Exhaust pipe |
| | 32043B 33038 | | Muffler Plug, Button (Use as required) |
| | 27272 | | * Gasket, Air cleaner |
| | 650399 | | Screw, 10-32 x 5/8" |
| 121 | 30767 | | Spacer, Air cleaner |
| | 32810 | | Cover, Air cleaner |
| | 650513 650712 | | Nut, Wing Scrow 5/16 18 x 5/8" (Lice as require d) |
| | 650713 650429 | | Screw, 5/16-18 x 5/8" (Use as require d) Screw, 5/16-18 x 3/4" (Use as require d) |
| | 792028 | | Screw, 5/16-18 x 7/8" (Use as require d) |
| 141A | | | Lockwasher, Split (Use as required) |
| | 26073 | | Washer, Flat (Use as required) |
| | 33263 | | * Gasket, Carburetor |
| | 650451 24061 | | Screw, 1/4-20 x 1" |
| | 34061 610908 | | Baffle, Air Terminal, Female |
| | 730201 | | Trigger Pin Kit (Use as required) |
| OCI | 100201 | | |

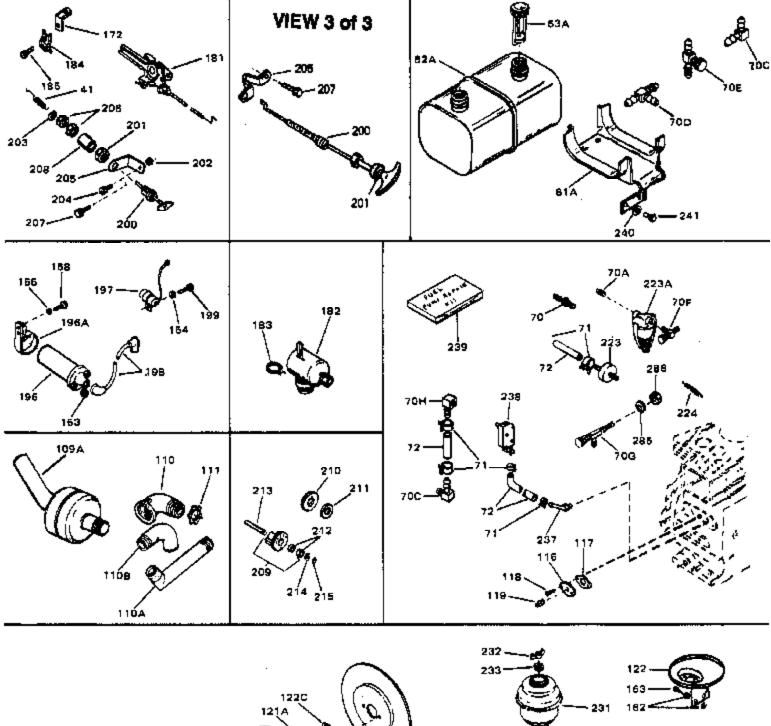
| Ref # | Part Number C | ty Description |
|-------|---------------|---|
| 173 | 610118 | Cover, Spark plug (Use as required) |
| 176 | 31992 | Spacer, Screen |
| 177 | 8345 | Washer, 1/4 plain (Use as required) |
| 178 | 27070 | Washer, Lock 1/4 E.T. (Use as require d) |
| 178 | 650675 | Washer, Flat 1/4 (Use as required) |
| 184 | 27793 | Clip, Conduit |
| 185 | 28942 | Screw, 10-32 x 3/8" |
| 187 | 650713 | Screw, 5/16-18 x 5/8" |
| 188 | 26073 | Washer, Flat |
| 246 | 33776 | Screen, Starter pulley |
| 247 | 31980 | Pulley, Starter |
| 248 | 650680 | Screw, 1/4-20 x 1-1/2" |
| 249 | 32046 | Rope Assy., Starter (Use as required) |
| 264 | 650661 | Screw, 1/4-20 x 3/4" |
| 265 | 610408 | Nut, Hex |
| 266 | 610750 | Grommet, Lead wire |
| 267 | 610906 | Solid State Magneto (Incl.151,173,265,266)(20 Amp) |
| 278 | 610901 | Solid State Flywheel |
| 299B | 550223 | Decal, Name |
| 299B | 32676 | Decal, Solid State |
| 299 | 34346 | Decal, Instruction |
| 299A | 31752 | Decal, Air cleaner |
| 300A | 631021 | Inlet Needle, Seat & Clip Assy. |
| 301 | 631975 | Carburetor (Incl. 145) (Refer to Division 5, Section A, page 150 for breakdown) |
| 304 | 33237A | * Gasket Set (Incl. items marked *) |
| | | |

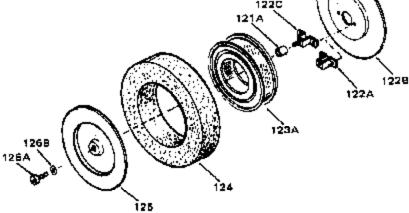
Page 5 of 9

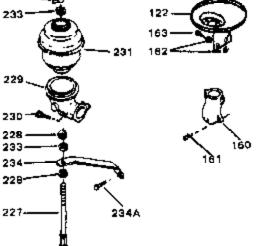


| Ref # | Part Number | Qty Description |
|-------|-------------|--|
| 178 | 27070 | Washer, Lock 1/4 E.T. (Use as require d) |
| 178 | 650675 | Washer, Flat 1/4 (Use as required) |
| 180 | 650701 | Screw, 8-18 x 7/16" (Use as required) |
| 222 | 792028 | Screw, 5/16-18 x 7/8" (Use w/32817 st r.motor) |
| | 650781 | Screw,5/16-18 x 11/16"(Use w/33835 st r.motor) |
| 235 | 34276 | Plate, Cover (Use as required to cover regulator mounting hole in blower housing) |
| 236 | 650736 | Screw, 10-16 x 3/8" (Use as required) |
| 252 | 730134 | Rewind Starter Kit (Incl. 165, 166, 167, 168, 169 & 291) (Use as required) |
| 253 | 33018 | Harness Assy., Adapter (Use as requir ed) |
| 254A | 610902 | Alternator Coil (20 Amp)(Incl.256,257,258) |
| 255 | 650521 | Screw, 10-32 x 1-1/8" |
| 256 | 610905 | Terminal |
| | 610904 | Terminal |
| | 610824 | Flat Connector (Female terminals) (As req.) |
| | 610903 | Connector, Flat |
| | 610750 | Grommet, Lead wire |
| | 730198 | Starter Switch Kit(Incl. 287-298) (As req.) |
| 303 | 33835 | Electric Starter Motor (12 Volt) NOTE: The 32817 and 33835 starter motors are used interchangeably on the se models. Refer to service numberstamped on end cap of motor, or on decal for identification. Refer to Division 5, Section D for breakdown. |

ILLUSTRATION SHOWS TYPICAL PARTS ONLY. ORDER BY PART NUMBER. PARTS NOT LISTED ARE SUPPLIED BY DEM.







| Ref # | Part Number | Qty | Description |
|-------|-------------|-----|--|
| 41 | 31967 | | Spring, Governor |
| 62A | 31977 | | Fuel Tank (Incl. 63) |
| 71 | 26460 | | Clamp, Fuel line (Use as required) |
| 72 | 29774 | | Fuel Line (Braided) (8.25") (Use as r equired) |
| 72 | 30705 | | Fuel Line (Braided) (16") (Use as required) |
| 72 | 30962 | | Fuel Line (Braided) (32") (Use as req uired) |
| 72 | 30965 | | Fuel Line (Braided) (48") (Use as req uired) |
| 119 | 28534 | | Pipe Plug, 1/8-27 (Use as required) |
| 119 | 9556 | | Plug, Pipe, 1/8-27 (Use as required) |
| 122B | 34065 | | Bracket, Air cleaner |
| 122C | 32907B | | Bracket, Air cleaner |
| 123A | 32008 | | Element, Air cleaner |
| 172 | 31990 | | Bracket, Choke control |
| 184 | 27793 | | Clip, Conduit |
| 185 | 28942 | | Screw, 10-32 x 3/8" |