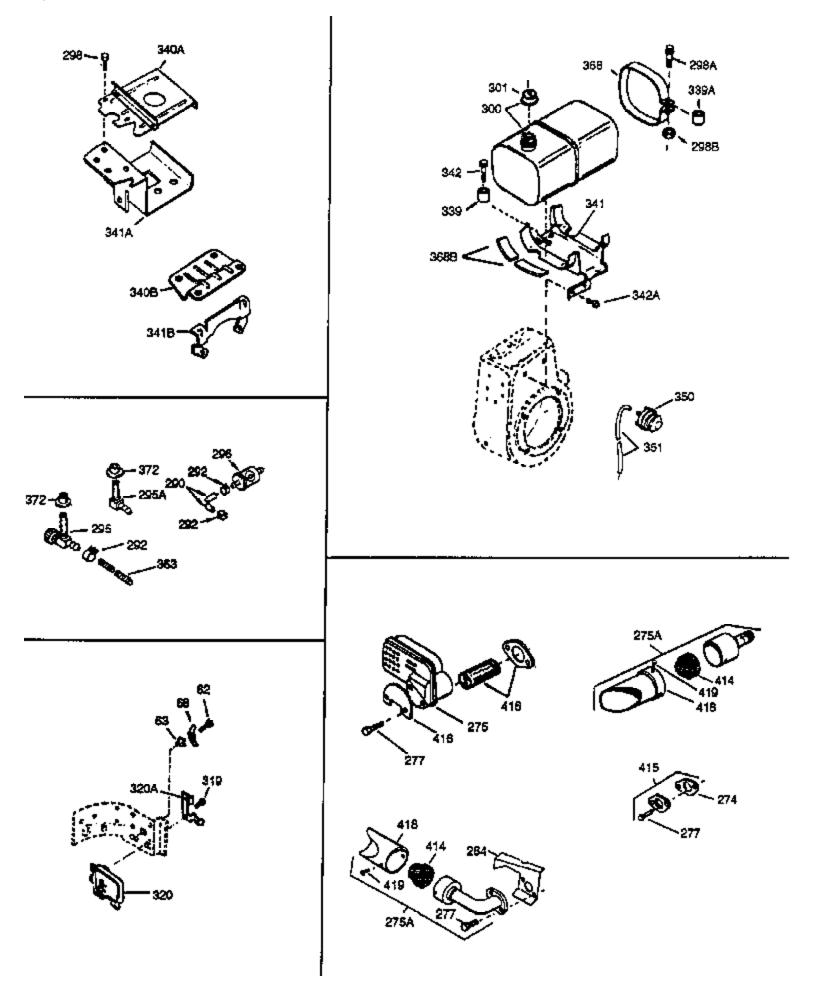


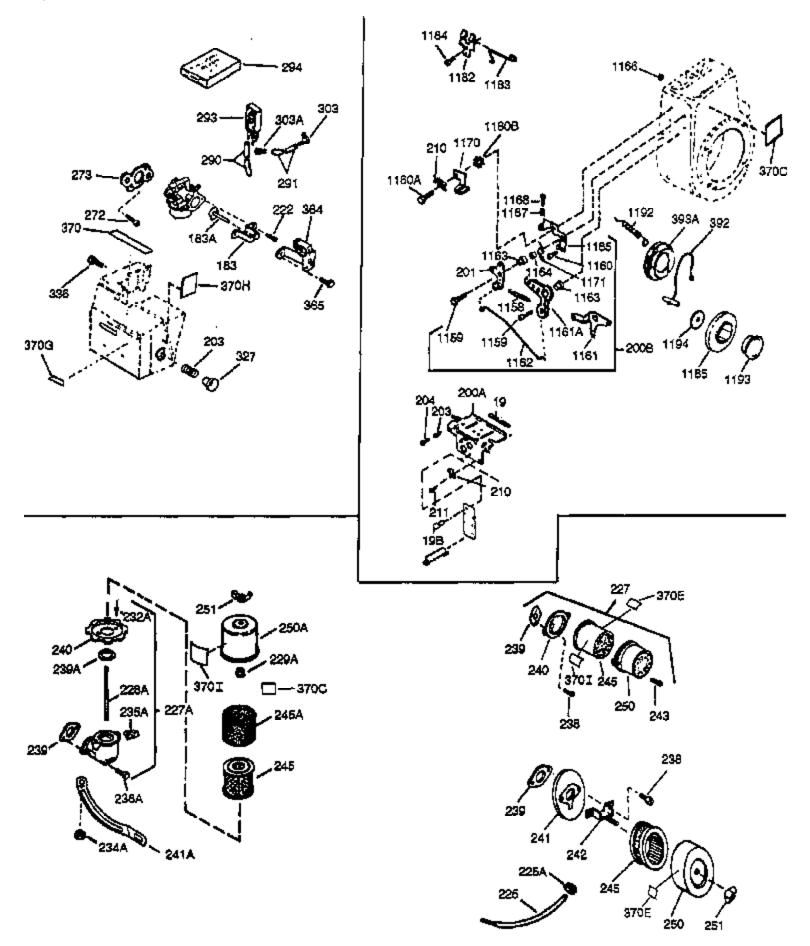
| Ref # | Part Number Qty |   |
|-------|-----------------|---|
| 1     | 34096C          | Cylinder (CI liner)(3-5/16")(Incl.2,20,41,43,72 & 119)      |
| 2     | 27652           | Pin, Dowel  |
| 3     | 650820          | Screw, 1/4-20 x 1/2"  |
|       | 30968           | Nipple, Oil drain   |
|       | 30969           | Cap, Oil drain  |
|       | 30699C          | Rod Assy., Governor (Incl. 15A & 15B)                       |
|       | 650494          | Screw, 6-40 x 5/16"   |
|       |                 | •   |
|       | 30700           | Yoke, Governor  |
|       | 33454           | Governor Lever Assy.  |
|       | 29916           | Clamp, Governor lever                                       |
|       | 650548          | Screw, 8-32 x 5/16"   |
| 20    | 32630           | Seal, Oil   |
| 25    | 29536           | Blower Housing Baffle (Without electric starter knockout)   |
|       |                 | (Use as required)   |
| 25    | 35256A          | Blower Housing Baffle (With electric starter knockout) (Use |
|       |                 | as required)  |
| 26    | 650561          | Screw, 1/4-20 x 5/8"  |
| 30    | 33719B          | Crankshaft (Incl. 108 & 109)                                |
|       | 29826           | Screw, 10-32 x 3/4"   |
|       | 29918           | Lockwasher, #8 E.T.   |
|       | 30322           | Nut & Lockwasher, 8-32                                      |
|       | 29216           | Locknut, 10-32  |
|       | 29642           | Ring, Retaining   |
|       | 34543           |   |
|       |                 | Piston, Pin & Ring Set (Std.) (3-3/16 ")                    |
|       | 34544           | Piston, Pin & Ring Set (.010" OS)                           |
|       | 34545           | Piston, Pin & Ring Set (.020" OS)                           |
|       | 34031B          | Piston & Pin Ass'y. (Std.)(3-3/16")(I ncl.43)               |
|       | 34032B          | Piston & Pin Ass'y. (.010" OS) (Incl. 43)                   |
|       | 34033B          | Piston & Pin Ass'y. (.020" OS) (Incl. 43)                   |
| 42    | 34037           | Ring Set (Std.) (3-3/16" Bore)                              |
| 42    | 34038           | Ring Set (.010" OS)   |
| 42    | 34039           | Ring Set (.020" OS)   |
| 43    | 27888           | Ring, Piston Pin retaining                                  |
|       | 32591C          | Rod Assy., Connecting (Incl. 46, 47 & 49)                   |
|       | 650662C         | Bolt, Connecting rod (2 pieces)                             |
|       | 650662C         | Bolt, Connecting rod (2 pieces)                             |
|       | 34034           | Lifter, Valve   |
|       | 34242           |   |
|       |                 | Dipper, Oil   |
|       | 34143           | Camshaft (MCR)  |
|       | 33273A          | Extension, Blower housing                                   |
|       | 34126           | Bracket, Grommet mounting                                   |
|       | 650760          | Screw, 8-32 x 3/8"  |
| 63    | 28545           | Grommet, Plastic  |
| 65    | 650128          | Screw, 10-24 x 1/2"   |
|       | 35262           | * Gasket, Flange  |
|       | 33367B          | Cover, Cylinder (Incl. 71, 75 & 80)                         |
|       | 33368           | Bushing, Crankshaft   |
|       | 27642           | Plug, Oil drain   |
|       | 31950           | Seal, Oil   |
|       |                 |   |
|       | 31845           | Shaft, Mechanical governor                                  |
|       | 30590A          | Washer, Flat  |
|       | 30591           | Gear Assy., Governor (Incl. 81)                             |
|       | 30588A          | Spool, Governor   |
| 84    | 29193           | Ring, Retaining   |
| 86    | 650833          | Screw, 1/4-20 x 1-3/16 (Use as requir ed)                   |
|       | 650832          | Screw, 1/4-20 x 1-11/16" (Use as required)                  |
| 01    |                 |   |

|                           |         | Qty | Description   |
|---------------------------|---------|-----|---|
|                           | 650815  |     | Washer, Belleville  |
| 93                        | 8116    |     | Nut, Hex  |
| 101                       | 610118  |     | Cover, Spark plug   |
| 103                       | 650489  |     | Screw, 1/4-20 x 5/8"  |
|                           | 29783   |     | Pin, Crankshaft gear (Only serviceable when gear is pinned                            |
| 100                       | 20.00   |     | to crank.)  |
|                           | 33245   |     | Gear, Crankshaft  |
| 110                       | 34240   |     | Ground Wire   |
| 119                       | 34041A  |     | * Gasket, Cylinder head   |
| 120                       | 34030A  |     | Head, Cylinder  |
| 125                       | 27878A  |     | Exhaust Valve (Std.) (Incl. 151)  |
| 125                       | 27880A  |     | Exhaust Valve (1/32" OS) (Ind. 151)   |
|                           | 34035   |     | Intake Valve (Std.) (Incl. 151)   |
|                           | 34036   |     | Intake Valve (1/32" OS) (Incl. 151)   |
|                           | 650691  |     | Washer (Do not use with No. 6021A scr ew.)  |
|                           |         |     |   |
|                           | 650690  |     | Washer, Belleville (Use as required)  |
|                           | 650727  |     | Screw, 5/16-18 x 1-3/4 (Use as required)  |
| 130                       | 6021A   |     | Screw, 5/16-18 x 1-1/2" (Use as required, but do notuse No.                           |
|                           |         |     | 650691 washer.)   |
| 130                       | 650711  |     | Screw, 5/16-18 x 1-5/8 " (Use as required) (Can use 6021A but discard 650691 washer.) |
| 120                       | 650694A |     | Screw, 5/16-18 x 2" (Use as required)   |
|                           | 650713  |     | Screw, 5/16-18 x 5/8"   |
|                           |         |     |   |
|                           | 650737  |     | Screw, 1/4-20 x 1/2" (Use as required )   |
|                           | 650738  |     | Screw, 1/4-20 x 5/8 (Use as required)   |
|                           | 650890  |     | Washer, Internal Lock   |
|                           | 33636   |     | Resistor Spark Plug   |
|                           | 33369   |     | Bracket, Governor gear  |
| 140                       | 650836  |     | Screw, 10-24 x 1/2"   |
| 149                       | 27882   |     | Cap, Upper valve spring   |
| 150                       | 27881   |     | Spring, Valve   |
| 151                       | 32581   |     | Cap, Lower valve spring   |
|                           | 27896A  |     | * Gasket, Breather  |
|                           | 28423   |     | Body, Breather  |
|                           | 28424   |     | Element, Breather   |
|                           | 28425   |     | Cover, Breather   |
|                           | 35350   |     | Tube, Breather  |
|                           |         |     |   |
|                           | 650128  |     | Screw, 10-24 x 1/2"   |
|                           | 29752   |     | Nut & Lockwasher, 1/4-28  |
|                           | 30088A  |     | Screw, 1/4-28 x 1"  |
|                           | 34587   |     | Bracket, Choke  |
|                           | 33263   |     | * Gasket, Carburetor  |
|                           | 33877   |     | Pipe, Intake  |
|                           | 34667   |     | Link, Governor lever  |
| 200                       | 34664   |     | Control Bracket (Incl.19,203, 204, 20 6 & 209)  |
|                           | 31342   |     | Spring, Compression   |
|                           | 650549  |     | Screw, 5-40 x 7/16"   |
|                           | 33878   |     | Link, Governor lever-to-throttle  |
|                           | 650821  |     | Screw, 10-32 x 1/2"   |
|                           | 27793   |     | Clip, Conduit   |
|                           |         |     | •   |
| 211                       | 28942   |     | Screw, 10-32 x 3/8"   |
|                           | 3/1780  |     | Rod, Choke  |
| 219                       |         |     |   |
| 219<br>220                | 35438   |     | Knob, Control   |
| 219<br>220<br>222A        | 35438   |     | Knob, Control<br>Pop Rivet (Can be purchased locally)                                 |
| 219<br>220<br>222A<br>222 |         |     | Knob, Control   |

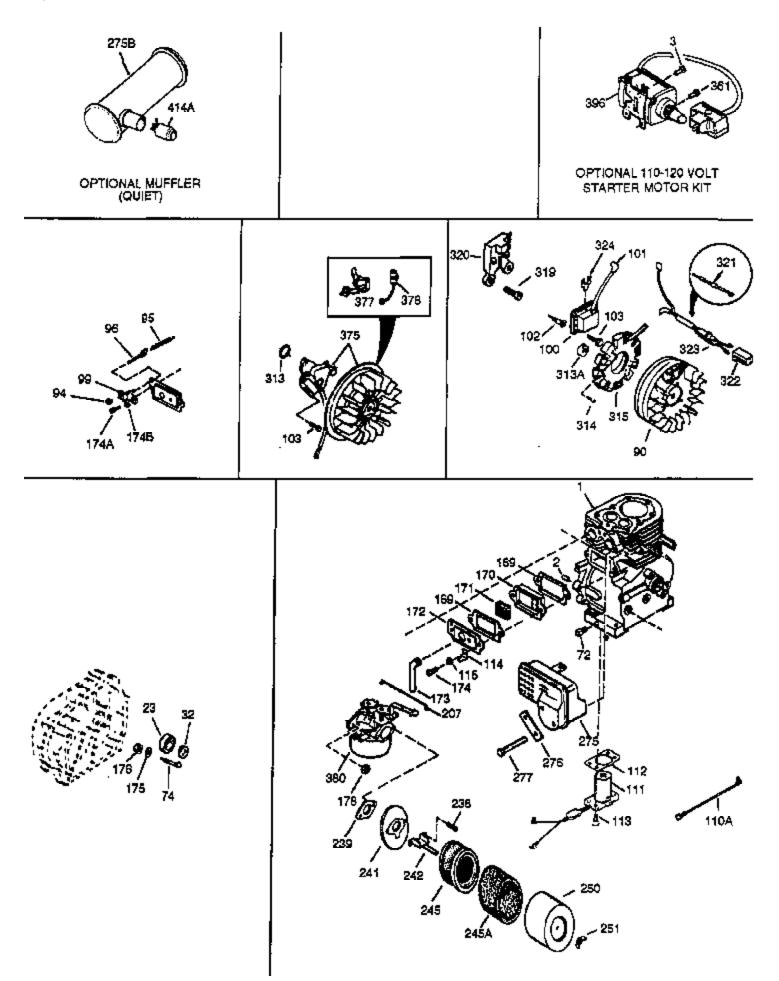
|       |                      | Description   |
|-------|----------------------|---|
|       | 27915A               | * Gasket, Intake pipe   |
|       | 34145                | Blower Housing (For electric starter)                         |
| 261   | 650788               | Screw, 5/16-18 x 3/4"   |
| 262   | 29747B               | Screw, 5/16-24 x 21/32"                                       |
| 265   | 33272B               | Cover, Cylinder head  |
| 275   | 33280A               | Muffler   |
| 276   | 31588                | Plate, Muffler locking  |
|       | 35741                | Plate, Muffler locking  |
|       | 650729               | Screw, 5/16-18 x 3-3/16" (Use as requ ired)                   |
|       | 651002               | Screw, $5/16-18 \times 4-1/4$ " (Use as required)             |
|       | 33013                | Cover, Starter bubble   |
|       | 650760               | Screw, 8-32 x 7/16"   |
|       | 33662                | Hub & Screen Assy.  |
|       | 29752                | Nut, 1/4-28   |
|       | 29774                |   |
|       |                      | Fuel Line (Braided 8-1/4")(21cm)(As r equired)                |
|       | 30962                | Fuel Line (Braided 32")(80cm)(As required)                    |
|       | 30705                | Fuel Line (Braided 16")(40cm)(As required)                    |
|       | 26460                | Fuel Line Clamp (Use as required)                             |
|       | 650665               | Screw, 1/4-15 x 7/8"  |
| 300   | 34156A               | Fuel Tank (Incl. 292 & 301) NOTE: These tanks were            |
|       |                      | builtwith different size fuel inlet openings. Tanks with the  |
|       |                      | 1-3/16" I.D. opening use fuel cap 34210. Tanks with the       |
|       |                      | 1-1/2" I.D. opening use fuel cap 35355.                       |
| 3010  | 410144B              | Fuel Cap (White Plastic)(Standard) (Use as required) (1.5"    |
| 3017  | 4101 <del>41</del> B | I.D.)   |
|       |                      | i.u.)   |
| 301A  | 33032                | Fuel Cap (Red Plastic) (Spurt Resistant, Low Profile) (Use as |
|       |                      | required) (1.5" I.D.)   |
| 3010  | 34210                | Fuel Cap (Red Plastic) (Spurt Resistant, High Profile) (Use   |
| 001/1 | 34210                | as required) (1.5" I.D.)                                      |
|       |                      | as required) (1.5 1.D.)                                       |
| 301A  | 35355                | Fuel Cap (Red Plastic)(1.75" I.D.)                            |
| 305   | 33893A               | Oil Fill Tube   |
| 307   | 33590                | "O" Ring  |
| 310   | 34011A               | Dipstick (Incl. 307)  |
| 336   | 650765               | Screw, 10-32 x 1/2"   |
|       | 34666                | Cover, Carburetor   |
|       | 31291                | Plug, Cover   |
|       | 28942                | Screw, Sems 10-32 x 3/8"                                      |
|       | 34154                | Plate, Upper fuel tank mtg.                                   |
|       | 34155                | Bracket, Lower fuel tank mtg.                                 |
|       | 650561               | Screw, 1/4-20 x 5/8"  |
|       | 34141                |   |
|       |                      | Guard, Starter  |
|       | 32576                | Seal, Snow Guard  |
|       | 650767               | Screw, 8-32 x 27/64"  |
|       | 550223               | Decal, Name   |
|       | 34589                | Decal, Choke  |
|       | 34417                | Decal, Primer   |
|       | 34416                | Decal, Instruction  |
|       | 35274                | Decal, Instruction  |
|       | 631021               | Inlet Needle, Seat & Clip Assy.                               |
| 380   | 632110               | Carburetor (Incl. 184 & 379) (Refer to Division 5, Section A, |
|       |                      | page 168 for breakdown or Fiche18B, Grid E-9)                 |
| /00   | 33279G               | * Gasket Set (Incl. items marked *)                           |
|       |                      |   |
|       | 730225               | SAE 30 4-Cycle Engine Oil (Quart)                             |
|       | 730226               | SAE 5W30 4-Cycle Engine Oil (Quart)                           |
| 422   | 35824                | Muffler Optional  |
|       |                      |   |



| Ref # | Part Number Q | ty Description  |
|-------|---------------|---|
| 37A   | 30322         | Nut & Lockwasher, 8-32  |
| 62    | 650760        | Screw, 8-32 x 3/8"  |
| 63    | 28545         | Grommet, Plastic  |
| 129   | 650727        | Screw, 5/16-18 x 1-3/4 (Use as requir ed)                     |
| 131   | 650737        | Screw, 1/4-20 x 1/2" (Use as required )                       |
| 131   | 650738        | Screw, 1/4-20 x 5/8 (Use as required)                         |
| 131A  | 650713        | Screw, 5/16-18 x 5/8"   |
| 222A  |               | Pop Rivet (Can be purchased locally)                          |
| 274   | 35865         | Gasket, Exhaust   |
| 275   | 33280A        | Muffler   |
| 277   | 650729        | Screw, 5/16-18 x 3-3/16" (Use as requ ired)                   |
| 277   | 651002        | Screw, 5/16-18 x 4-1/4" (Use as required)                     |
| 285A  | 33662         | Hub & Screen Assy.  |
| 290   | 29774         | Fuel Line (Braided 8-1/4")(21cm)(As r equired)                |
| 290   | 30962         | Fuel Line (Braided 32")(80cm)(As required)                    |
|       | 26460         | Fuel Line Clamp (Use as required)                             |
| 298   | 650665        | Screw, 1/4-15 x 7/8"  |
|       | 34156A        | Fuel Tank (Incl. 292 & 301) NOTE: These tanks were            |
|       |               | builtwith different size fuel inlet openings. Tanks with the  |
|       |               | 1-3/16" I.D. opening use fuel cap 34210. Tanks with the       |
|       |               | 1-1/2" I.D. opening use fuel cap 35355.                       |
|       |               |   |
| 301A  | 410144B       | Fuel Cap (White Plastic)(Standard) (Use as required) (1.5"    |
|       |               | I.D.)   |
| 301A  | 33032         | Fuel Cap (Red Plastic) (Spurt Resistant, Low Profile) (Use as |
| 00111 | 00002         | required) (1.5" I.D.)   |
|       |               |   |
| 301A  | 34210         | Fuel Cap (Red Plastic) (Spurt Resistant, High Profile) (Use   |
|       |               | as required) (1.5" I.D.)                                      |
| 301A  | 35355         | Fuel Cap (Red Plastic)(1.75" I.D.)                            |
|       | 34666         | Cover, Carburetor   |
|       | 31291         | Plug, Cover   |
|       | 34155         | Bracket, Lower fuel tank mtg.                                 |
|       | 650561        | Screw, 1/4-20 x 5/8"  |
|       | 570629A       | Primer Assy.  |
|       | 32180C        | •   |
|       |               | Line, Primer  |
|       | 34417         | Decal, Primer   |
|       | 33323         | Opt.Muffler Screen (Mini-Bike applica tion)                   |
|       | 730130        | Kit, Exhaust adapter (Incl. 274 & 277)                        |
|       | 33700         | Cover & Tube, Muffler (use as require d)                      |
|       | 650578        | Screw, 8-18 x 3/8" (use as required)                          |
| 421   | 730226        | SAE 5W30 4-Cycle Engine Oil (Quart)                           |
|       | 35824         | Muffler Optional  |



|                             | Part Number    |   | Description  |
|-----------------------------|----------------|---|--|
| 37A                         | 30322          | I | Nut & Lockwasher, 8-32   |
| 129                         | 650727         |   | Screw, 5/16-18 x 1-3/4 (Use as requir ed)                        |
| 131A                        | 650713         |   | Screw, 5/16-18 x 5/8"  |
|                             | 650737         |   | Screw, 1/4-20 x 1/2" (Use as required )                          |
|                             | 650738         |   | Screw, 1/4-20 x 5/8 (Use as required)                            |
|                             |                |   |  |
|                             | 34587          |   | Bracket, Choke   |
|                             | 730152         |   | Control Bracket (Incl.1158-1171)(As r eq.)                       |
|                             | 31342          |   | Spring, Compression  |
| 204                         | 650549         |   | Screw, 5-40 x 7/16"  |
| 210                         | 27793          | ( | Clip, Conduit  |
| 211                         | 28942          |   | Screw, 10-32 x 3/8"  |
|                             | 28820          |   | Screw, 10-32 x 1/2"  |
| 222A                        |                |   | Pop Rivet (Can be purchased locally)                             |
|                             |                |   |  |
| 221                         | 730127         |   | Air Cleaner Ass'y. (Incl. 238, 239, 242, 246, 250) (Use as       |
|                             |                | I | required)  |
| 2851                        | 33662          |   | Hub & Scroon Assy  |
|                             |                |   | Hub & Screen Assy.   |
|                             | 29774          |   | Fuel Line (Braided 8-1/4")(21cm)(As r equired)                   |
|                             | 30962          |   | Fuel Line (Braided 32")(80cm)(As required)                       |
| 291                         | 30705          |   | Fuel Line (Braided 16")(40cm)(As requ ired)                      |
| 293                         | 33715          |   | Impulse Fuel Pump NOTE: 34385 and 33715 (WIP)pumps               |
|                             |                | i | are replaced by 35813 and 35800 (WIP) pumps. The 33010           |
|                             |                |   | (3000 series) repair kit is still available. The 35791 repair ki |
|                             |                |   | is used with the 35813 and 35800 fuel pumps.                     |
|                             |                |   |  |
| 294                         | 35791          |   | Fuel Pump Repair Kit NOTE: 34385 and 33715 (WIP)pump             |
|                             |                |   | are replaced by 35813 and 35800 (WIP) pumps. The 33010           |
|                             |                |   | (3000 series) repair kit is still available. The 35791 repair ki |
|                             |                |   | is used with the 35813 and 35800 fuel pumps.                     |
|                             |                | 1 | is used with the 30013 and 30000 fuel purply.                    |
| 301A                        | 410144B        |   | Fuel Cap (White Plastic)(Standard) (Use as required) (1.5"       |
|                             |                |   | I.D.)  |
|                             |                |   | ,  |
| 301A                        | 33032          |   | Fuel Cap (Red Plastic) (Spurt Resistant, Low Profile) (Use a     |
|                             |                | I | required) (1.5" I.D.)  |
| 201 0                       | 34210          |   | Fuel Cap (Red Plastic) (Spurt Resistant, High Profile) (Use      |
| 30 IA                       | 34210          |   |  |
|                             |                | ć | as required) (1.5" I.D.)   |
| 3014                        | 35355          | 1 | Fuel Cap (Red Plastic)(1.75" I.D.)                               |
|                             | 32958          |   | Fitting, Fuel  |
|                             |                |   |  |
|                             | 650765         |   | Screw, 10-32 x 1/2"  |
|                             | 34666          |   | Cover, Carburetor  |
|                             | 31291          | I | Plug, Cover  |
| 364                         | 33377          | I | Bracket, Carburetor cover mtg.                                   |
| 365                         | 650767         |   | Screw, 8-32 x 27/64"   |
|                             | 34416          |   | Decal, Instruction   |
|                             | 35274          |   | Decal, Instruction   |
|                             | 34589          |   |  |
|                             |                |   | Decal, Choke   |
|                             | 34417          |   | Decal, Primer  |
|                             | 34414          |   | Decal, Warning   |
| 101                         | 730226         | ; | SAE 5W30 4-Cycle Engine Oil (Quart)                              |
| 421                         | 35824          |   | Muffler Optional   |
|                             |                |   | Screw, 10-32 x 1/2"  |
| 422                         | 30312          |   |  |
| 422<br>1159                 | 30312<br>28820 |   |  |
| 422<br>1159<br>1160         | 28820          | ; | Screw, 10-32 x 1/2"  |
| 422<br>1159<br>1160<br>1160 |                | : |  |



|      |                 | ty Description  |
|------|-----------------|---|
|      | 34096C          | Cylinder (CI liner)(3-5/16")(Incl.2,20,41,43,72 & 119)        |
| 2    | 27652           | Pin, Dowel  |
|      | 650820          | Screw, 1/4-20 x 1/2"  |
| 37A  | 30322           | Nut & Lockwasher, 8-32  |
| 72   | 27642           | Plug, Oil drain   |
| 101  | 610118          | Cover, Spark plug   |
| 103  | 650489          | Screw, 1/4-20 x 5/8"  |
| 129  | 650727          | Screw, 5/16-18 x 1-3/4 (Use as requir ed)                     |
| 131A | 650713          | Screw, 5/16-18 x 5/8"   |
|      | 650737          | Screw, 1/4-20 x 1/2" (Use as required )                       |
|      | 650738          | Screw, 1/4-20 x 5/8 (Use as required)                         |
|      | 27896A          | * Gasket, Breather  |
|      | 28423           | Body, Breather  |
|      | 28424           | Element, Breather   |
|      | 28425           | Cover, Breather   |
|      | 35350           | Tube, Breather  |
|      | 650128          | Screw, 10-24 x 1/2"   |
|      | 29752           | Nut & Lockwasher, 1/4-28                                      |
|      | 33878           | Link, Governor lever-to-throttle                              |
| 222A |                 | Pop Rivet (Can be purchased locally)                          |
|      | 391026          | Muffler (Incl. 284, 284A & 416) (This spark arrester          |
| LIOD | 001020          | mufflercan be used on any model.)                             |
|      |                 | <b>3</b> <i>i</i>   |
|      | 33280A          | Muffler   |
|      | 31588           | Plate, Muffler locking  |
|      | 35741           | Plate, Muffler locking  |
|      | 650729          | Screw, 5/16-18 x 3-3/16" (Use as requ ired)                   |
|      | 651002          | Screw, 5/16-18 x 4-1/4" (Use as requi red)                    |
|      | 33662           | Hub & Screen Assy.  |
| 301A | 410144B         | Fuel Cap (White Plastic)(Standard) (Use as required) (1.5"    |
|      |                 | I.D.)   |
| 301A | 33032           | Fuel Cap (Red Plastic) (Spurt Resistant, Low Profile) (Use as |
| 0017 |                 | required) (1.5" I.D.)   |
|      |                 |   |
| 301A | 34210           | Fuel Cap (Red Plastic) (Spurt Resistant, High Profile) (Use   |
|      |                 | as required) (1.5" I.D.)                                      |
| 301A | 35355           | Fuel Cap (Red Plastic)(1.75" I.D.)                            |
|      | 33876           | Gasket, Stator (Used only on Std. poi nt ign.)                |
|      | 34666           | Cover, Carburetor   |
|      | 31291           | Plug, Cover   |
|      | 34417           | Decal, Primer   |
|      | 610848          | Magneto (w/ring gear for 120 Volt sta rter) NOTE: The         |
| 010  | 010010          | complete magneto is not available as an assembly.             |
|      |                 | Themagneto number is shown for reference purpose only.        |
|      |                 | Order component parts individually, as shown in parts list.   |
|      |                 | (Refer to Division 5, Section B, page 28 for breakdown or     |
|      |                 | Fiche 18B, Grid F-1   |
|      |                 |   |
| 377  | 30547A          | Breaker Points (Use with Std. point i gn.)                    |
| 378  | 30548B          | Condenser   |
| 380  | 632110          | Carburetor (Incl. 184 & 379) (Refer to Division 5, Section A, |
|      |                 | page 168 for breakdown or Fiche18B, Grid E-9)                 |
| 104  | 720226          | 10  |
|      | 730226<br>35824 | SAE 5W30 4-Cycle Engine Oil (Quart)                           |
| 422  | 00024           | Muffler Optional  |
|      |                 |   |