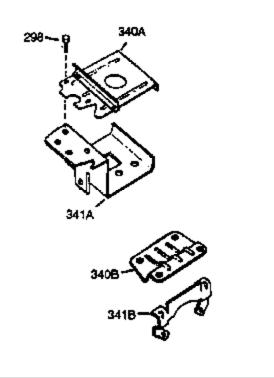
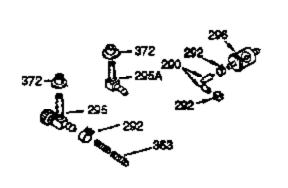


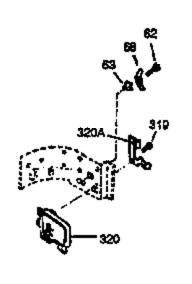
Ref #	Part Number Q	ty Description
	34096C	Cylinder (CI liner)(3-5/16")(Incl.2,20,41,43,72 & 119)
	27652	Pin, Dowel
	30700	Yoke, Governor
	30699C	·
		Rod Assy., Governor (Incl. 15A & 15B)
	650494	Screw, 6-40 x 5/16"
	33454	Governor Lever Assy.
17	29916	Clamp, Governor lever
18	650548	Screw, 8-32 x 5/16"
20	32630	Seal, Oil
	29536	Blower Housing Baffle (Without electric starter knockout)
		(Use as required)
		,
25	35256A	Blower Housing Baffle (With electric starter knockout) (Use
		as required)
26	650561	Screw, 1/4-20 x 5/8"
	33720B	Crankshaft (Incl. 108 & 109)
	29826	Screw, 10-32 x 3/4"
		•
	29918	Lockwasher, #8 E.T.
	30322	Nut & Lockwasher, 8-32
	29216	Locknut, 10-32
38	29642	Ring, Retaining
40	34543	Piston, Pin & Ring Set (Std.) (3-3/16 ")
40	34544	Piston, Pin & Ring Set (.010" OS)
40	34545	Piston, Pin & Ring Set (.020" OS)
	34031B	Piston & Pin Ass'y. (Std.)(3-3/16")(I ncl.43)
	34032B	Piston & Pin Ass'y. (.010" OS) (Incl. 43)
	34033B	Piston & Pin Ass'y. (.020" OS) (Incl. 43)
		• , , , ,
	34037	Ring Set (Std.) (3-3/16" Bore)
	34038	Ring Set (.010" OS)
	34039	Ring Set (.020" OS)
	27888	Ring, Piston Pin retaining
45	32591C	Rod Assy., Connecting (Incl. 46, 47 & 49)
46	650662C	Bolt, Connecting rod (2 pieces)
47	650662C	Bolt, Connecting rod (2 pieces)
48	34034	Lifter, Valve
49	34242	Dipper, Oil
	32590	Plate, Lock & Oil dipper (This plate can be replaced by No.
10/1	02000	34242 Oil dipper but No. 650662C screws must be used)
		• • • • • • • • • • • • • • • • • • • •
50	34143	Camshaft (MCR)
60	33273A	Extension, Blower housing
65	650128	Screw, 10-24 x 1/2"
	35262	* Gasket, Flange
	33626B	Cyl.Cover (Incl.71,75,80,179,180,220, 221)
	27642	Plug, Oil drain
	33625	Seal, Oil
		·
	31845	Shaft, Mechanical governor
	30590A	Washer, Flat
	30591	Gear Assy., Governor (Incl. 81)
	30588A	Spool, Governor
	29193	Ring, Retaining
86	650833	Screw, 1/4-20 x 1-3/16 (Use as requir ed)
87	650832	Screw, 1/4-20 x 1-11/16" (Use as required)
	32589	Key, Flywheel
	650815	Washer, Belleville
	8116	Nut, Hex
	27276	Cover, Spark plug
		• • •
103	650489	Screw, 1/4-20 x 5/8"

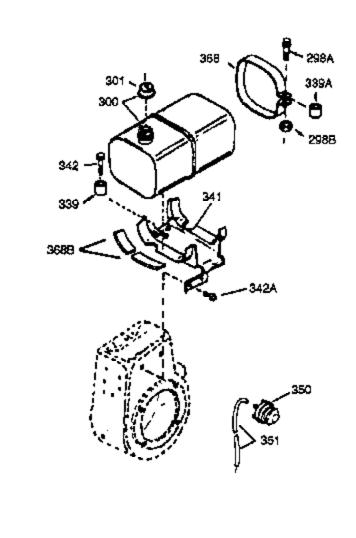
Ref #	Part Number	Qty	Description
	29783		Pin, Crankshaft gear (Only serviceable when gear is pinned to crank.)
119 120 125 125 126 126 127 128 129	33245 34041A 34030A 27878A 27880A 34035 34036 650691 650690 650727 6021A		Gear, Crankshaft * Gasket, Cylinder head Head, Cylinder Exhaust Valve (Std.) (Incl. 151) Exhaust Valve (1/32" OS) (Incl. 151) Intake Valve (Std.) (Incl. 151) Intake Valve (1/32" OS) (Incl. 151) Washer (Do not use with No. 6021A scr ew.) Washer, Belleville (Use as required) Screw, 5/16-18 x 1-3/4 (Use as required, but do notuse No. 650691 washer.)
130	650711		Screw, 5/16-18 x 1-5/8 " (Use as required) (Can use 6021A but discard 650691 washer.)
131 131A 133 134 135 139 140 149 150 151 169 170 171 172 173 174 178 182 184 185 186 207 210 222A 223 224 250B 260 261 262 275 276	650694A 650737 650738 650713 650890 30747 33636 33369 650836 27882 27881 32581 27896A 28423 28424 28425 35350 650128 29752 30088A 33263 33877 33372 33878 27793 650378 27915A 33269A 33375D 650788 29747B 33272B 33272B		Screw, 5/16-18 x 2" (Use as required) Screw, 1/4-20 x 1/2" (Use as required) Screw, 1/4-20 x 5/8 (Use as required) Screw, 5/16-18 x 5/8" Washer, Internal Lock Clip, Spark plug shorting Resistor Spark Plug Bracket, Governor gear Screw, 10-24 x 1/2" Cap, Upper valve spring Spring, Valve Cap, Lower valve spring * Gasket, Breather Body, Breather Element, Breather Cover, Breather Tube, Breather Screw, 10-24 x 1/2" Nut & Lockwasher, 1/4-28 Screw, 10-24 x 1/2" Nut & Lockwasher, 1/4-28 Screw, 1/4-28 x 1" * Gasket, Carburetor Pipe, Intake Link, Governor lever-to-bellcrank Link, Governor lever-to-throttle Clip, Conduit Pop Rivet (Can be purchased locally) Screw, Torx T-30, 5/16-18 x 1-1/8" * Gasket, Intake pipe Cover, Air cleaner Blower Housing (For electric starter) Screw, 5/16-24 x 21/32" Cover, Cylinder head Muffler Plate, Muffler locking
277 277 281	35741 650729 651002 33013 650760		Plate, Muffler locking Screw, 5/16-18 x 3-3/16" (Use as required) Screw, 5/16-18 x 4-1/4" (Use as required) Cover, Starter bubble Screw, 8-32 x 7/16"

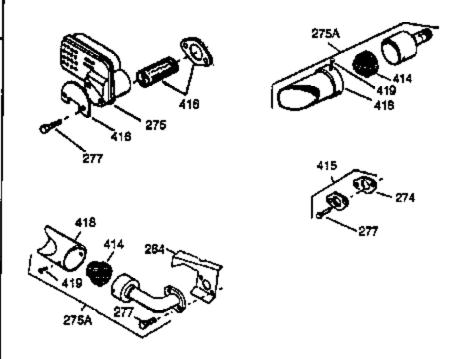
Ref #	Part Number	Qty	Description
	33286		Hub & Screen Assy.
	29774		Fuel Line (Braided 8-1/4")(21cm)(As r equired)
	30962		Fuel Line (Braided 32")(80cm)(As requ ired)
	30705		Fuel Line (Braided 16")(40cm)(As required)
	26460		Fuel Line Clamp (Use as required)
	650665		Screw, 1/4-15 x 7/8"
300	34156A		Fuel Tank (Incl. 292 & 301) NOTE: These tanks were builtwith different size fuel inlet openings. Tanks with the 1-3/16" I.D. opening use fuel cap 34210. Tanks with the 1-1/2" I.D. opening use fuel cap 35355.
301A	410144B		Fuel Cap (White Plastic)(Standard) (Use as required) (1.5" I.D.)
301A	33032		Fuel Cap (Red Plastic) (Spurt Resistant, Low Profile) (Use as required) (1.5" I.D.)
301A	34210		Fuel Cap (Red Plastic) (Spurt Resistant, High Profile) (Use as required) (1.5" I.D.)
301A	35355		Fuel Cap (Red Plastic)(1.75" I.D.)
	29673		* Gasket, Oil filler
310	31297		Dipstick (Incl. 307)
338A	31291		Plug, Cover
	34154		Plate, Upper fuel tank mtg.
	34155		Bracket, Lower fuel tank mtg.
	650561		Screw, 1/4-20 x 5/8"
	550223		Decal, Name
	34346		Decal, Instruction
	35274		Decal, Instruction
	631021		Inlet Needle, Seat & Clip Assy.
380	631931		Carburetor (Incl. 184 & 379) (Refer to Division 5, Section A, page 140 for breakdown Grid E-3)
400	33279G		* Gasket Set (Incl. items marked *)
	730225		SAE 30 4-Cycle Engine Oil (Quart)
	730226		SAE 5W30 4-Cycle Engine Oil (Quart)
422	35824		Muffler Optional



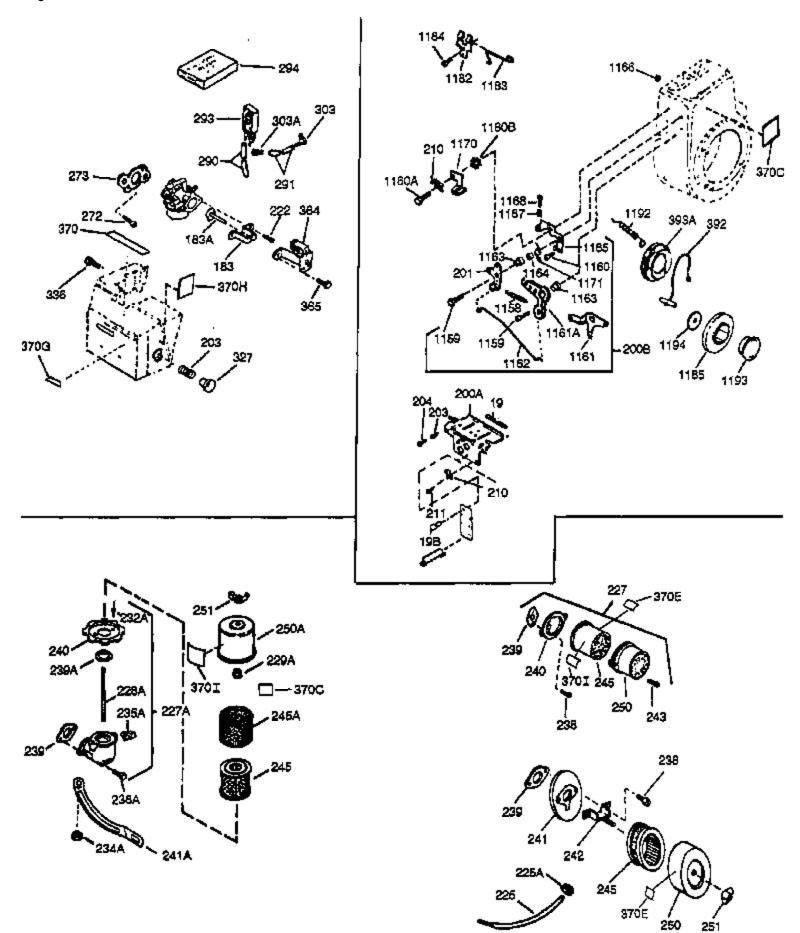






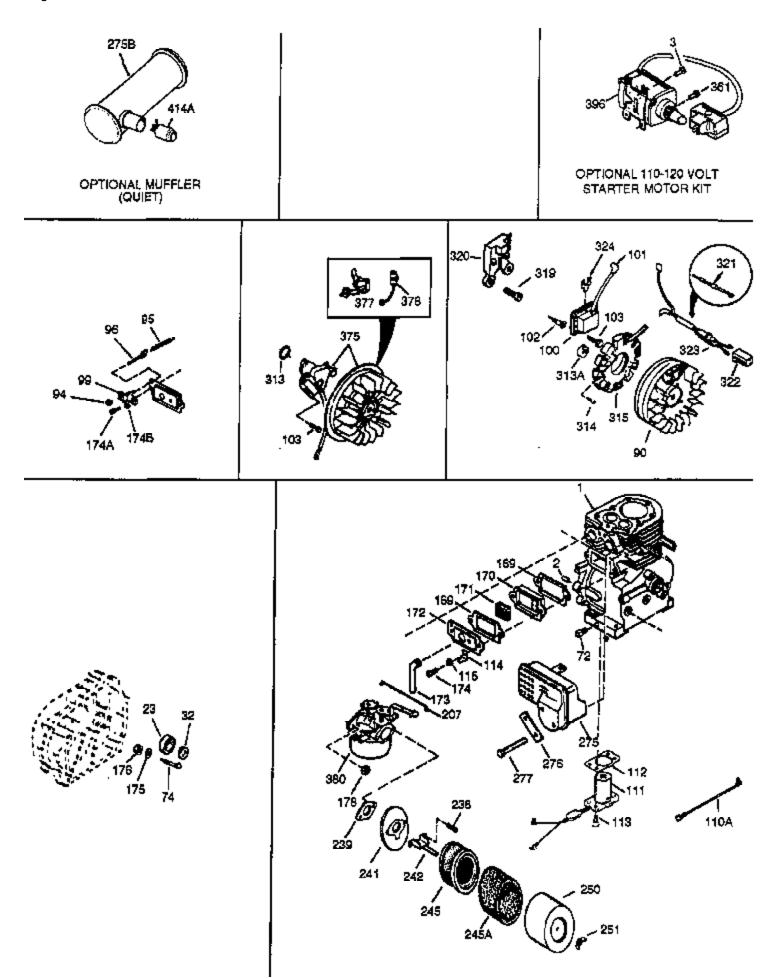


37A 30322 129 650727 129 650727 131A 650713 131 650737 131 650738 131 650738 1322A 129 650729 131 650738 131 650738 131 650738 131 650738 131 650738 131 650738 131 650738 131 650738 131 650738 131 650738 131 650738 131 650738 131 650738 131 650738 131 650738 131 650738 131 650738 131 650738 131 650738 131 650738 131 650738 131 650738 131 650738 131 650738 131 650738 131 650738 132 65085 133 650738 131 650739 131 650739 132 65074 131 650739 132 65074 133 650739 133 65074 133 650739 134 65074 135 650729 135 650729 136 76 76 78 78 78 78 78 78 78 78 78 78 78 78 78
131A 650713 131 650737 131 650738 131 650738 1322A 13250B 13269A 13250B 13280A 1327 650729 13280A 13285A 133286 133286 133286 133286 133286 133286 133286 133286 133286 133286 133286 133286 133286 133286 133286 133286 133286 133286 133286 133286 133286 133286 133286 133286 133286 133286 133286 133286 133286 133286 133286 133286 133286 133286 133286 133286 133286 133286 133286 133286 133286 133286 133286 133286 133286 133286 133286 133286 133286 133286 133286 133286 133286 133286 133286 133286 133286 133286 133286 133286 133286 133286 133286 133286 133286 133286 133286 133286 133286 133286 133286 133286 133286 133286 133286 133286 133286 133286 133286 133286 133286 133286 133286 133286 133286 133286 133286 133286 133286 133286 133286 133286 133286 133286 133286 133286 133286 133286 133286 133286 133286 133286 133286 133286 133286 133286 133286 133286 133286 133286 133286 133286 133286 133286 133286 133286 133286 133286 133286 133286 133286 133286 133286 133286 133286 133286 133286 133286 133286 133286 133286 133286 133286 133286 133286 133286 133286 133286 133286 133286 133286 133286 133286 133286 133286 133286 133286 133286 133286 133286 133286 133286 133286 133286 133286 133286 133286 133286 133286 133286 133286 133286 133286 133286 133286 133286 133286 133286 133286 133286 133286 133286 133286 133286 133286 133286 133286 133286 133286 133286 133286 133286 133286 133286 133286 133286 133286 133286 133286 133286 133286 133286 133286 133286 133286 133286 133286 133286 133286 133286 133286 133286 133286 133286 133286 133286 133286 133286 133286 133286 133286 133286 133286 133286 133286 133286 133286 133286 133286 133286 133286 133286 133286 133286 133286 133286 133286 133286 133286 133286 133286 133286 133286 133286 133286 133286 133286 133286 133286 133286 133286 133286 133286 133286 133286 133286 133286 133286 133286 133286 133286 133286 133286 133286 133286 133286 133286 133286 133286 133286 133286 133286 133286 133286 133286 133286 133286 133286 133286 133286 133286 133286 133286 133286 133286 133286 133286 13
131 650737 Screw, 1/4-20 x 1/2" (Use as required) 131 650738 Screw, 1/4-20 x 5/8 (Use as required) 222A Pop Rivet (Can be purchased locally) 250B 33269A Cover, Air cleaner 274 35865 Gasket, Exhaust 275 33280A Muffler 277 650729 Screw, 5/16-18 x 3-3/16" (Use as required) 276 651002 Screw, 5/16-18 x 4-1/4" (Use as required) 285A 33286 Hub & Screen Assy. 290 29774 Fuel Line (Braided 8-1/4")(21cm)(As r equired) 290 30962 Fuel Line (Braided 32")(80cm)(As required) 292 26460 Fuel Line Clamp (Use as required) 298 650665 Screw, 1/4-15 x 7/8" 300 34156A Fuel Tank (Incl. 292 & 301) NOTE: These tanks were builtwith different size fuel inlet openings. Tanks with the
131 650738 Screw, 1/4-20 x 5/8 (Use as required) 222A Pop Rivet (Can be purchased locally) 250B 33269A Cover, Air cleaner 274 35865 Gasket, Exhaust 275 33280A Muffler 277 650729 Screw, 5/16-18 x 3-3/16" (Use as required) 285A 33286 Hub & Screen Assy. 290 29774 Fuel Line (Braided 8-1/4")(21cm)(As r equired) 290 29062 Fuel Line (Braided 32")(80cm)(As required) 292 26460 Fuel Line Clamp (Use as required) 298 650665 Screw, 1/4-15 x 7/8" 300 34156A Fuel Tank (Incl. 292 & 301) NOTE: These tanks were builtwith different size fuel inlet openings. Tanks with the 1-3/16" I.D. opening use fuel cap 34210. Tanks with the
131 650738 Screw, 1/4-20 x 5/8 (Use as required) 222A Pop Rivet (Can be purchased locally) 250B 33269A Cover, Air cleaner 274 35865 Gasket, Exhaust 275 33280A Muffler 277 650729 Screw, 5/16-18 x 3-3/16" (Use as required) 285A 33286 Hub & Screen Assy. 290 29774 Fuel Line (Braided 8-1/4")(21cm)(As r equired) 290 30962 Fuel Line (Braided 32")(80cm)(As required) 292 26460 Fuel Line Clamp (Use as required) 298 650665 Screw, 1/4-15 x 7/8" 300 34156A Fuel Tank (Incl. 292 & 301) NOTE: These tanks were builtwith different size fuel inlet openings. Tanks with the 1-3/16" I.D. opening use fuel cap 34210. Tanks with the
250B 33269A Cover, Air cleaner 274 35865 Gasket, Exhaust Muffler 275 33280A Muffler 277 650729 Screw, 5/16-18 x 3-3/16" (Use as requ ired) 277 651002 Screw, 5/16-18 x 4-1/4" (Use as requi red) 285A 33286 Hub & Screen Assy. 290 29774 Fuel Line (Braided 8-1/4")(21cm)(As r equired) 290 30962 Fuel Line (Braided 32")(80cm)(As requ ired) 291 26460 Fuel Line Clamp (Use as required) 292 26460 Fuel Line Clamp (Use as required) 293 650665 Screw, 1/4-15 x 7/8" 294 301 NOTE: These tanks were builtwith different size fuel inlet openings. Tanks with the
274 35865 Gasket, Exhaust 275 33280A Muffler 277 650729 Screw, 5/16-18 x 3-3/16" (Use as requ ired) 277 651002 Screw, 5/16-18 x 4-1/4" (Use as requi red) 285A 33286 Hub & Screen Assy. 290 29774 Fuel Line (Braided 8-1/4")(21cm)(As r equired) 290 30962 Fuel Line (Braided 32")(80cm)(As requ ired) 292 26460 Fuel Line Clamp (Use as required) 298 650665 Screw, 1/4-15 x 7/8" 300 34156A Fuel Tank (Incl. 292 & 301) NOTE: These tanks were builtwith different size fuel inlet openings. Tanks with the 1-3/16" I.D. opening use fuel cap 34210. Tanks with the
275 33280A Muffler 277 650729 Screw, 5/16-18 x 3-3/16" (Use as requ ired) 277 651002 Screw, 5/16-18 x 4-1/4" (Use as requi red) 285A 33286 Hub & Screen Assy. 290 29774 Fuel Line (Braided 8-1/4")(21cm)(As r equired) 290 30962 Fuel Line (Braided 32")(80cm)(As requ ired) 292 26460 Fuel Line Clamp (Use as required) 298 650665 Screw, 1/4-15 x 7/8" 300 34156A Fuel Tank (Incl. 292 & 301) NOTE: These tanks were builtwith different size fuel inlet openings. Tanks with the
277 650729 Screw, 5/16-18 x 3-3/16" (Use as requi ired) 277 651002 Screw, 5/16-18 x 4-1/4" (Use as requi red) 285A 33286 Hub & Screen Assy. 290 29774 Fuel Line (Braided 8-1/4")(21cm)(As r equired) 290 30962 Fuel Line (Braided 32")(80cm)(As requ ired) 292 26460 Fuel Line Clamp (Use as required) 298 650665 Screw, 1/4-15 x 7/8" 300 34156A Fuel Tank (Incl. 292 & 301) NOTE: These tanks were builtwith different size fuel inlet openings. Tanks with the
277 651002 Screw, 5/16-18 x 4-1/4" (Use as requi red) 285A 33286 Hub & Screen Assy. 290 29774 Fuel Line (Braided 8-1/4")(21cm)(As r equired) 290 30962 Fuel Line (Braided 32")(80cm)(As required) 292 26460 Fuel Line Clamp (Use as required) 298 650665 Screw, 1/4-15 x 7/8" 300 34156A Fuel Tank (Incl. 292 & 301) NOTE: These tanks were builtwith different size fuel inlet openings. Tanks with the 1-3/16" I.D. opening use fuel cap 34210. Tanks with the
285A 33286 290 29774 291 Even Line (Braided 8-1/4")(21cm)(As r equired) Fuel Line (Braided 32")(80cm)(As required) Fuel Line Clamp (Use as required) Fuel Line Clamp (Use as required) Screw, 1/4-15 x 7/8" Fuel Tank (Incl. 292 & 301) NOTE: These tanks were builtwith different size fuel inlet openings. Tanks with the 1-3/16" I.D. opening use fuel cap 34210. Tanks with the
290 29774 290 30962 291 Fuel Line (Braided 8-1/4")(21cm)(As r equired) Fuel Line (Braided 32")(80cm)(As required) Fuel Line (Braided 8-1/4")(21cm)(As r equired) Fuel Line (Braided 32")(80cm)(As required)
290 30962 Fuel Line (Braided 32")(80cm)(As requ ired) 292 26460 Fuel Line Clamp (Use as required) 298 650665 Screw, 1/4-15 x 7/8" 300 34156A Fuel Tank (Incl. 292 & 301) NOTE: These tanks were builtwith different size fuel inlet openings. Tanks with the 1-3/16" I.D. opening use fuel cap 34210. Tanks with the
290 30962 Fuel Line (Braided 32")(80cm)(As requ ired) 292 26460 Fuel Line Clamp (Use as required) 298 650665 Screw, 1/4-15 x 7/8" 300 34156A Fuel Tank (Incl. 292 & 301) NOTE: These tanks were builtwith different size fuel inlet openings. Tanks with the 1-3/16" I.D. opening use fuel cap 34210. Tanks with the
298 650665 Screw, 1/4-15 x 7/8" 300 34156A Fuel Tank (Incl. 292 & 301) NOTE: These tanks were builtwith different size fuel inlet openings. Tanks with the 1-3/16" I.D. opening use fuel cap 34210. Tanks with the
300 34156A Fuel Tank (Incl. 292 & 301) NOTE: These tanks were builtwith different size fuel inlet openings. Tanks with the 1-3/16" I.D. opening use fuel cap 34210. Tanks with the
builtwith different size fuel inlet openings. Tanks with the 1-3/16" I.D. opening use fuel cap 34210. Tanks with the
builtwith different size fuel inlet openings. Tanks with the 1-3/16" I.D. opening use fuel cap 34210. Tanks with the
1-3/16" I.D. opening use fuel cap 34210. Tanks with the
1-1/2" I.D. opening use fuel cap 35355.
301A 410144B Fuel Cap (White Plastic)(Standard) (Use as required) (1.5"
I.D.)
·
301A 33032 Fuel Cap (Red Plastic) (Spurt Resistant, Low Profile) (Use as
required) (1.5" I.D.)
301A 34210 Fuel Cap (Red Plastic) (Spurt Resistant, High Profile) (Use
as required) (1.5" I.D.)
301A 35355 Fuel Cap (Red Plastic)(1.75" I.D.)
306 29673 * Gasket, Oil filler
338A 31291 Plug, Cover
341 34155 Bracket, Lower fuel tank mtg.
342 650561 Screw, 1/4-20 x 5/8" 414 33333 Opt Muffler Screen (Mini Bike applies tion)
414 33323 Opt.Muffler Screen (Mini-Bike applica tion)
415 730130 Kit, Exhaust adapter (Incl. 274 & 277)
418 33700 Cover & Tube, Muffler (use as require d)
419 650578 Screw, 8-18 x 3/8" (use as required)
421 730226 SAE 5W30 4-Cycle Engine Oil (Quart)
422 35824 Muffler Optional



Ref #	Part Number Q	ty Description
	30322	Nut & Lockwasher, 8-32
	650727	Screw, 5/16-18 x 1-3/4 (Use as requir ed)
	650713	Screw, 5/16-18 x 5/8"
	650737	Screw, 1/4-20 x 1/2" (Use as required)
	650738	Screw, 1/4-20 x 5/8 (Use as required)
	730152	Control Bracket (Incl.1158-1171)(As r eq.)
		, , , , , , , , , , , , , , , , , , , ,
	30201A	Lever, Speed control
	27793	Clip, Conduit
222A	700407	Pop Rivet (Can be purchased locally)
221	730127	Air Cleaner Ass'y. (Incl. 238, 239, 242, 246, 250) (Use as required)
238	28820	Screw, 10-32 x 1/2"
239	27272A	* Gasket, Air cleaner
	33266	Bracket, Air cleaner
	33267	Bracket, Air cleaner
	33268	Element, Air cleaner
	33269A	Cover, Air cleaner
	650513	Nut, Wing 1/4-20
	33286	Hub & Screen Assy.
	29774	
		Fuel Line (Braided 8-1/4")(21cm)(As r equired)
	30962	Fuel Line (Braided 32")(80cm)(As required)
	30705	Fuel Line (Braided 16")(40cm)(As requ ired)
293	33715	Impulse Fuel Pump NOTE: 34385 and 33715 (WIP)pumps
		are replaced by 35813 and 35800 (WIP) pumps. The 33010
		(3000 series) repair kit is still available. The 35791 repair kit
		is used with the 35813 and 35800 fuel pumps.
294	35791	Fuel Pump Repair Kit NOTE: 34385 and 33715 (WIP)pumps
20.	30.01	are replaced by 35813 and 35800 (WIP) pumps. The 33010
		(3000 series) repair kit is still available. The 35791 repair kit
		is used with the 35813 and 35800 fuel pumps.
		···
301A	410144B	Fuel Cap (White Plastic)(Standard) (Use as required) (1.5"
		I.D.)
201Λ	33032	Fuel Cap (Red Plastic) (Spurt Resistant, Low Profile) (Use as
30 IA	33032	required) (1.5" I.D.)
		required) (1.3 1.D.)
301A	34210	Fuel Cap (Red Plastic) (Spurt Resistant, High Profile) (Use
		as required) (1.5" I.D.)
3∩1∆	35355	Fuel Cap (Red Plastic)(1.75" I.D.)
	32958	Fitting, Fuel
	29673	* Gasket, Oil filler
	31291 34346	Plug, Cover
	34346	Decal, Instruction
	35274	Decal, Instruction
	590343	Rope & Handle, Starter
	730226	SAE 5W30 4-Cycle Engine Oil (Quart)
	35824	Muffler Optional
	33578	Spring, Extension
	30312	Screw, 10-32 x 1/2"
	650399	Screw, 10-32 x 5/8"
	28820	Screw, 10-32 x 1/2"
1160	27070	Lockwasher
1161	30712	Lever, Bellcrank
	33372	Link, Governor lever-to-bellcrank
	29530	Bushing, Bellcrank lever
	29530	Bushing, Bell crank lever
	28562	Bushing, R.P.M adjusting lever
		<i>y y y y y y y y y y</i>

Ref # Part Number	Qty Description
1165 30199A	Speed Adjusting Bracket (Incl. 167 & 168)
1166 33450	Nut, Lock
1167 32924	Spring, Compression
1168 650688	Screw, 10-32 x 1"
1185 33816	Hub & Screen Assy.



Pof #	Part Number Qty	Description
	34096C	Cylinder (CI liner)(3-5/16")(Incl.2,20,41,43,72 & 119)
	27652	Pin, Dowel
	33627	Bearing, Ball
	33628	Washer, Thrust
	30322	Nut & Lockwasher, 8-32
72	27642	Plug, Oil drain
74	31855	Retainer, Bearing
101	27276	Cover, Spark plug
103	650489	Screw, 1/4-20 x 5/8"
	650727	Screw, 5/16-18 x 1-3/4 (Use as requir ed)
	650737	Screw, 1/4-20 x 1/2" (Use as required)
	650738	Screw, 1/4-20 x 5/8 (Use as required)
	650713	Screw, 5/16-18 x 5/8"
	27896A	•
		* Gasket, Breather
	28423	Body, Breather
	28424	Element, Breather
	28425	Cover, Breather
	35350	Tube, Breather
174	650128	Screw, 10-24 x 1/2"
175	650778	Lockwasher
176	650580	Nut, Lock
178	29752	Nut & Lockwasher, 1/4-28
207	33878	Link, Governor lever-to-throttle
222A		Pop Rivet (Can be purchased locally)
	28820	Screw, 10-32 x 1/2"
	27272A	* Gasket, Air cleaner
	33266	Bracket, Air cleaner
	33267	•
		Bracket, Air cleaner
	33268	Element, Air cleaner
	33269A	Cover, Air cleaner
	650513	Nut, Wing 1/4-20
275B	391026	Muffler (Incl. 284, 284A & 416) (This spark arrester
		mufflercan be used on any model.)
275	33280A	Muffler
	31588	
		Plate, Muffler locking
	35741	Plate, Muffler locking
	650729	Screw, 5/16-18 x 3-3/16" (Use as required)
	651002	Screw, 5/16-18 x 4-1/4" (Use as requi red)
	33286	Hub & Screen Assy.
301A	410144B	Fuel Cap (White Plastic)(Standard) (Use as required) (1.5"
		I.D.)
204 /	33032	Fuel Can (Pod Plactic) (Spurt Decistant Law Profile) (Llac as
30 IA	33032	Fuel Cap (Red Plastic) (Spurt Resistant, Low Profile) (Use as
		required) (1.5" I.D.)
301A	34210	Fuel Cap (Red Plastic) (Spurt Resistant, High Profile) (Use
		as required) (1.5" I.D.)
		. , , ,
	35355	Fuel Cap (Red Plastic)(1.75" I.D.)
306	29673	* Gasket, Oil filler
313A	33876	Gasket, Stator (Used only on Std. poi nt ign.)
338A	31291	Plug, Cover
375	610842	Magneto NOTE: The complete magneto is not available as
		an assembly. Themagneto number is shown for reference
		purpose only. Order component parts individually, as shown
		in parts list. (Refer to Division 5, Section B, page 28 for
		breakdown or Fiche 18B, Grid F-1)
		,
377	30547A	Breaker Points (Use with Std. point i gn.)

Ref #	Part Number C	ty Description
378	30548B	Condenser
380	631931	Carburetor (Incl. 184 & 379) (Refer to Division 5, Section A, page 140 for breakdown Grid E-3)
 .	730226 35824	SAE 5W30 4-Cycle Engine Oil (Quart) Muffler Optional