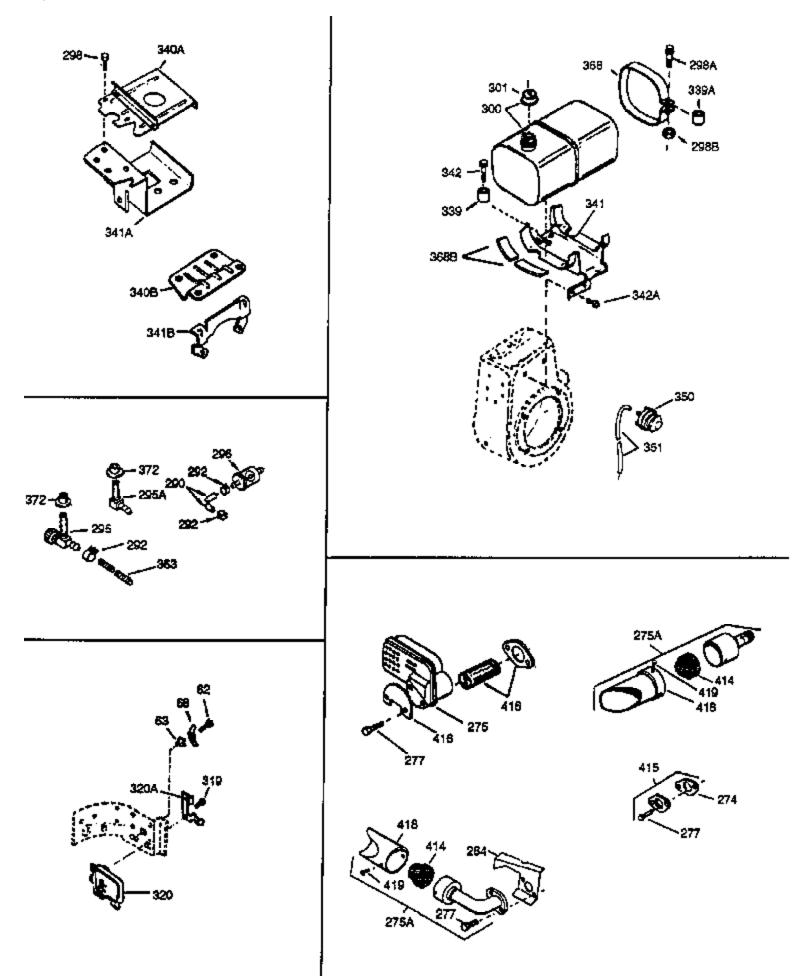


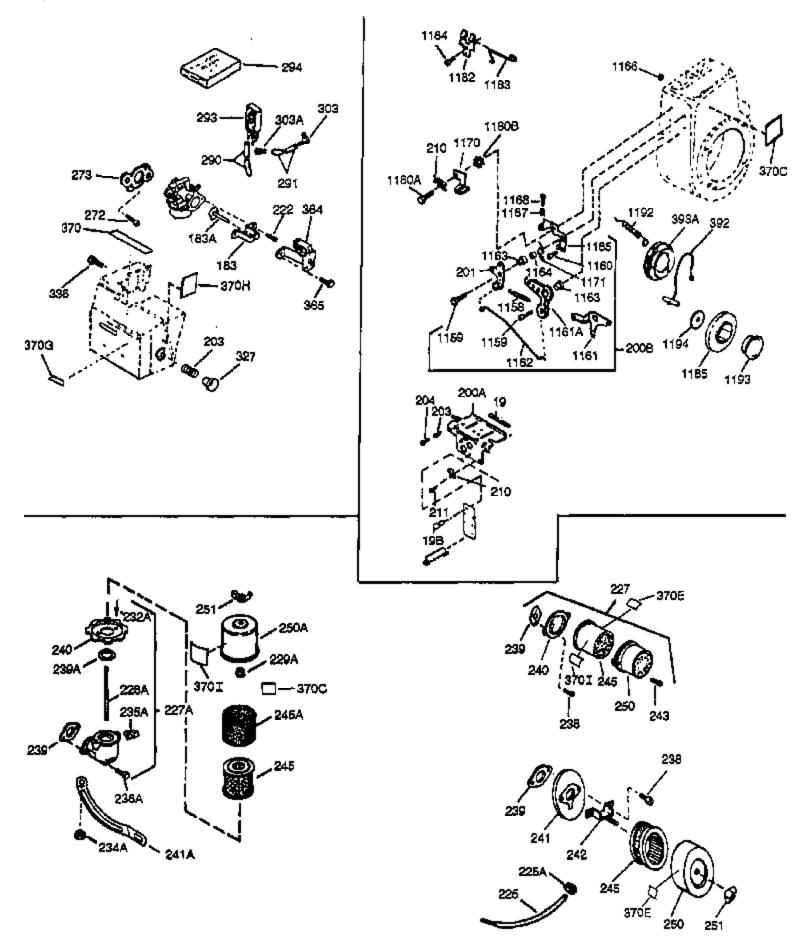
2 27652 15B 650494 15A 30700 15 30699C 16 33454 17 29916 18 650548 20 35319 25 29536 25 35256A 25 35256A 25 35256A 25 35266 26 650561 30 35420A 35 29826 36 29918 37A 30322 37 29216 38 29642 40 34860A 40 34860A 40 34861A 40 34862A 41 34863 41 34863 41 34864 41 34865 42 34867A	Cylinder (Cl liner)(3-5/16")(Incl.2,2 0 & 72) Pin, Dowel Screw, 6-40 x 5/16" Yoke, Governor Rod Assy., Governor (Incl. 15A & 15B) Governor Lever Assy. Clamp, Governor lever Screw, 8-32 x 5/16" Seal, Oil Blower Housing Baffle (Without electric starter knockout) (Use as required) Blower Housing Baffle (With electric starter knockout) (Use as required) Baffle, Blower housing Screw, 1/4-20 x 5/8" Crankshaft Screw, 10-32 x 3/4" Lockwasher, #8 E.T. Nut & Lockwasher, 8-32
15B       650494         15A       30700         15       30699C         16       33454         17       29916         18       650548         20       35319         25       29536         25       35256A         25       35256A         26       650561         30       35420A         35       29826         36       29918         37A       30322         37       29216         38       29642         40       34860A         40       34861A         40       34862A         41       34863         41       34864         41       34865         42       34867A	Screw, 6-40 x 5/16" Yoke, Governor Rod Assy., Governor (Incl. 15A & 15B) Governor Lever Assy. Clamp, Governor lever Screw, 8-32 x 5/16" Seal, Oil Blower Housing Baffle (Without electric starter knockout) (Use as required) Blower Housing Baffle (With electric starter knockout) (Use as required) Baffle, Blower housing Screw, 1/4-20 x 5/8" Crankshaft Screw, 10-32 x 3/4" Lockwasher, #8 E.T.
15A       30700         15       30699C         16       33454         17       29916         18       650548         20       35319         25       29536         25       35256A         25       35256A         26       650561         30       35420A         35       29826         36       29918         37A       30322         37       29216         38       29642         40       34860A         40       34861A         40       34862A         41       34863         41       34864         41       34865         42       34867A	Yoke, Governor Rod Assy., Governor (Incl. 15A & 15B) Governor Lever Assy. Clamp, Governor lever Screw, 8-32 x 5/16" Seal, Oil Blower Housing Baffle (Without electric starter knockout) (Use as required) Blower Housing Baffle (With electric starter knockout) (Use as required) Baffle, Blower housing Screw, 1/4-20 x 5/8" Crankshaft Screw, 10-32 x 3/4" Lockwasher, #8 E.T.
15A       30700         15       30699C         16       33454         17       29916         18       650548         20       35319         25       29536         25       35256A         25       35256A         26       650561         30       35420A         35       29826         36       29918         37A       30322         37       29216         38       29642         40       34860A         40       34861A         40       34862A         41       34863         41       34864         41       34865         42       34867A	Yoke, Governor Rod Assy., Governor (Incl. 15A & 15B) Governor Lever Assy. Clamp, Governor lever Screw, 8-32 x 5/16" Seal, Oil Blower Housing Baffle (Without electric starter knockout) (Use as required) Blower Housing Baffle (With electric starter knockout) (Use as required) Baffle, Blower housing Screw, 1/4-20 x 5/8" Crankshaft Screw, 10-32 x 3/4" Lockwasher, #8 E.T.
15 30699C 16 33454 17 29916 18 650548 20 35319 25 29536 25 35256A 25 35256A 25 35326 26 650561 30 35420A 35 29826 36 29918 37A 30322 37 29216 38 29642 40 34860A 40 34861A 40 34861A 40 34862A 41 34863 41 34863 41 34864 41 34865 42 34866A 42 34867A	Rod Ássy., Governor (Incl. 15A & 15B) Governor Lever Assy. Clamp, Governor lever Screw, 8-32 x 5/16" Seal, Oil Blower Housing Baffle (Without electric starter knockout) (Use as required) Blower Housing Baffle (With electric starter knockout) (Use as required) Baffle, Blower housing Screw, 1/4-20 x 5/8" Crankshaft Screw, 10-32 x 3/4" Lockwasher, #8 E.T.
16 33454 17 29916 18 650548 20 35319 25 29536 25 35256A 25 35256A 25 35326 26 650561 30 35420A 35 29826 36 29918 37A 30322 37 29216 38 29642 40 34860A 40 34861A 40 34861A 40 34862A 41 34863 41 34863 41 34864 41 34865 42 34866A 42 34867A	Governor Lever Assy. Clamp, Governor lever Screw, 8-32 x 5/16" Seal, Oil Blower Housing Baffle (Without electric starter knockout) (Use as required) Blower Housing Baffle (With electric starter knockout) (Use as required) Baffle, Blower housing Screw, 1/4-20 x 5/8" Crankshaft Screw, 10-32 x 3/4" Lockwasher, #8 E.T.
17 29916 18 650548 20 35319 25 29536 25 35256A 25 35256A 25 35266 26 650561 30 35420A 35 29826 36 29918 37A 30322 37 29216 38 29642 40 34860A 40 34860A 40 34861A 40 34862A 41 34863 41 34863 41 34864 41 34864 41 34865 42 34867A	Clamp, Governor lever Screw, 8-32 x 5/16" Seal, Oil Blower Housing Baffle (Without electric starter knockout) (Use as required) Blower Housing Baffle (With electric starter knockout) (Use as required) Baffle, Blower housing Screw, 1/4-20 x 5/8" Crankshaft Screw, 10-32 x 3/4" Lockwasher, #8 E.T.
18       650548         20       35319         25       29536         25       35256A         25       35256A         26       650561         30       35420A         35       29826         36       29918         37A       30322         37       29216         38       29642         40       34860A         40       34861A         40       34862A         41       34863         41       34865         42       34867A	Screw, 8-32 x 5/16" Seal, Oil Blower Housing Baffle (Without electric starter knockout) (Use as required) Blower Housing Baffle (With electric starter knockout) (Use as required) Baffle, Blower housing Screw, 1/4-20 x 5/8" Crankshaft Screw, 10-32 x 3/4" Lockwasher, #8 E.T.
20 35319 25 29536 25 35256A 25 35326 26 650561 30 35420A 35 29826 36 29918 37A 30322 37 29216 38 29642 40 34860A 40 34860A 40 34861A 40 34861A 40 34862A 41 34863 41 34863 41 34865 42 34866A 42 34867A	Seal, Oil Blower Housing Baffle (Without electric starter knockout) (Use as required) Blower Housing Baffle (With electric starter knockout) (Use as required) Baffle, Blower housing Screw, 1/4-20 x 5/8" Crankshaft Screw, 10-32 x 3/4" Lockwasher, #8 E.T.
25 29536 25 35256A 25 35326 26 650561 30 35420A 35 29826 36 29918 37A 30322 37 29216 38 29642 40 34860A 40 34860A 40 34861A 40 34861A 40 34862A 41 34863 41 34863 41 34865 42 34866A 42 34867A	Blower Housing Baffle (Without electric starter knockout) (Use as required) Blower Housing Baffle (With electric starter knockout) (Use as required) Baffle, Blower housing Screw, 1/4-20 x 5/8" Crankshaft Screw, 10-32 x 3/4" Lockwasher, #8 E.T.
25 35256A 25 35326 26 650561 30 35420A 35 29826 36 29918 37A 30322 37 29216 38 29642 40 34860A 40 34860A 40 34861A 40 34861A 40 34862A 41 34863 41 34863 41 34865 42 34866A 42 34867A	(Use as required) Blower Housing Baffle (With electric starter knockout) (Use as required) Baffle, Blower housing Screw, 1/4-20 x 5/8" Crankshaft Screw, 10-32 x 3/4" Lockwasher, #8 E.T.
25 35256A 25 35326 26 650561 30 35420A 35 29826 36 29918 37A 30322 37 29216 38 29642 40 34860A 40 34860A 40 34861A 40 34861A 40 34862A 41 34863 41 34863 41 34864 41 34865 42 34867A	Blower Housing Baffle (With electric starter knockout) (Use as required) Baffle, Blower housing Screw, 1/4-20 x 5/8" Crankshaft Screw, 10-32 x 3/4" Lockwasher, #8 E.T.
25 35326 26 650561 30 35420A 35 29826 36 29918 37A 30322 37 29216 38 29642 40 34860A 40 34860A 40 34861A 40 34862A 41 34863 41 34865 42 34866A 42 34867A	as required) Baffle, Blower housing Screw, 1/4-20 x 5/8" Crankshaft Screw, 10-32 x 3/4" Lockwasher, #8 E.T.
25 35326 26 650561 30 35420A 35 29826 36 29918 37A 30322 37 29216 38 29642 40 34860A 40 34860A 40 34861A 40 34862A 41 34863 41 34863 41 34865 42 34866A 42 34867A	Baffle, Blower housing Screw, 1/4-20 x 5/8" Crankshaft Screw, 10-32 x 3/4" Lockwasher, #8 E.T.
26 650561 30 35420A 35 29826 36 29918 37A 30322 37 29216 38 29642 40 34860A 40 34860A 40 34861A 40 34862A 41 34863 41 34863 41 34865 42 34866A 42 34867A	Screw, 1/4-20 x 5/8" Crankshaft Screw, 10-32 x 3/4" Lockwasher, #8 E.T.
30       35420A         35       29826         36       29918         37A       30322         37       29216         38       29642         40       34860A         40       34861A         40       34862A         41       34863         41       34865         42       34866A         42       34867A	Crankshaft Screw, 10-32 x 3/4" Lockwasher, #8 E.T.
35       29826         36       29918         37A       30322         37       29216         38       29642         40       34860A         40       34861A         40       34862A         41       34863         41       34865         42       34866A         42       34867A	Screw, 10-32 x 3/4" Lockwasher, #8 E.T.
36       29918         37A       30322         37       29216         38       29642         40       34860A         40       34861A         40       34862A         41       34863         41       34865         42       34866A         42       34867A	Lockwasher, #8 E.T.
36       29918         37A       30322         37       29216         38       29642         40       34860A         40       34861A         40       34862A         41       34863         41       34865         42       34866A         42       34867A	Lockwasher, #8 E.T.
37A       30322         37       29216         38       29642         40       34860A         40       34861A         40       34862A         41       34863         41       34865         42       34866A         42       34867A	
<ul> <li>37 29216</li> <li>38 29642</li> <li>40 34860A</li> <li>40 34861A</li> <li>40 34862A</li> <li>41 34863</li> <li>41 34865</li> <li>42 34866A</li> <li>42 34867A</li> </ul>	NULA LOCKWASDEL 6-52
<ul> <li>38 29642</li> <li>40 34860A</li> <li>40 34861A</li> <li>40 34862A</li> <li>41 34863</li> <li>41 34864</li> <li>41 34865</li> <li>42 34866A</li> <li>42 34867A</li> </ul>	Locknut, 10-32
<ul> <li>40 34860A</li> <li>40 34861A</li> <li>40 34862A</li> <li>41 34863</li> <li>41 34864</li> <li>41 34865</li> <li>42 34866A</li> <li>42 34867A</li> </ul>	
40 34861A 40 34862A 41 34863 41 34864 41 34865 42 34866A 42 34867A	Ring, Retaining
40 34862A 41 34863 41 34864 41 34865 42 34866A 42 34867A	Piston, Pin & Ring Set (Std.)(3-5/16")
<ul> <li>41 34863</li> <li>41 34864</li> <li>41 34865</li> <li>42 34866A</li> <li>42 34867A</li> </ul>	Piston, Pin & Ring Set (.010" OS)
41 34864 41 34865 42 34866A 42 34867A	Piston, Pin & Ring Set (.020" OS)
41 34864 41 34865 42 34866A 42 34867A	Piston & Pin Ass'y. (Std.)(3-5/16")(I ncl.43)
41 34865 42 34866A 42 34867A	Piston & Pin Ass'y. (.010" OS) (Incl. 43)
42 34866A 42 34867A	Piston & Pin Ass'y. (.020" OS) (Incl. 43)
42 34867A	Ring Set (Std.) (3-5/16" Bore)
/17 3/1868/	Ring Set (.010" OS)
	Ring Set (.020" OS)
	Ring, Piston Pin retaining
45 35373A	Rod Assy., Connecting (Incl. 46, 47 & 49)
46 650908	Bolt, Connecting rod
	Connecting Rod Bolt (2 pcs. on early Specs.)
	Lifter, Valve
	Dipper, Oil
	Camshaft (MCR)
	Extension, Blower housing
	Screw, 1/4-20 x 5/8"
65 650128	Screw, 10-24 x 1/2"
69 35262	* Gasket, Flange
	Cyl.Cover (Incl.71,75,80,179,180,220, 221)
	Plug, Oil drain
	Seal, Oil
	Shaft, Mechanical governor
	Washer, Flat
82 35378	Gear Assy., Governor (Incl. 81)
83 30588A	Spool, Governor
	Ring, Retaining
	Screw, 1/4-20 x 1-3/16 (Use as required)
	Screw, 1/4-20 x 1-11/16" (Use as required)
	Key, Flywheel
92 650880	Flywheel
	Flywheel Washer, Lock
102 650872	Flywheel

		y Description
103	650814	Screw, Torx T-15, 10-24 x 1"
108	29783	Pin, Crankshaft gear (Only serviceable when gear is pinned
		to crank.)
109	33245	Gear, Crankshaft
	34923A	* Gasket, Cylinder head
	34030A	Head, Cylinder
	27878A	Exhaust Valve (Std.) (Incl. 151)
	27880A	
		Exhaust Valve (1/32" OS) (Incl. 151)
	34035	Intake Valve (Std.) (Incl. 151)
	34036	Intake Valve (1/32" OS) (Incl. 151)
	650691	Washer (Do not use with No. 6021A scr ew.)
128	650690	Washer, Belleville (Use as required)
129	650727	Screw, 5/16-18 x 1-3/4 (Use as requir ed)
130	6021A	Screw, 5/16-18 x 1-1/2" (Use as required, but do notuse No
		650691 washer.)
130	650711	Screw, 5/16-18 x 1-5/8 " (Use as required) (Can use 6021A
		but discard 650691 washer.)
	650694A	Screw, 5/16-18 x 2" (Use as required)
131	650737	Screw, 1/4-20 x 1/2" (Use as required )
131	650738	Screw, 1/4-20 x 5/8 (Use as required)
131A	650713	Screw, 5/16-18 x 5/8"
	650890	Washer, Internal Lock
	30747	Clip, Spark plug shorting
	33636	Resistor Spark Plug
	33369	Bracket, Governor gear
	650836	Screw, 10-24 x 1/2"
	35862	Seal Assy., Intake valve
	27881	Spring, Valve
	32581	Cap, Lower valve spring
	27896A	* Gasket, Breather
	28423	Body, Breather
171	28424	Element, Breather
172	28425	Cover, Breather
173	35350	Tube, Breather
	650128	Screw, 10-24 x 1/2"
	29752	Nut & Lockwasher, 1/4-28
	30088A	Screw, 1/4-28 x 1"
	33263	-
		* Gasket, Carburetor
	34707	Pipe, Intake
	34661	Link, Governor lever
	34677	Control Bracket (Incl.19, 203, 204, 2 06, 209)
	31342	Spring, Compression
	650549	Screw, 5-40 x 7/16"
207	33878	Link, Governor lever-to-throttle
209	650821	Screw, 10-32 x 1/2"
215	32410	Knob, Speed control
222A		Pop Rivet (Can be purchased locally)
	650378	Screw, Torx T-30, 5/16-18 x 1-1/8"
	27915A	* Gasket, Intake pipe
		•••
	33269A	Cover, Air cleaner
	33375D	Blower Housing (For electric starter)
	650788	Screw, 5/16-18 x 3/4"
	29747B	Screw, 5/16-24 x 21/32"
265	33272B	Cover, Cylinder head
275	33280A	Muffler
213		

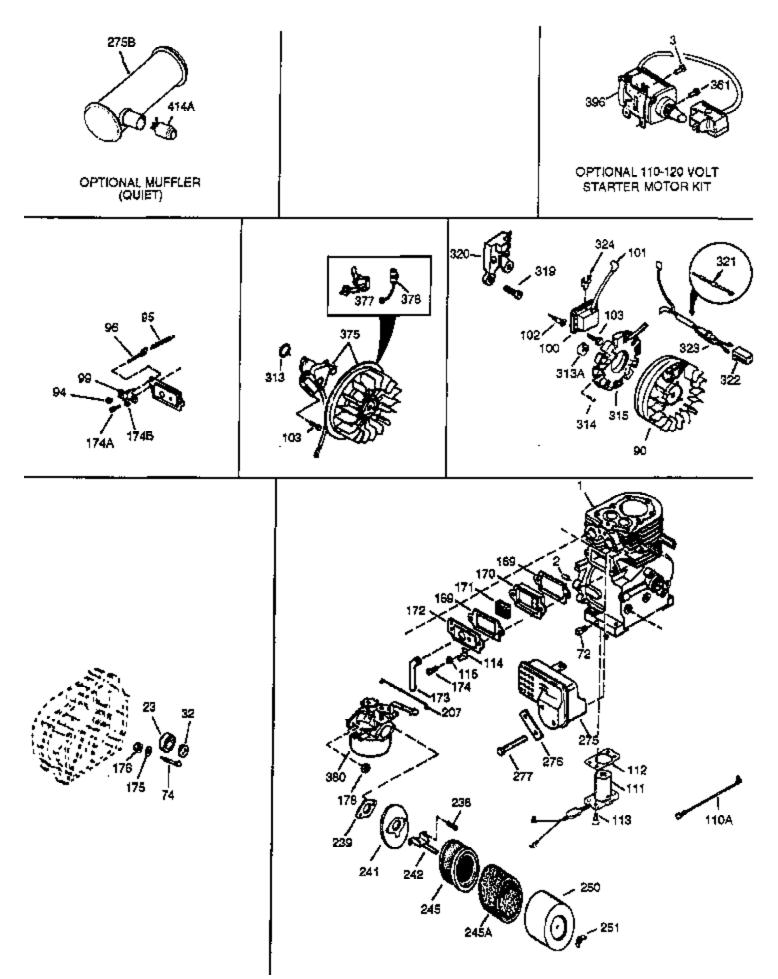
Qty Description	
Plate, Muffler locking	
Screw, 5/16-18 x 3-3/16" (Use as required)	
Screw, 5/16-18 x 4-1/4" (Use as requi red)	
Cover, Starter bubble	
Screw, 8-32 x 7/16"	
Cup, Starter	
Screen, Starter	
Nut, 1/4-28	
Fuel Line (Braided 8-1/4")(21cm)(As r equired)	
Fuel Line (Braided 32")(80cm)(As required)	
Fuel Line (Braided 16")(40cm)(As required)	
Fuel Line Clamp (Use as required)	
Screw, 1/4-15 x 7/8"	
Fuel Tank (Incl. 292 & 301) NOTE: These tanks were	
builtwith different size fuel inlet openings. Tanks with the	
1-3/16" I.D. opening use fuel cap 34210. Tanks with the	
1-1/2" I.D. opening use fuel cap 35355.	
Fuel Cap (White Plastic)(Standard) (Use as required) (1.5"	
I.D.)	
Fuel Cap (Red Plastic) (Spurt Resistant, Low Profile) (Use a	
required) (1.5" I.D.)	
required) (1.5 1.D.)	
Fuel Cap (Red Plastic) (Spurt Resistant, High Profile) (Use	
as required) (1.5" I.D.)	
* Gasket, Oil filler	
Dipstick (Incl. 306)	
Dipstick (Incl. 307)	
Plug, Starter	
Plug, Cover	
Plate, Upper fuel tank mtg.	
Bracket, Lower fuel tank mtg.	
Screw, 1/4-20 x 5/8"	
Decal, Control	
Decal, Name	
Decal, Instruction	
Decal, Instruction	
Inlet Needle, Seat & Clip Assy.	
Carburetor (Incl. 184 & 379) (Refer to Division 5, Section A,	
page A4-4 for breakdown or Fiche 18B, Grid D-3)	
Dowind Startor (Datar to Division 5. Section C. page 30 for	
Rewind Starter (Refer to Division 5, Section C, page 30 for	
breakdown or Fiche 18B, Grid G-1)	
* Gasket Set (Incl. items marked *)	
SAE 30 4-Cycle Engine Oil (Quart) SAE 5W30 4-Cycle Engine Oil (Quart)	



		Description
	30322	Nut & Lockwasher, 8-32
	650802	Screw, 1/4-20 x 5/8"
	650727	Screw, 5/16-18 x 1-3/4 (Use as requir ed)
	650737	Screw, 1/4-20 x 1/2" (Use as required )
	650738	Screw, 1/4-20 x 5/8 (Use as required)
	650713	Screw, 5/16-18 x 5/8"
222A		Pop Rivet (Can be purchased locally)
	33269A	Cover, Air cleaner
	35865	Gasket, Exhaust
	33280A	Muffler
	650729	Screw, 5/16-18 x 3-3/16" (Use as requ ired)
	651002	Screw, 5/16-18 x 4-1/4" (Use as requi red)
	29774	Fuel Line (Braided 8-1/4")(21cm)(As r equired)
	30962	Fuel Line (Braided 32")(80cm)(As requ ired)
	26460	Fuel Line Clamp (Use as required)
	650665	Screw, 1/4-15 x 7/8"
300	34156A	Fuel Tank (Incl. 292 & 301) NOTE: These tanks were
		builtwith different size fuel inlet openings. Tanks with the
		1-3/16" I.D. opening use fuel cap 34210. Tanks with the
		1-1/2" I.D. opening use fuel cap 35355.
301A	410144B	Fuel Cap (White Plastic)(Standard) (Use as required) (1.5"
		I.D.)
204.4	22020	
301A	33032	Fuel Cap (Red Plastic) (Spurt Resistant, Low Profile) (Use as
		required) (1.5" I.D.)
301A	34210	Fuel Cap (Red Plastic) (Spurt Resistant, High Profile) (Use
		as required) (1.5" I.D.)
206	29673	* Gasket, Oil filler
	35941	Dipstick (Incl. 306)
	31291	Plug, Cover
	34155	Bracket, Lower fuel tank mtg.
	650561	Screw, 1/4-20 x 5/8"
	33323	Opt.Muffler Screen (Mini-Bike applica tion)
	730130	Kit, Exhaust adapter (Incl. 274 & 277)
	33700	Cover & Tube, Muffler (use as require d)
	650578	
	730226	Screw, 8-18 x 3/8" (use as required)
	35824	SAE 5W30 4-Cycle Engine Oil (Quart) Muffler Optional
422	JJU24	



Ref #	Part Number	Qty Description		
37A	30322	Nut & Lockwasher, 8-32		
64	650802	Screw, 1/4-20 x 5/8"		
129	650727	Screw, 5/16-18 x 1-3/4 (Use as requir ed)		
	650737	Screw, $1/4-20 \times 1/2$ " (Use as required )		
	650738	Screw, 1/4-20 x 5/8 (Use as required)		
	650713	Screw, 5/16-18 x 5/8"		
	730152	Control Bracket (Incl.1158-1171)(As r eq.)		
	31342	Spring, Compression		
	650549	Screw, 5-40 x 7/16"		
222A		Pop Rivet (Can be purchased locally)		
227	730127	Air Cleaner Ass'y. (Incl. 238, 239, 242, 246, 250) (Use as		
		required)		
238	28820	Screw, 10-32 x 1/2"		
	27272A	* Gasket, Air cleaner		
	33266	Bracket, Air cleaner		
	33267	Bracket, Air cleaner		
	33268	Element, Air cleaner		
	33269A	Cover, Air cleaner		
251	650513	Nut, Wing 1/4-20		
290	29774	Fuel Line (Braided 8-1/4")(21cm)(As r equired)		
290	30962	Fuel Line (Braided 32")(80cm)(As required)		
	30705	Fuel Line (Braided 16")(40cm)(As required)		
	33715	Impulse Fuel Pump NOTE: 34385 and 33715 (WIP)pumps		
200	00/10	are replaced by 35813 and 35800 (WIP) pumps. The 33010		
		(3000 series) repair kit is still available. The 35791 repair kit		
		is used with the 35813 and 35800 fuel pumps.		
294	35791	Fuel Pump Repair Kit NOTE: 34385 and 33715 (WIP)pump		
		are replaced by 35813 and 35800 (WIP) pumps. The 33010		
		(3000 series) repair kit is still available. The 35791 repair kit		
		is used with the 35813 and 35800 fuel pumps.		
301A	410144B	Fuel Cap (White Plastic)(Standard) (Use as required) (1.5"		
		I.D.)		
301A	33032	Fuel Cap (Red Plastic) (Spurt Resistant, Low Profile) (Use a		
001/1	00002	required) (1.5" I.D.)		
301A	34210	Fuel Cap (Red Plastic) (Spurt Resistant, High Profile) (Use		
		as required) (1.5" I.D.)		
202	22050	Fitting Fuel		
	32958	Fitting, Fuel		
	29673	* Gasket, Oil filler		
	35941	Dipstick (Incl. 306)		
	35392	Plug, Starter		
338A	31291	Plug, Cover		
370	34346	Decal, Instruction		
	35274	Decal, Instruction		
	730226	SAE 5W30 4-Cycle Engine Oil (Quart)		
	35824	Muffler Optional		
	30312	Screw, 10-32 x 1/2"		
1160	28820	Screw, 10-32 x 1/2"		
1160	33816	Lockwasher Hub & Screen Assy.		



		Qty	Description
	35371		Cylinder (Cl liner)(3-5/16")(Incl.2,2 0 & 72)
2	27652		Pin, Dowel
23	23 33627 Bearing, Ball		Bearing, Ball
32	33628		Washer, Thrust
	30322		Nut & Lockwasher, 8-32
	650802		Screw, 1/4-20 x 5/8"
	27642		Plug, Oil drain
	31855		Retainer, Bearing
	611090		Flywheel
	35135		Solid State Assy.
	650872		Stud, Solid state mounting
	650814		Screw, Torx T-15, 10-24 x 1"
	650727		Screw, 5/16-18 x 1-3/4 (Use as required)
	650737		Screw, $1/4-20 \times 1/2$ " (Use as required )
	650738		Screw, 1/4-20 x 5/8 (Use as required)
	650713		Screw, 5/16-18 x 5/8"
	27896A		* Gasket, Breather
	28423		Body, Breather
	28424		Element, Breather
	28425		Cover, Breather
	35350		Tube, Breather
	650128		Screw, 10-24 x 1/2"
	650778		Lockwasher
	650580		Nut, Lock
	29752		Nut & Lockwasher, 1/4-28
	33878		Link, Governor lever-to-throttle
222A			Pop Rivet (Can be purchased locally)
	28820		Screw, 10-32 x 1/2"
	27272A		* Gasket, Air cleaner
	33266		Bracket, Air cleaner
	33267		Bracket, Air cleaner
245	33268		Element, Air cleaner
250B	33269A		Cover, Air cleaner
251	650513		Nut, Wing 1/4-20
275	33280A		Muffler
275B	391026		Muffler (Incl. 284, 284A & 416) (This spark arrester
			mufflercan be used on any model.)
070	24500		
	31588		Plate, Muffler locking
	35741		Plate, Muffler locking
	650729		Screw, 5/16-18 x 3-3/16" (Use as required)
	651002		Screw, 5/16-18 x 4-1/4" (Use as required)
301A	410144B		Fuel Cap (White Plastic)(Standard) (Use as required) (1.5"
			I.D.)
301A	33032		Fuel Cap (Red Plastic) (Spurt Resistant, Low Profile) (Use as
001/1	00002		required) (1.5" I.D.)
301A	34210		Fuel Cap (Red Plastic) (Spurt Resistant, High Profile) (Use
			as required) (1.5" I.D.)
200	29673		* Casket Oil filler
			* Gasket, Oil filler
	35941		Dipstick (Incl. 306)
	33876		Gasket, Stator (Used only on Std. poi nt ign.)
	31291		Plug, Cover
	30547A		Breaker Points (Use with Std. point i gn.)
380	632242		Carburetor (Incl. 184 & 379) (Refer to Division 5, Section A,
			page A4-4 for breakdown or Fiche 18B, Grid D-3)
<u>1</u> 21	730226		SAE 5W30 4-Cycle Engine Oil (Quart)
ו שר			

Ref # Part Number	Qtv Description	
422 35824	Muffler Optional	