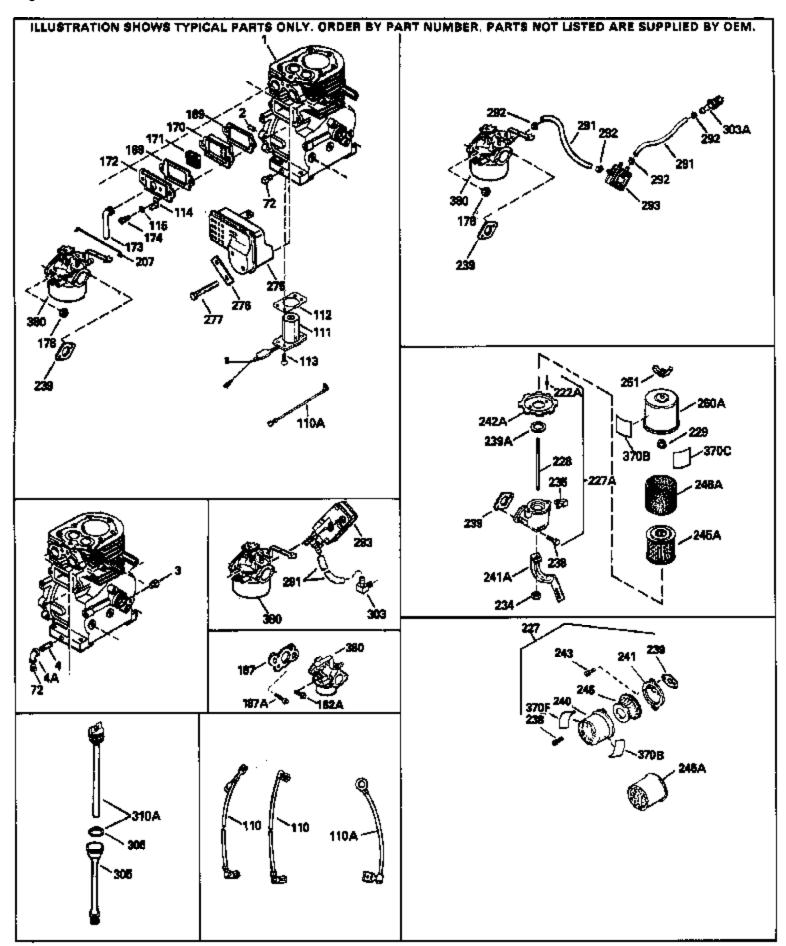


		Qty	Description
	35385		Cylinder (Incl. 2,20,72,72A) (3-1/8" Bore)
2	27652		Pin, Dowel
4	30968		Nipple, Pipe
5	30969		Cap, Oil drain
15B	650494		Screw, 6-40 x 5/16"
15A	30700		Yoke, Governor
	30699C		Rod Assy., Governor (Incl. 15A & 15B)
	33454		Governor Lever Assy.
	29916		Clamp, Governor lever
	650548		Screw, 8-32 x 5/16"
	34663		Spring, Speed control
	35319		Seal, Oil
	35326		Baffle, Blower housing
	650561		Screw, 1/4-20 x 5/8"
	35372A		Crankshaft
	29826		Screw, 10-32 x 3/4"
	29918		Lockwasher, # 8 E.T.
	29216		
			Nut & Lockwasher, 10-32 "Keps"
	30322		Locknut, Hex "Keps", 8-32
	29642		Ring, Retaining
	35373A		Rod Assy., Connecting (Incl. 49)
	650908		Bolt, Connecting rod
	650882		Bolt, Connecting rod
	34034		Lifter, Valve
	35374		Dipper, Oil
	35375		Camshaft (MCR)
	33273A		Extension, Blower housing
	650128		Screw, 10-24 x 1/2"
	35262		* Gasket, Cylinder cover
70	35376		Cover, Cylinder (Incl. 75, 80, 311 & 312)
	35377		Bushing, Crankshaft
72	27642		Plug, Oil drain
75	35319		Seal, Oil
80	31845		Shaft, Mechanical governor
81	30590A		Washer, Flat
82	35378		Gear Assy., Governor (Incl. 81)
	30588A		Spool, Governor
84	29193		Ring, Retaining
	650833		Screw, 1/4-20 x 1-3/16"
	650832		Screw, 1/4-20 x 1-11/16"
	32589		Key, Flywheel
	611090		Flywheel
	650880		Washer, Belleville
	650881		Nut, Hex (5/8-18) (Add-on alternator)
97			Lockwasher, Heavy split, #10 (Buy loc ally)
	35135		Lamination Assy., Solid State
	610118		Cover, Spark plug (Use as required)
	650872		Stud, Lamination mounting
	650814		Screw, Torx T-15, 10-24 x 1"
	35187		Ground Wire
	34041A 34030A		* Gasket, Head
	34030A		Head, Cylinder Exhaust Vehic (Std.) (Incl. 151)
	27878A		Exhaust Valve (Std.) (Incl. 151)
	27880A		Exhaust Valve (1/32" OS) (Incl. 151)
	34035		Intake Valve (Std.) (Incl. 151)
	34036		Intake Valve (1/32" OS) (Incl. 151)
	26073		Washer, Flat (Use as required)
127A	650570		Washer, Flat (Use as required)

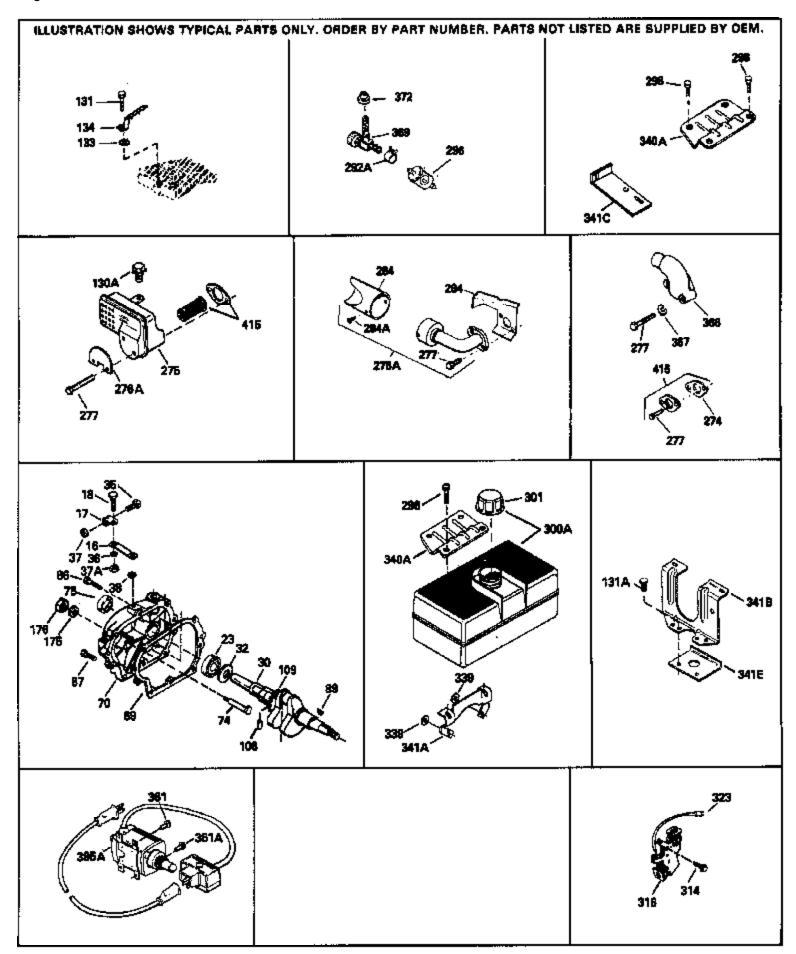
Dof #	Part Number Oty	Deparintion
	Part Number Qty 650691	Description Weeker (Lieuwe regulation but not w/6031 A corow)
	650690	Washer (Use as req., but not w/6021A screw) Washer, Belleville
	650727	
	650694A	Screw, 5/16-18 x 1-3/4" (Use as required)
		Screw, 5/16-18 x 2" (Use as required)
130A	6021A	Screw, 5/16-18 x 1-1/2" (Use as required, but do notuse with
		650691 washer)
	650713	Screw, 5/16-18 x 5/8" (Use as require d)
	792028	Screw, 5/16-18 x 7/8" (Use as require d)
	33636	Resistor Spark Plug (RJ17LM)
	33369	Bracket, Governor gear
	650836	Screw, 10-24 x 1/2"
149A		Seal Assy., Intake valve
	27882	Cap, Upper valve spring
	27881	Spring, Valve
	32581	Cap, Lower valve spring
169	27896A	* Gasket, Breather cover
170	28423	Body, Breather
171	28424	Element, Breather
172	28425	Cover, Valve spring
173A	32446	Grommet, Breather tube
173	34696	Tube, Breather
174	650128	Screw, 10-24 x 1/2"
174	650597	Screw, 10-24 x 5/8"
178	29752	Nut & Lockwasher, 1/4-28
179B	30593	Clip, Primer line (Use as required)
182	30088A	Screw, 1/4-28 x 1"
184	33263	* Gasket, Carburetor
185	34707	Pipe, Intake
200A	34664	Control Bracket (Incl.19,203,204,206, 209)
203	31342	Spring, Compression
	650549	Screw, 5-40 x 7/16"
	610973	Terminal Assy. (Use as required)
	33878	Link, Governor-to-throttle
	650821	Screw, 10-32 x 1/2"
	27793	Clip, Conduit
	28942	Screw, 10-32 x 3/8"
	650378	Screw, Torx T-30, 5/16-18 x 1-1/8 "
	27915A	* Gasket, Intake pipe
	35043	Tube, Carburetor
	650824	Stud, 1/4-20 x 7.33 (Use as required)
228A	650851	Stud, 1/4-20 x 8.1 (Use as required) (Used with drilled thru
		elbow)
229A	650825	Nut & Lockwasher, 1/4-20
	650852	Hex Nut, 1/4-20 (Used w/drilled thru elbow)
235A	30675	Fitting, Breather
238A	650163	Screw, 10-32 x 7/8"
242	33267	Bracket, Air cleaner
	33269A	Cover, Air cleaner
	34833B	Blower Housing (For electric starter)
	650788	Screw, 5/16-18 x 3/4" (Use as require d)
	29747B	Screw, 5/16-24 x 21/32"
	33272B	Cover, Cylinder head
	391026	Muffler (Incl. 284, 284A & 416A) (This spark arresting muffler
		can be used on any model.)
075	222004	•
	33280A 31599	Muffler Plate Muffler leaking
2/0	31588	Plate, Muffler locking

Pof #	Part Number	Otv	Description
	650729	Qty	Screw, 5/16-18 x 3-3/16"
	33013		Cover, Starter bubble
	650760		Screw, 8-32 x 3/8"
	32125		Cup, Starter
286A	35194		Screen, Starter
287	29752		Nut & Lockwasher, 1/4-28
	29774		Fuel Line (Braided 8-1/4")(21 cm)(As req.)
	30705		Fuel Line (Braided 16")(41 cm)(Use as req.)
	30962		
			Fuel Line (Braided 32")(81 cm)(Use as req.)
	26460		Clamp, Fuel line (Use as required)
	650665		Screw, 1/4-15 x 7/8"
300	34156A		Fuel Tank (Incl. 292 & 301) NOTE: These tanks were
			builtwith different size fuel inlet openings. Tanks with the
			1-3/16" I.D. opening use fuel cap 34210. Tanks with the
			1-1/2" I.D. opening use fuel cap 35355.
			1 1/2 1.D. opening doe idei cap cooce.
301	410144B		Fuel Cap (White Plastic)(Std)(1-1/2" I.D.)
301	33032		Fuel Cap (Red Plastic) (Spurt Resistant, Low Profile) (1-3/16"
			I.D.)
			,
301	34210		Fuel Cap (Red Plastic) (Spurt Resistant, High Profile)
			(1-3/16" I.D)
004	0=0==		
	35355		Fuel Cap (Red plastic) (1-1/2" I.D.)
305	33893A		Tube, Oil fill
306	33590		"O" Ring
310	34011A		Dipstick (Incl. 306)
	29443		Clip, Fuel line (Use as required)
	34246		Clip, Ground wire (Use as required)
	34154		
			Plate, Fuel tank mounting
	34155		Bracket, Fuel tank mounting
	650561		Screw, 1/4-20 x 5/8"
370A	34686		Decal, Name
370B	34387		Decal, Instruction Can be used on HM80 with stamped steel
			recoil starter.
0700	0.470.4		D 1 1 1
	34704		Decal, Air cleaner
370J	34870		Decal, Instruction Can be used on HM80 with diecast starter.
370	34346		Decal, Instruction
370	35353		Decal, Instruction
	631021		Inlet Needle, Seat & Clip Assy.
	632325		Carburetor (Incl. 184) (Refer to Division 5, Section A, page
300	002020		188 for breakdown or Fiche18A-1, Grid F-5)
			100 101 DIEdROUWIT OF FIGHE TOA-1, GITO F-3)
390	590479		Rewind Starter (Refer to Division 5, Section C, page 30 for
			breakdown or Fiche 18A-1, Grid G-5)
			broakdown of Fiolio Tork 1, Olid C of
395	33329D		Starter Motor Kit (110-120 Volt) This 110-120 volt starter
			motor kit may have been added to this engine. It can be
			added only if cylinder hasdrilled and tapped starter mounting
			bosses and a ring gear flywheel. Refer to service number
			stamped on end cap of motor, or on decal for identification.
			Ref
400	33279G		Gasket Set (Incl. items marked*)
	730225		SAE 30, 4-Cycle Engine Oil (Quart)
	730226		SAE 5W30, 4-Cycle Engine Oil (Quart)
4 ∠1	100220		One ovvou, 4-cycle Engline Oil (Qualt)

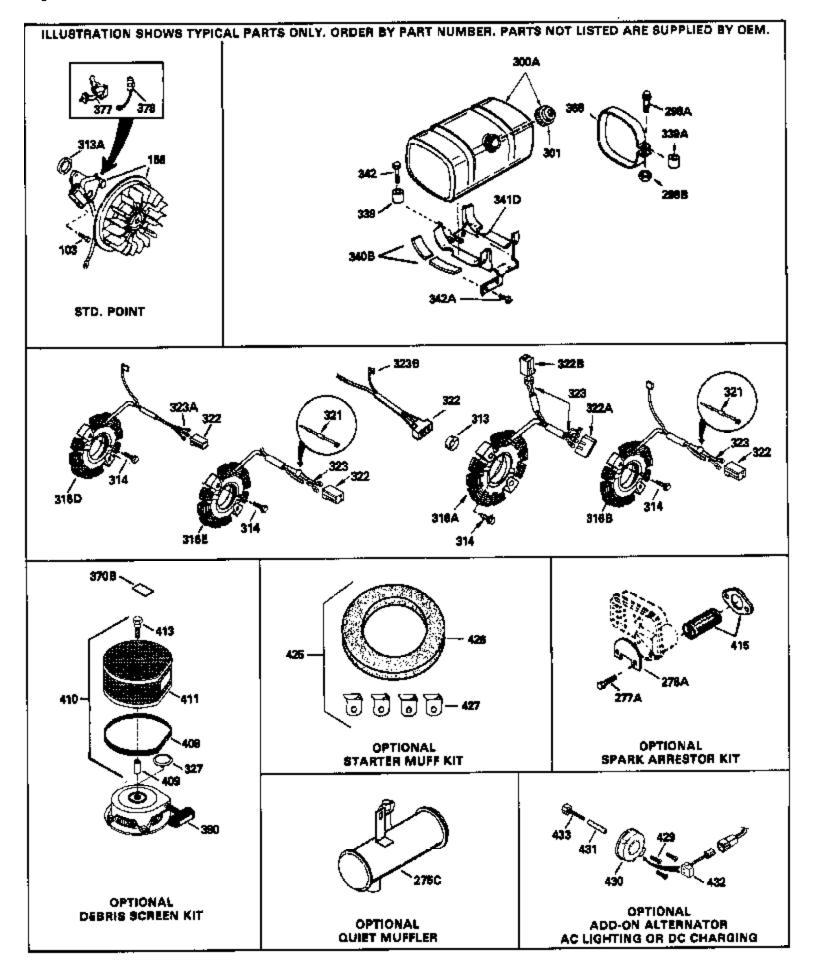


	D this is	D : 4
		y Description
	35385	Cylinder (Incl. 2,20,72,72A) (3-1/8" Bore)
	27652	Pin, Dowel
	30968	Nipple, Pipe
	32214	Elbow, Oil drain 45 degrees
	34663	Spring, Speed control
	27642	Plug, Oil drain
97		Lockwasher, Heavy split, #10 (Buy loc ally)
110	35187	Ground Wire
127A	26073	Washer, Flat (Use as required)
127A	650570	Washer, Flat (Use as required)
169	27896A	* Gasket, Breather cover
170	28423	Body, Breather
171	28424	Element, Breather
172	28425	Cover, Valve spring
173	34696	Tube, Breather
174	650128	Screw, 10-24 x 1/2"
174	650597	Screw, 10-24 x 5/8"
178	29752	Nut & Lockwasher, 1/4-28
179B	30593	Clip, Primer line (Use as required)
200A	34664	Control Bracket (Incl.19,203,204,206, 209)
207	33878	Link, Governor-to-throttle
222A		Pop Rivet (1/8" dia.) (Can be bought locally)
227	730127	Air Cleaner Ass'y. (Incl.238,239,240,241,243,245 & 370)
		(Use as required)
	300404	, ,
227	730164	Air Cleaner Ass'y. (Incl. 238, 239, 240, 241, 243 & 245) (Use
		as required)
227A	35044	Air Cl.Elbow (Incl.222A,228A,235A,239 A,242A)
228A	650824	Stud, 1/4-20 x 7.33 (Use as required)
228A	650851	Stud, 1/4-20 x 8.1 (Use as required) (Used with drilled thru
		elbow)
2201	650825	Nut & Lockwasher, 1/4-20
	650852	Hex Nut, 1/4-20 (Used w/drilled thru elbow)
	30675	Fitting, Breather
	650163	Screw, 10-32 x 7/8"
	34698A	* Gasket, Air cleaner bracket
	35045	Air Cl.Bracket (Used w/drilled thru e lbow)
	33266	Bracket, Air cleaner
	34699	·
	33267	Bracket, Air cleaner
		Bracket, Air cleaner
	34700	Element, Air cleaner
	33268	Element, Air cleaner
	34703	Filter, Pre-air
	33269A	Cover, Air cleaner
	34702	Cover, Air cleaner
	650513	Nut, Wing, 1/2-20
2/5B	391026	Muffler (Incl. 284, 284A & 416A) (This spark arresting muffler
		can be used on any model.)
275	33280A	Muffler
	31588	Plate, Muffler locking
	650729	Screw, 5/16-18 x 3-3/16"
	35194	Screen, Starter
	26460	Clamp, Fuel line (Use as required)
	33893A	Tube, Oil fill
	33590	"O" Ring
	34870	Decal, Instruction Can be used on HM80 with diecast starter.
3,00	- ·-· •	,

Ref # Part Number	Qty Description
370B 34387	Decal, Instruction Can be used on HM80 with stamped steel recoil starter.
370B 34704	Decal, Air cleaner
380 632325	Carburetor (Incl. 184) (Refer to Division 5, Section A, page 188 for breakdown or Fiche18A-1, Grid F-5)



16 17 18 19 30 35 36 37 37A 38 69 70 74 75 86 87 89 97 127A 127A	Part Number 33454 29916 650548 34663 35372A 29826 29918 29216 30322 29642 35262 35376 31855 35319 650833 650832 32589 26073 650570 6021A	Qty	Description Governor Lever Assy. Clamp, Governor lever Screw, 8-32 x 5/16" Spring, Speed control Crankshaft Screw, 10-32 x 3/4" Lockwasher, # 8 E.T. Nut & Lockwasher, 10-32 "Keps" Locknut, Hex "Keps", 8-32 Ring, Retaining * Gasket, Cylinder cover Cover, Cylinder (Incl. 75, 80, 311 & 312) Retainer, Bearing Seal, Oil Screw, 1/4-20 x 1-3/16" Screw, 1/4-20 x 1-11/16" Key, Flywheel Lockwasher, Heavy split, #10 (Buy loc ally) Washer, Flat (Use as required) Washer, Flat (Use as required) Screw, 5/16-18 x 1-1/2" (Use as required, but do notuse with
131 131A 131A 131A 179B 200A 228A	650802 650737 650738 650713 792028 30593 34664 650824 650851		650691 washer) Screw, 1/4-20 x 5/8" (Use as required) Screw, 1/4-20 x 1/2" (Use as required) Screw, 1/4-20 x 5/8" (Use as required) Screw, 5/16-18 x 5/8" (Use as require d) Screw, 5/16-18 x 7/8" (Use as require d) Clip, Primer line (Use as required) Control Bracket (Incl.19,203,204,206, 209) Stud, 1/4-20 x 7.33 (Use as required) Stud, 1/4-20 x 8.1 (Use as required) (Used with drilled thru elbow)
234A 235A 238A 242 250B 274	650825 650852 30675 650163 33267 33269A 35865 391026		Nut & Lockwasher, 1/4-20 Hex Nut, 1/4-20 (Used w/drilled thru elbow) Fitting, Breather Screw, 10-32 x 7/8" Bracket, Air cleaner Cover, Air cleaner Gasket, Exhaust (Use as required) Muffler (Incl. 284, 284A & 416A) (This spark arresting muffler can be used on any model.)
277 286A 298 301	33280A 650729 35194 650665 410144B 33032		Muffler Screw, 5/16-18 x 3-3/16" Screen, Starter Screw, 1/4-15 x 7/8" Fuel Cap (White Plastic)(Std)(1-1/2" I.D.) Fuel Cap (Red Plastic) (Spurt Resistant, Low Profile) (1-3/16" I.D.)
301	34210		Fuel Cap (Red Plastic) (Spurt Resistant, High Profile) (1-3/16" I.D)
339 370J	35355 35038 34870 730130		Fuel Cap (Red plastic) (1-1/2" I.D.) Spacer, Tank Decal, Instruction Can be used on HM80 with diecast starter. Exh.Adapter Kit (Incl.274,277)(Use as req.)



	5 (1)	O. D	
			escription
	34663		pring, Speed control
97			ockwasher, Heavy split, #10 (Buy loc ally)
	650814		crew, Torx T-15, 10-24 x 1"
	26073		/asher, Flat (Use as required)
127A	650570	W	/asher, Flat (Use as required)
179B	30593	Cli	lip, Primer line (Use as required)
200A	34664		ontrol Bracket (Incl.19,203,204,206, 209)
228A	650824		tud, 1/4-20 x 7.33 (Use as required)
	650851		tud, 1/4-20 x 8.1 (Use as required) (Used with drilled thru
220, (bow)
			,
229A	650825	Nι	ut & Lockwasher, 1/4-20
234A	650852	He	ex Nut, 1/4-20 (Used w/drilled thru elbow)
235A	30675	Fit	tting, Breather
238A	650163	Sc	crew, 10-32 x 7/8"
242	33267		racket, Air cleaner
	33269A		over, Air cleaner
	391026		luffler (Incl. 284, 284A & 416A) (This spark arresting muffler
2105	001020		an be used on any model.)
			, ,
	35824		luffler (Optional quiet muffler)
277A	650696	Sc	crew, 5/16-18x2-3/4" (Used with 276A)
286A	35194		creen, Starter
301	410144B	Fι	uel Cap (White Plastic)(Std)(1-1/2" I.D.)
301	33032		uel Cap (Red Plastic) (Spurt Resistant, Low Profile) (1-3/16"
			D.)
004	0.404.0		•
301	34210		uel Cap (Red Plastic) (Spurt Resistant, High Profile)
		(1-	-3/16" I.D)
301	35355	Fι	uel Cap (Red plastic) (1-1/2" I.D.)
	35038		pacer, Tank
	650561		crew, 1/4-20 x 5/8"
	34870		ecal, Instruction Can be used on HM80 with diecast starter.
	34387		ecal, Instruction Can be used on HM80 with stamped steel
3/00	3 4 30 <i>1</i>		
		rec	coil starter.
370B	34704	De	ecal, Air cleaner
390	590479		ewind Starter (Refer to Division 5, Section C, page 30 for
			reakdown or Fiche 18A-1, Grid G-5)
			,
408	35570		creen Seal (Can be used on HM80 with stamped steel
		re	ecoil starter)
409	35569	Sr	pacer (Can be used on HM80 with stamped steel recoil
703	33303	-	arter)
			,
410	730573	De	ebris Screen Kit (Incl. 360, 370B, 387, 411 &413) (Can be
		us	sed on HM80 with stamped steel recoil starter)
111	2550	D	obrio Coroon (Con be used on LIMO) with stemped steel
411	35568		ebris Screen (Can be used on HM80 with stamped steel
		re	ecoil starter)
413	650907	Sc	crew, 5/16-18 x 1-5/8" (Can be used on HM80 with
.10			amped steel recoil starter)
			,
	730130		xh.Adapter Kit (Incl.274,277)(Use as req.)
425	730572		tarter Muff Kit (Incl. 370J, 426 & 427) (Can be used on
		H	M80 with die cast starter)
//20	650868	0.	crow 9.18 v 1.1/9" (3 Paguirod) (Llea ac required) (Pefer to
429	00000		crew, 8-18 x 1-1/8" (3 Required) (Use as required) (Refer to
		IVI	lechanics Handbook for installation instructions).

Ref #	Part Number	Qty	Description
430	611077	-	Alternator, Add on (Use as required) (Refer to Mechanics Handbook for installation instructions).
431	590609		Centering tube (Use with engines equipped with die cast aluminum starter)(Use as required) (Refer to Mechanics Handbook for installation instructions)
431	590610		Centering tube (Use as required) (Refer to Mechanics Handbook for installation instructions).
432	611078		A.C. Lighting Connector (Use as required) (Refer to Mechanics Handbook for installation instructions).
432	611079		D.C. Charging Connector (Use as required) (Refer to Mechanics Handbook for installation instructions).
433	590611		Alternator Shaft (4.00") (Use with engines equipped with cast aluminum starter)(Use as required) (Refer to Mechanics Handbook for installation instructions).
433	590636		Alternator Shaft (Use with engines equipped with stamped steel starter)(Use as required) (Refer to Mechanics Handbook for installation instructions).