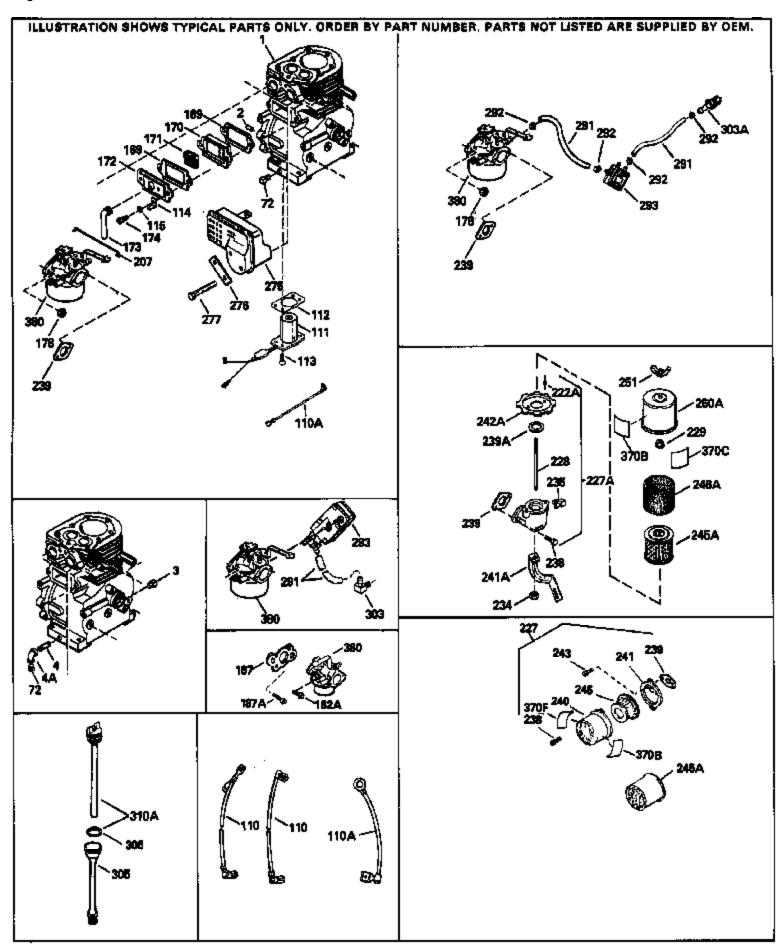


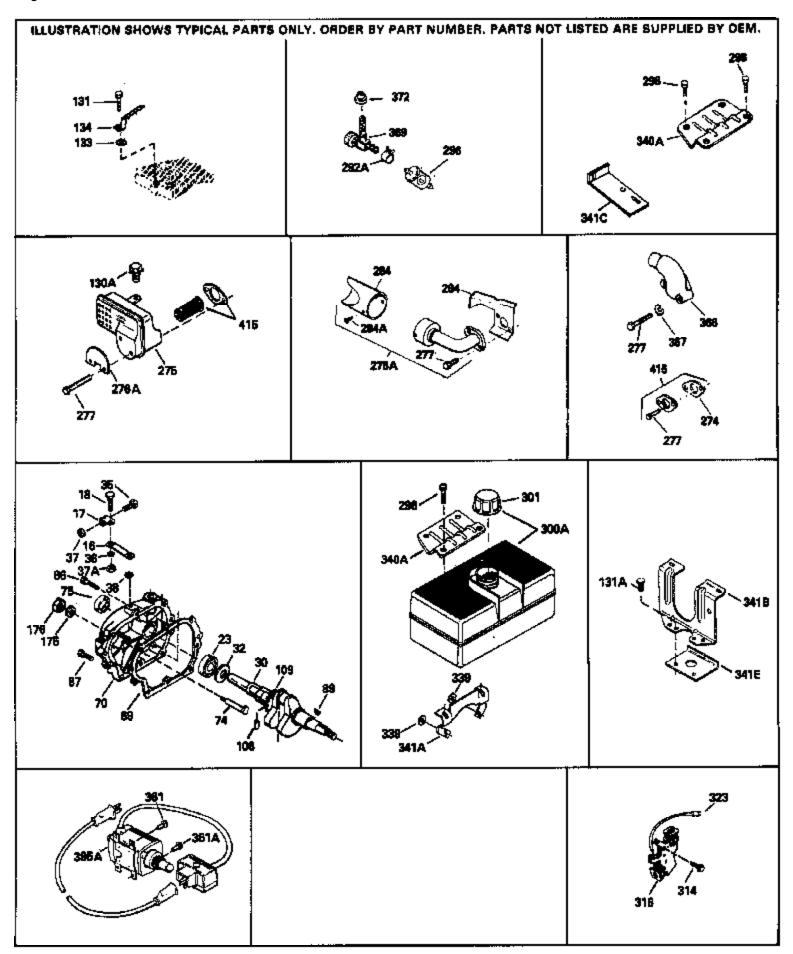
Pof #	Part Number Qty	Description
	35385	Cylinder (Incl. 2,20,72,72A) (3-1/8" Bore)
	27652	Pin, Dowel
	30700	Yoke, Governor
15B	650494	Screw, 6-40 x 5/16"
15	30699C	Rod Assy., Governor (Incl. 15A & 15B)
16	33454	Governor Lever Assy.
	29916	Clamp, Governor lever
	650548	Screw, 8-32 x 5/16"
	35326	Baffle, Blower housing
	650561	Screw, 1/4-20 x 5/8"
	35441A	Crankshaft
	29826	Screw, 10-32 x 3/4"
	29918	Lockwasher, #8 E.T.
	29216	Nut & Lockwasher, 10-32 "Keps"
	30322	Locknut, Hex "Keps", 8-32
38	29642	Ring, Retaining
45	35373A	Rod Assy., Connecting (Incl. 49)
46	650908	Bolt, Connecting rod
	650882	Bolt, Connecting rod
	34034	Lifter, Valve
	35374	Dipper, Oil
	35375	Camshaft (MCR)
	33273A	Extension, Blower housing
	650128	Screw, 10-24 x 1/2"
	35262	* Gasket, Cylinder cover
	35376	Cover, Cylinder (Incl. 75, 80, 311 & 312)
71	35377	Bushing, Crankshaft
72	27642	Plug, Oil drain
75	35319	Seal, Oil
	31845	Shaft, Mechanical governor
	30590A	Washer, Flat
	35378	Gear Assy., Governor (Incl. 81)
	30588A	Spool, Governor
	29193	
		Ring, Retaining
	650833	Screw, 1/4-20 x 1-3/16"
	650832	Screw, 1/4-20 x 1-11/16"
	32589	Key, Flywheel
	611090	Flywheel
92	650880	Washer, Belleville
93	650881	Nut, Hex (5/8-18) (Add-on alternator)
94	33450	Nut Lock, 10-32
95	30886A	Spring, Extension
	30845A	Bolt, Governor spring adjusting
97		Lockwasher, Heavy split, #10 (Buy loc ally)
	35135	Lamination Assy., Solid State
	610118	· ·
		Cover, Spark plug (Use as required)
	650872	Stud, Lamination mounting
	650814	Screw, Torx T-15, 10-24 x 1"
	34041A	* Gasket, Head
	34030A	Head, Cylinder
125	27878A	Exhaust Valve (Std.) (Incl. 151)
125	27880A	Exhaust Valve (1/32" OS) (Incl. 151)
	34035	Intake Valve (Std.) (Incl. 151)
	34036	Intake Valve (1/32" OS) (Incl. 151)
	650691	Washer (Use as req., but not w/6021A screw)
	26073	Washer, Flat (Use as required)
	650570	Washer, Flat (Use as required)
128	650690	Washer, Belleville

Ref #	Part Number	Qty Description
	650727	Screw, 5/16-18 x 1-3/4" (Use as requi red)
130A	6021A	Screw, 5/16-18 x 1-1/2" (Use as required, but do notuse with 650691 washer)
130	650694A	Screw, 5/16-18 x 2" (Use as required)
	650713	Screw, 5/16-18 x 5/8" (Use as require d)
	792028	Screw, 5/16-18 x 7/8" (Use as require d)
	33636	Resistor Spark Plug (RJ17LM)
	33369	Bracket, Governor gear
	650836	Screw, 10-24 x 1/2"
	35862	Seal Assy., Intake valve
	27882	Cap, Upper valve spring
	27881	Spring, Valve
	32581	Cap, Lower valve spring
	27896A	* Gasket, Breather cover
	28423	Body, Breather
	28424	Element, Breather
	28425	Cover, Valve spring
	35350	
	650128	Tube, Breather
	650597	Screw, 10-24 x 1/2" Screw, 10-24 x 5/9"
	29752	Screw, 10-24 x 5/8" Nut 8 Lockworker 1/4 28
		Nut & Lockwasher, 1/4-28
	30593	Clip, Primer line (Use as required)
	30088A	Screw, 1/4-28 x 1"
	33263	* Gasket, Carburetor
	33877	Pipe, Intake
	610973	Terminal Assy. (Use as required)
	33878	Link, Governor-to-throttle
	650378	Screw, Torx T-30, 5/16-18 x 1-1/8 "
	27915A	* Gasket, Intake pipe
	650824	Stud, 1/4-20 x 7.33 (Use as required)
228A	650851	Stud, 1/4-20 x 8.1 (Use as required) (Used with drilled thru elbow)
242	33267	Bracket, Air cleaner
	33269A	Cover, Air cleaner
	33375D	Blower Housing (For electric starter)
	650788	Screw, 5/16-18 x 3/4" (Use as require d)
	29747B	Screw, 5/16-24 x 21/32"
	33272B	Cover, Cylinder head
	391026	Muffler (Incl. 284, 284A & 416A) (This spark arresting muffler
2.02	33.323	can be used on any model.)
	33280A	Muffler
276	31588	Plate, Muffler locking
277	650729	Screw, 5/16-18 x 3-3/16"
281	33013	Cover, Starter bubble
282	650760	Screw, 8-32 x 3/8"
285	35287	Cup, Starter
286	35446	Screen, Starter (Stationary)
	29752	Nut & Lockwasher, 1/4-28
	29774	Fuel Line (Braided 8-1/4")(21 cm)(As req.)
	30705	Fuel Line (Braided 16")(41 cm)(Use as req.)
	30962	Fuel Line (Braided 32")(81 cm)(Use as req.)
	26460	Clamp, Fuel line (Use as required)
	650665	Screw, 1/4-15 x 7/8"
_30		- ,

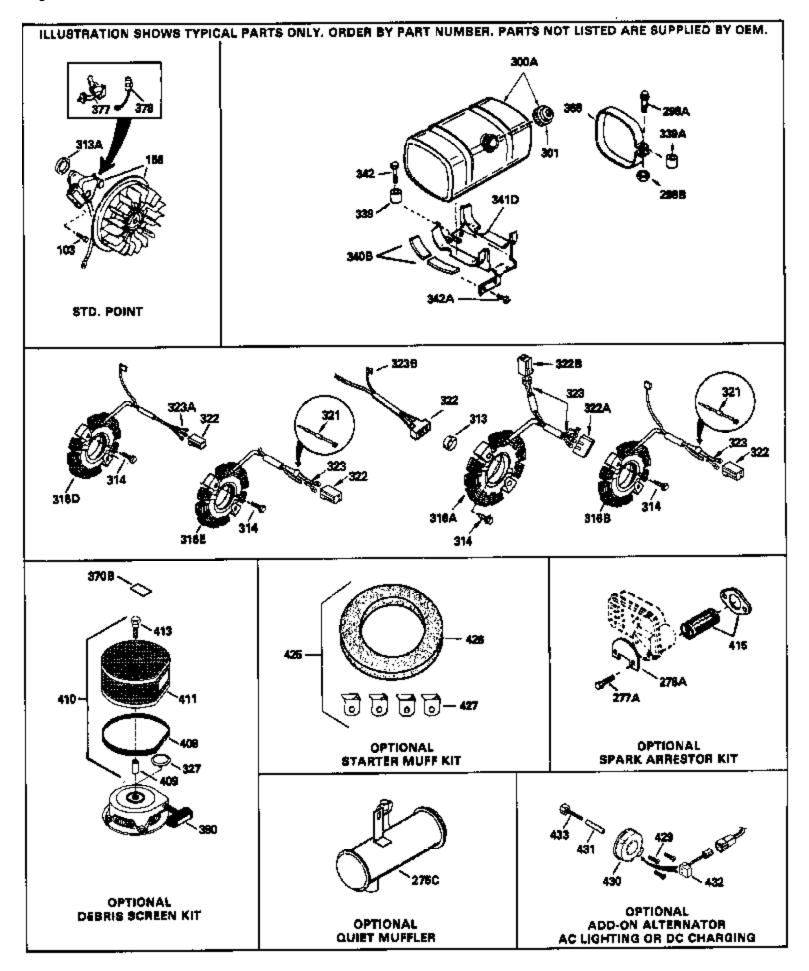
Ref #	Part Number	Qty	Description
	34156A		Fuel Tank (Incl. 292 & 301) NOTE: These tanks were builtwith different size fuel inlet openings. Tanks with the 1-3/16" I.D. opening use fuel cap 34210. Tanks with the 1-1/2" I.D. opening use fuel cap 35355.
	410144B 33032		Fuel Cap (White Plastic)(Std)(1-1/2" I.D.) Fuel Cap (Red Plastic) (Spurt Resistant, Low Profile) (1-3/16" I.D.)
301	34210		Fuel Cap (Red Plastic) (Spurt Resistant, High Profile) (1-3/16" I.D)
305 306 308 310 325 327 340 341 342 370 370J 370A	35355 35554 35499 35540 36205 29443 34246 35392 34154 34155 650561 34346 34870 34686 34387		Fuel Cap (Red plastic) (1-1/2" I.D.) Tube, Oil fill "O" Ring Clip, Fill tube Dipstick Clip, Fuel line (Use as required) Clip, Ground wire (Use as required) Plug, Starter Plate, Fuel tank mounting Bracket, Fuel tank mounting Screw, 1/4-20 x 5/8" Decal, Instruction Decal, Instruction Can be used on HM80 with diecast starter. Decal, Instruction Can be used on HM80 with stamped steel recoil starter.
	631021 632351		Inlet Needle, Seat & Clip Assy. Carburetor (Incl. 184) (Refer to Division 5, Section A, page 188 for breakdown or Fiche18A-1, Grid F-5)
390A	590633		Rewind Starter (Refer to Division 5, Section C, page 30 for breakdown or Fiche 18A-1, Grid G-5)
395	33329D		Starter Motor Kit (110-120 Volt) This 110-120 volt starter motor kit may have been added to this engine. It can be added only if cylinder hasdrilled and tapped starter mounting bosses and a ring gear flywheel. Refer to service number stamped on end cap of motor, or on decal for identification. Ref
420	33279G 730225 730226		Gasket Set (Incl. items marked*) SAE 30, 4-Cycle Engine Oil (Quart) SAE 5W30, 4-Cycle Engine Oil (Quart)



Ref #	Part Number	Qty	Description
1	35385		Cylinder (Incl. 2,20,72,72A) (3-1/8" Bore)
2	27652		Pin, Dowel
72	27642		Plug, Oil drain
97			Lockwasher, Heavy split, #10 (Buy loc ally)
127A	26073		Washer, Flat (Use as required)
127A	650570		Washer, Flat (Use as required)
169	27896A		* Gasket, Breather cover
	28423		Body, Breather
	28424		Element, Breather
	28425		Cover, Valve spring
	35350		Tube, Breather
	650128		Screw, 10-24 x 1/2"
	650597		Screw, 10-24 x 5/8"
	29752		Nut & Lockwasher, 1/4-28
	30593		Clip, Primer line (Use as required)
	33878		Link, Governor-to-throttle
	730127		Air Cleaner Ass'y. (Incl.238,239,240,241,243,245 & 370)
			(Use as required)
	300404		,
227	730164		Air Cleaner Ass'y. (Incl. 238, 239, 240, 241, 243 & 245) (Use
			as required)
228A	650824		Stud, 1/4-20 x 7.33 (Use as required)
	650851		Stud, 1/4-20 x 8.1 (Use as required) (Used with drilled thru
			elbow)
200	070704		
	27272A		* Gasket, Air cleaner
	27272A		* Gasket, Air cleaner
	33266		Bracket, Air cleaner
	33267		Bracket, Air cleaner
	28820		Screw, 10-32 x 1/2"
	34700		Element, Air cleaner
	33268		Element, Air cleaner
	33269A		Cover, Air cleaner
	650513		Nut, Wing, 1/2-20
	33280A		Muffler
275B	391026		Muffler (Incl. 284, 284A & 416A) (This spark arresting muffler
			can be used on any model.)
276	31588		Plate, Muffler locking
	650729		Screw, 5/16-18 x 3-3/16"
	26460		Clamp, Fuel line (Use as required)
	35554		Tube, Oil fill
	35499		"O" Ring
	34870		Decal, Instruction Can be used on HM80 with diecast starter.
	34387		Decal, Instruction Can be used on HM80 with stamped steel
3700	0.1001		recoil starter.
380	632351		Carburetor (Incl. 184) (Refer to Division 5, Section A, page
			188 for breakdown or Fiche18A-1, Grid F-5)



Ref #	Part Number C	ty Description
16	33454	Governor Lever Assy.
	29916	Clamp, Governor lever
	650548	Screw, 8-32 x 5/16"
	35441A	Crankshaft
	29826	Screw, 10-32 x 3/4"
	29918	Lockwasher, # 8 E.T.
	30322	Locknut, Hex "Keps", 8-32
	29216	Nut & Lockwasher, 10-32 "Keps"
	29642	•
		Ring, Retaining * Cooket Odinder cover
	35262 35376	* Gasket, Cylinder cover
	35376 34855	Cover, Cylinder (Incl. 75, 80, 311 & 312)
	31855	Retainer, Bearing
	35319	Seal, Oil
	650833	Screw, 1/4-20 x 1-3/16"
	650832	Screw, 1/4-20 x 1-11/16"
	32589	Key, Flywheel
97		Lockwasher, Heavy split, #10 (Buy loc ally)
	26073	Washer, Flat (Use as required)
	650570	Washer, Flat (Use as required)
130A	6021A	Screw, 5/16-18 x 1-1/2" (Use as required, but do notuse with
		650691 washer)
131	650802	Screw, 1/4-20 x 5/8" (Use as required)
131	650737	Screw, 1/4-20 x 1/2" (Use as required)
131	650738	Screw, 1/4-20 x 5/8" (Use as required)
131A	650713	Screw, 5/16-18 x 5/8" (Use as require d)
131A	792028	Screw, 5/16-18 x 7/8" (Use as require d)
	650890	Washer, Lock, 5/16"
	30747	Clip, Spark plug shorting
	30593	Clip, Primer line (Use as required)
	650824	Stud, 1/4-20 x 7.33 (Use as required)
	650851	Stud, 1/4-20 x 8.1 (Use as required) (Used with drilled thru
220/ (elbow)
242	33267	Bracket, Air cleaner
	33269A	Cover, Air cleaner
	35865	Gasket, Exhaust (Use as required)
	391026	Muffler (Incl. 284, 284A & 416A) (This spark arresting muffler
2130	391020	can be used on any model.)
		,
	33280A	Muffler
277	650729	Screw, 5/16-18 x 3-3/16"
298	650665	Screw, 1/4-15 x 7/8"
301	410144B	Fuel Cap (White Plastic)(Std)(1-1/2" I.D.)
301	33032	Fuel Cap (Red Plastic) (Spurt Resistant, Low Profile) (1-3/16"
		I.D.)
301	34210	Fuel Cap (Red Plastic) (Spurt Resistant, High Profile)
301		(1-3/16" I.D)
301	35355	Fuel Cap (Red plastic) (1-1/2" I.D.)
	35038	Spacer, Tank
	34870	Decal, Instruction Can be used on HM80 with diecast starter.
	730130	Exh.Adapter Kit (Incl.274,277)(Use as req.)
710	100100	



97		Qty	Description Lockwasher, Heavy split, #10 (Buy loc ally)
	650814		Screw, Torx T-15, 10-24 x 1"
127A	26073		Washer, Flat (Use as required)
127A	650570		Washer, Flat (Use as required)
179B	30593		Clip, Primer line (Use as required)
	650824		Stud, 1/4-20 x 7.33 (Use as required)
	650851		Stud, 1/4-20 x 8.1 (Use as required) (Used with drilled thru
ZZOA	000001		elbow)
242	33267		Bracket, Air cleaner
250B	33269A		Cover, Air cleaner
275C	35824		Muffler (Optional quiet muffler)
275B	391026		Muffler (Incl. 284, 284A & 416A) (This spark arresting muffler
			can be used on any model.)
277A	650696		Screw, 5/16-18x2-3/4" (Used with 276A)
301	410144B		Fuel Cap (White Plastic)(Std)(1-1/2" I.D.)
	33032		Fuel Cap (Red Plastic) (Spurt Resistant, Low Profile) (1-3/16"
			I.D.)
301	34210		Fuel Cap (Red Plastic) (Spurt Resistant, High Profile)
			(1-3/16" I.D)
301	35355		Fuel Cap (Red plastic) (1-1/2" I.D.)
327	35392		Plug, Starter
339	35038		Spacer, Tank
	650561		Screw, 1/4-20 x 5/8"
	34387		Decal, Instruction Can be used on HM80 with stamped steel
3705	34007		recoil starter.
370.1	34870		Decal, Instruction Can be used on HM80 with diecast starter.
	35570		Screen Seal (Can be used on HM80 with stamped steel
-100	33570		recoil starter)
409	35569		Spacer (Can be used on HM80 with stamped steel recoil starter)
410	730573		Debris Screen Kit (Incl. 360, 370B, 387, 411 &413) (Can be
110	700070		used on HM80 with stamped steel recoil starter)
411	35568		Debris Screen (Can be used on HM80 with stamped steel
			recoil starter)
413	650907		Screw, 5/16-18 x 1-5/8" (Can be used on HM80 with stamped steel recoil starter)
			stamped steer recoil starter)
415	730130		Exh.Adapter Kit (Incl.274,277)(Use as req.)
425	730572		Starter Muff Kit (Incl. 370J, 426 & 427) (Can be used on
•			HM80 with die cast starter)
429	650868		Screw, 8-18 x 1-1/8" (3 Required) (Use as required) (Refer to
120			Mechanics Handbook for installation instructions).
430	611077		Alternator, Add on (Use as required) (Refer to Mechanics
.00	5.1.6.1		Handbook for installation instructions).
431	590609		Centering tube (Use with engines equipped with die cast
101			aluminum starter)(Use as required) (Refer to Mechanics
			Handbook for installation instructions)
			i iai iaboon toi ii istalialioti ii isti uoliolis)
431	590610		Centering tube (Use as required) (Refer to Mechanics
			Handbook for installation instructions).
	044070		,
432	611078		A.C. Lighting Connector (Use as required) (Refer to
			Mechanics Handbook for installation instructions).

Ref # Part Number 432 611079	Qty Description D.C. Charging Connector (Use as required) (Refer to Mechanics Handbook for installation instructions).
433 590611	Alternator Shaft (4.00") (Use with engines equipped with cast aluminum starter)(Use as required) (Refer to Mechanics Handbook for installation instructions).
433 590636	Alternator Shaft (Use with engines equipped with stamped steel starter)(Use as required) (Refer to Mechanics Handbook for installation instructions).