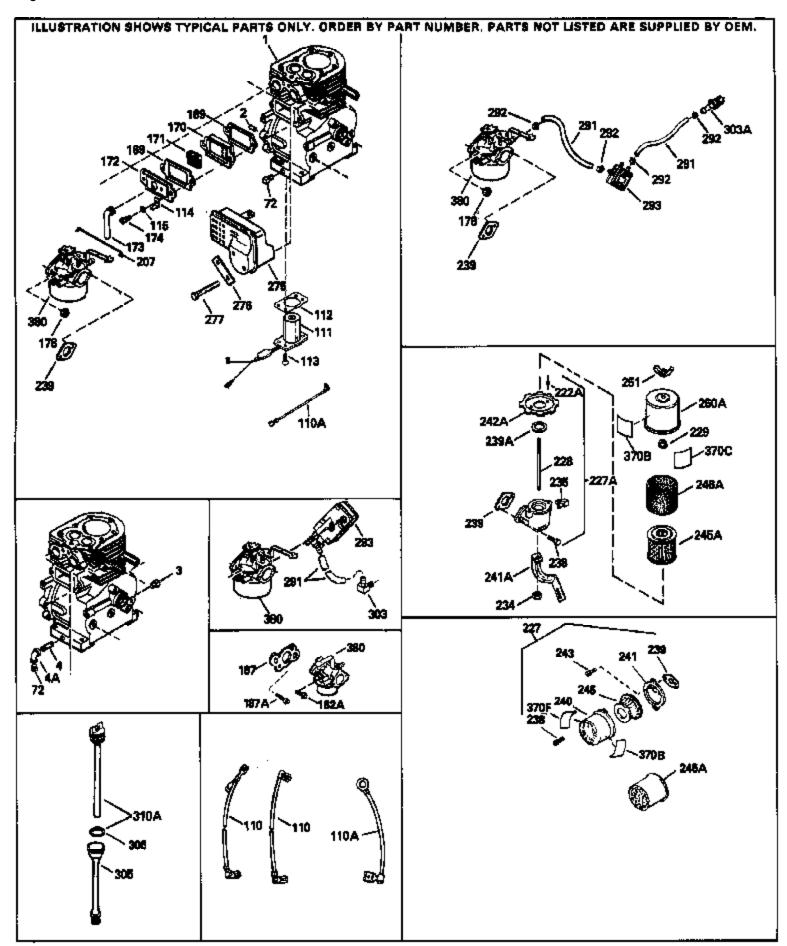


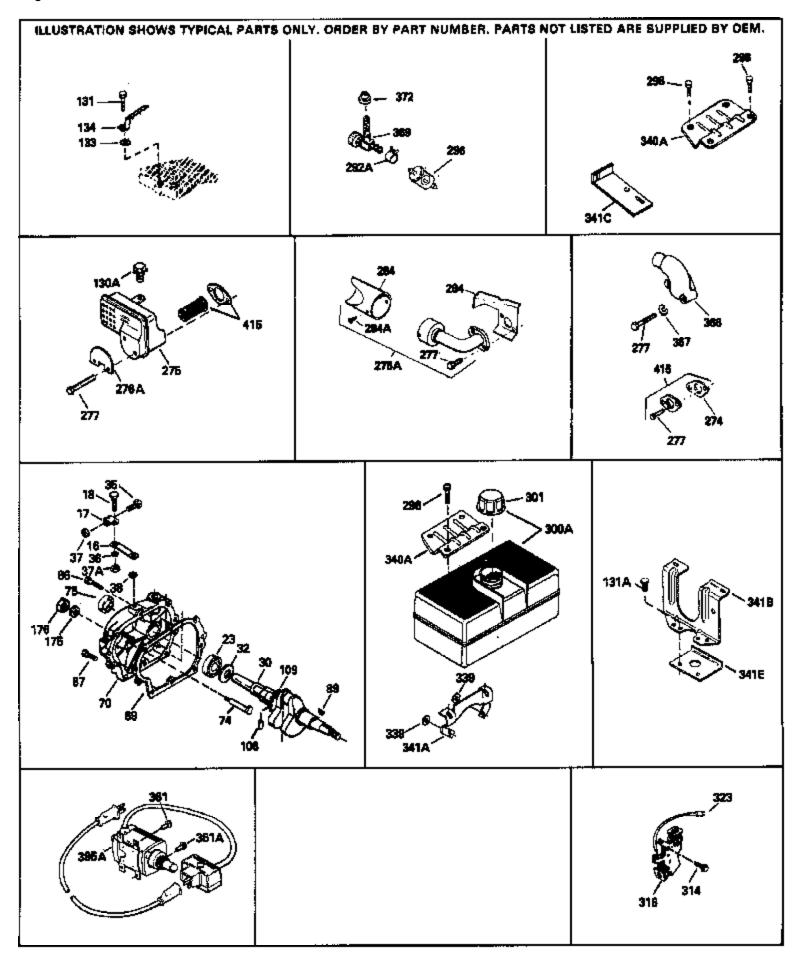
Ref #	Part Number Q	ty Description
	35385	Cylinder (Incl. 2,20,72,72A) (3-1/8" Bore)
	27652	Pin, Dowel
	30700	Yoke, Governor
	650494	Screw, 6-40 x 5/16"
	30699C	Rod Assy., Governor (Incl. 15A & 15B)
	33454	Governor Lever Assy.
	29916	Clamp, Governor lever
	650548	Screw, 8-32 x 5/16"
	34663	Spring, Speed control
	35319	Seal, Oil
		·
	35326 650564	Baffle, Blower housing
	650561 35460A	Screw, 1/4-20 x 5/8"
	35469A	Crankshaft
	29826	Screw, 10-32 x 3/4"
	29918	Lockwasher, #8 E.T.
	29216	Nut & Lockwasher, 10-32 "Keps"
	30322	Locknut, Hex "Keps", 8-32
	29642	Ring, Retaining
	34552	Piston, Pin & Ring Set (Std.)(Incl. 4 1-43)
	34553	Piston, Pin & Ring Set (.010)(Incl. 4 1-43)
	34554	Piston, Pin & Ring Set (.020)(Incl. 4 1-43)
	34329A	Piston & Pin Ass'y. (Std.) (Incl. 43)
	34330A	Piston & Pin Ass'y. (.010) (Incl. 43)
	34331A	Piston & Pin Ass'y. (.020) (Incl. 43)
42	34332	Ring Set (Std.)
42	34333	Ring Set (.010)
42	34334	Ring Set (.020)
43	27888	Piston Pin Retaining Ring
45	35373A	Rod Assy., Connecting (Incl. 49)
46	650908	Bolt, Connecting rod
47	650882	Bolt, Connecting rod
48	34034	Lifter, Valve
	35375	Camshaft (MCR)
	33273A	Extension, Blower housing
	650128	Screw, 10-24 x 1/2"
	35262	* Gasket, Cylinder cover
	33626B	Cyl. Cover (Incl.71,74,75,80,175,176, 311,312)
	27642	Plug, Oil drain
	33625	Seal, Oil
	31845	Shaft, Mechanical governor
	30590A	Washer, Flat
	35378	Gear Assy., Governor (Incl. 81)
	30588A	Spool, Governor
	29193	Ring, Retaining
	650833	Screw, 1/4-20 x 1-3/16"
	650832	Screw, 1/4-20 x 1-3/10"
	32589	Key, Flywheel
	611090	Flywheel
	650880	Washer, Belleville
	650881	Nut, Hex (5/8-18) (Add-on alternator)
93 97	00000 I	Lockwasher, Heavy split, #10 (Buy loc ally)
	25125	
	35135 610118	Lamination Assy., Solid State
	610118	Cover, Spark plug (Use as required)
	650872 650814	Stud, Lamination mounting
	650814	Screw, Torx T-15, 10-24 x 1"
	35187	Ground Wire
	34041A	* Gasket, Head
120	34030A	Head, Cylinder

	D 111 1	<u> </u>
		Description (2) 1) (1) (1) (2) (2) (3) (4) (5) (4) (5) (5) (6) (6) (6) (6) (6) (6) (6) (6) (6) (6
	27878A	Exhaust Valve (Std.) (Incl. 151)
	27880A	Exhaust Valve (1/32" OS) (Incl. 151)
	34035	Intake Valve (Std.) (Incl. 151)
126	34036	Intake Valve (1/32" OS) (Incl. 151)
127	650691	Washer (Use as req., but not w/6021A screw)
127A	26073	Washer, Flat (Use as required)
127A	650570	Washer, Flat (Use as required)
	650690	Washer, Belleville
	650727	Screw, 5/16-18 x 1-3/4" (Use as requi red)
	6021A	Screw, 5/16-18 x 1-1/2" (Use as required, but do notuse with
130A	002174	650691 washer)
130	650694A	Screw, 5/16-18 x 2" (Use as required)
	650713	Screw, 5/16-18 x 5/8" (Use as require d)
	792028	Screw, 5/16-18 x 7/8" (Use as require d)
	33636	Resistor Spark Plug (RJ17LM)
	33369	Bracket, Governor gear
	650836	Screw, 10-24 x 1/2"
		·
	27882	Cap, Upper valve spring
	35862	Seal Assy., Intake valve
	27881	Spring, Valve
	32581	Cap, Lower valve spring
169	27896A	* Gasket, Breather cover
170	28423	Body, Breather
171	28424	Element, Breather
172	28425	Cover, Valve spring
	35350	Tube, Breather
	650128	Screw, 10-24 x 1/2"
	650597	Screw, 10-24 x 5/8"
	29752	Nut & Lockwasher, 1/4-28
		•
	30593	Clip, Primer line (Use as required)
	30088A	Screw, 1/4-28 x 1"
	33263	* Gasket, Carburetor
	34707	Pipe, Intake
	34661	Link, Governor
	34677	Control Bracket (Incl.19,19A,203,204, 206,209)
203	31342	Spring, Compression
204	650549	Screw, 5-40 x 7/16"
206	610973	Terminal Assy. (Use as required)
	33878	Link, Governor-to-throttle
	650821	Screw, 10-32 x 1/2"
	32410	Knob, Control
	650378	Screw, Torx T-30, 5/16-18 x 1-1/8 "
	27915A	* Gasket, Intake pipe
		· · · · · · · · · · · · · · · · · · ·
	650824	Stud, 1/4-20 x 7.33 (Use as required)
228A	650851	Stud, 1/4-20 x 8.1 (Use as required) (Used with drilled thru elbow)
242	33267	Bracket, Air cleaner
	33269A	Cover, Air cleaner
	33375D	Blower Housing (For electric starter)
	650788	Screw, 5/16-18 x 3/4" (Use as require d)
	29747B	Screw, 5/16-24 x 21/32"
	33272B	Cover, Cylinder head
275B	391026	Muffler (Incl. 284, 284A & 416A) (This spark arresting muffler
		can be used on any model.)
275	33280A	Muffler
	31588	Plate, Muffler locking
2/0	31000	i iate, mullier locking

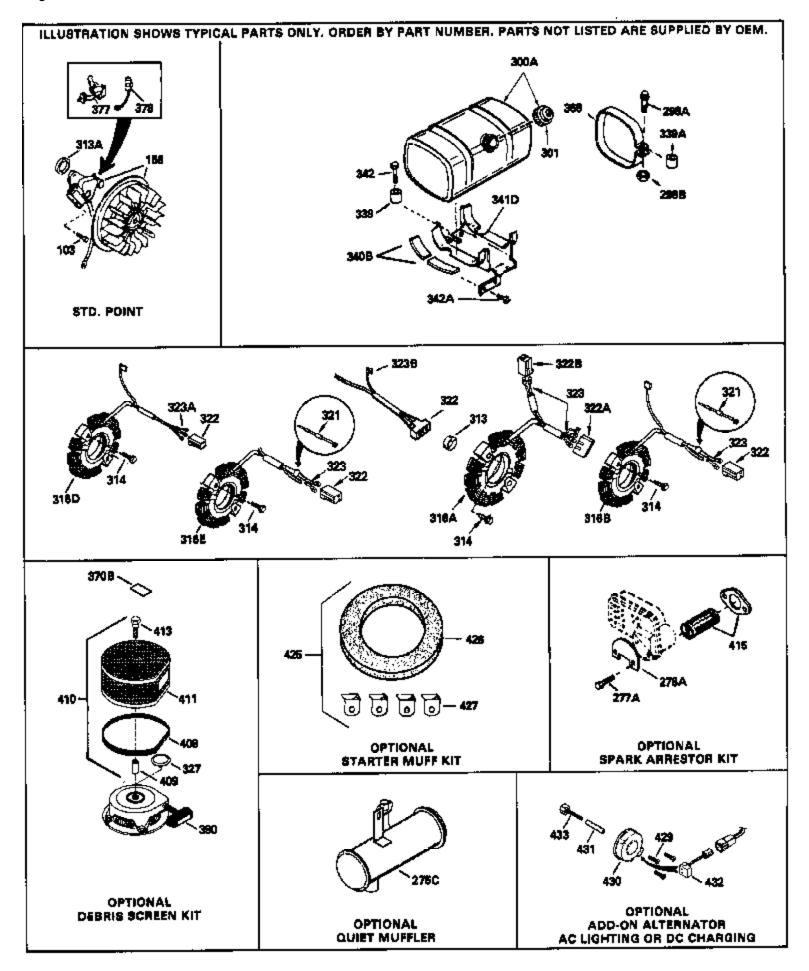
Ref #	Part Number	/ Description	
281 282 285 286B 290 290 290 292 298 300	650729 33013 650760 35287 35654 29774 30705 30962 26460 650665 34156A	Screw, 5/16-18 x 3-3/16" Cover, Starter bubble Screw, 8-32 x 3/8" Cup, Starter Hub & Screen Assy. Fuel Line (Braided 8-1/4")(21 cm)(As req.) Fuel Line (Braided 16")(41 cm)(Use as req.) Fuel Line (Braided 32")(81 cm)(Use as req.) Clamp, Fuel line (Use as required) Screw, 1/4-15 x 7/8" Fuel Tank (Incl. 292 & 301) NOTE: These tanks builtwith different size fuel inlet openings. Tanks 1-3/16" I.D. opening use fuel cap 34210. Tanks v 1-1/2" I.D. opening use fuel cap 35355.	with the
	410144B 33032	Fuel Cap (White Plastic)(Std)(1-1/2" I.D.) Fuel Cap (Red Plastic) (Spurt Resistant, Low Pr I.D.)	ofile) (1-3/16"
301	34210	Fuel Cap (Red Plastic) (Spurt Resistant, High Pt (1-3/16" I.D)	rofile)
305 306 308 310 325 325 340 341 342	35355 35554 35499 35540 36205 29443 34246 34154 34155 650561 34387	Fuel Cap (Red plastic) (1-1/2" I.D.) Tube, Oil fill "O" Ring Clip, Fill tube Dipstick Clip, Fuel line (Use as required) Clip, Ground wire (Use as required) Plate, Fuel tank mounting Bracket, Fuel tank mounting Screw, 1/4-20 x 5/8" Decal, Instruction Can be used on HM80 with st recoil starter.	amped steel
370F 370 370A 379	34870 35344 34346 34686 631021 632351	Decal, Instruction Can be used on HM80 with di Decal, Instruction Decal, Instruction Decal, Name Inlet Needle, Seat & Clip Assy. Carburetor (Incl. 184) (Refer to Division 5, Section 188 for breakdown or Fiche18A-1, Grid F-5)	
	590343 33329D	Rope & Handle, Starter Starter Motor Kit (110-120 Volt) This 110-120 vo motor kit may have been added to this engine. It added only if cylinder hasdrilled and tapped start bosses and a ring gear flywheel. Refer to service stamped on end cap of motor, or on decal for id- Ref	can be er mounting e number
420	33279G 730225 730226	Gasket Set (Incl. items marked*) SAE 30, 4-Cycle Engine Oil (Quart) SAE 5W30, 4-Cycle Engine Oil (Quart)	



	Part Number	Qty	Description Outlinder (Incl. 2.20.72.72A) (2.4/0 Pore)
	35385		Cylinder (Incl. 2,20,72,72A) (3-1/8" Bore)
	27652		Pin, Dowel
	34663		Spring, Speed control
	27642		Plug, Oil drain
97			Lockwasher, Heavy split, #10 (Buy loc ally)
110	35187		Ground Wire
127A	26073		Washer, Flat (Use as required)
127A	650570		Washer, Flat (Use as required)
	27896A		* Gasket, Breather cover
	28423		Body, Breather
	28424		Element, Breather
	28425		Cover, Valve spring
	35350		Tube, Breather
	650128		Screw, 10-24 x 1/2"
	650597		Screw, 10-24 x 5/8"
	29752		Nut & Lockwasher, 1/4-28
	30593		Clip, Primer line (Use as required)
	34677		Control Bracket (Incl.19,19A,203,204, 206,209)
	33878		Link, Governor-to-throttle
227	730127		Air Cleaner Ass'y. (Incl.238,239,240,241,243,245 & 370)
			(Use as required)
207	730164		Air Clannar Apply (Incl. 220, 220, 240, 241, 242, 9, 245) (Llan
221	730104		Air Cleaner Ass'y. (Incl. 238, 239, 240, 241, 243 & 245) (Use
			as required)
228A	650824		Stud, 1/4-20 x 7.33 (Use as required)
	650851		Stud, 1/4-20 x 8.1 (Use as required) (Used with drilled thru
			elbow)
			,
	27272A		* Gasket, Air cleaner
	27272A		* Gasket, Air cleaner
241	33266		Bracket, Air cleaner
242	33267		Bracket, Air cleaner
243	28820		Screw, 10-32 x 1/2"
245A	34700		Element, Air cleaner
245	33268		Element, Air cleaner
	33269A		Cover, Air cleaner
	650513		Nut, Wing, 1/2-20
	391026		Muffler (Incl. 284, 284A & 416A) (This spark arresting muffler
2100	001020		can be used on any model.)
			,
	33280A		Muffler
	31588		Plate, Muffler locking
277	650729		Screw, 5/16-18 x 3-3/16"
292	26460		Clamp, Fuel line (Use as required)
305	35554		Tube, Oil fill
	35499		"O" Ring
	34870		Decal, Instruction Can be used on HM80 with diecast starter.
	34387		Decal, Instruction Can be used on HM80 with stamped steel
5. OB			recoil starter.
	35344		Decal, Instruction
380	632351		Carburetor (Incl. 184) (Refer to Division 5, Section A, page
			188 for breakdown or Fiche18A-1, Grid F-5)
2000	500242		
390B	590343		Rope & Handle, Starter



Ref #	Part Number (ty Descrip	otion
	33454		or Lever Assy.
	29916		Governor lever
	650548	•	8-32 x 5/16"
	34663		Speed control
23	33627	Bearing	g, Ball
30	35469A	Cranksl	haft
	33628		r, Thrust
	29826		10-32 x 3/4"
	29918		asher, #8 E.T.
	29216		_ockwasher, 10-32 "Keps"
37A	30322	Locknu	ıt, Hex "Keps", 8-32
38	29642	Ring, R	Retaining
69	35262		et, Cylinder cover
	33626B		over (Incl.71,74,75,80,175,176, 311,312)
	31855	•	er, Bearing
			•
	33625	Seal, C	
	650833	Screw,	1/4-20 x 1-3/16"
87	650832	Screw,	1/4-20 x 1-11/16"
89	32589	Key, Fly	vwheel
97			asher, Heavy split, #10 (Buy loc ally)
	26073		r, Flat (Use as required)
			• •
	650570		r, Flat (Use as required)
130A	6021A		5/16-18 x 1-1/2" (Use as required, but do notuse with
		650691	washer)
131	650802	Screw.	1/4-20 x 5/8" (Use as required)
	650737		1/4-20 x 1/2" (Use as required)
	650738		1/4-20 x 5/8" (Use as required)
	650713		5/16-18 x 5/8" (Use as require d)
	792028	•	5/16-18 x 7/8" (Use as require d)
175	650778	Lockwa	asher
176	650580	Nut, Lo	ock, 10-24
179B	30593		rimer line (Use as required)
	34677		Bracket (Incl.19,19A,203,204, 206,209)
	650824		/4-20 x 7.33 (Use as required)
			, ,
228A	650851		/4-20 x 8.1 (Use as required) (Used with drilled thru
		elbow)	
242	33267	Bracket	t, Air cleaner
	33269A		Air cleaner
	35865		; Exhaust (Use as required)
	33280A	Muffler	
2/5B	391026		(Incl. 284, 284A & 416A) (This spark arresting muffler
		can be	used on any model.)
277	650729	Screw	5/16-18 x 3-3/16"
	650665	-	1/4-15 x 7/8"
	410144B		ap (White Plastic)(Std)(1-1/2" I.D.)
301	33032	Fuel Ca	ap (Red Plastic) (Spurt Resistant, Low Profile) (1-3/16"
		I.D.)	
301	34210	Fuel Ca	ap (Red Plastic) (Spurt Resistant, High Profile)
		(1-3/16'	
301	35355	Fuel Ca	ap (Red plastic) (1-1/2" I.D.)
	35038	Spacer,	
	35857		Fuel shut-off
	34870		Instruction Can be used on HM80 with diecast starter.
	590343		& Handle, Starter
415	730130	Exh.Ad	lapter Kit (Incl.274,277)(Use as req.)



Dof #	Don't N. mark ou	n. Description
	Part Number Qt 34663	by Description Spring, Speed control
97	34003	
	CE004.4	Lockwasher, Heavy split, #10 (Buy loc ally)
	650814	Screw, Torx T-15, 10-24 x 1"
	26073	Washer, Flat (Use as required)
	650570	Washer, Flat (Use as required)
	30593	Clip, Primer line (Use as required)
	34677	Control Bracket (Incl.19,19A,203,204, 206,209)
	650824	Stud, 1/4-20 x 7.33 (Use as required)
228A	650851	Stud, 1/4-20 x 8.1 (Use as required) (Used with drilled thru
		elbow)
242	33267	Bracket, Air cleaner
	33269A	Cover, Air cleaner
	35824	·
	391026	Muffler (Optional quiet muffler)
2/30	391020	Muffler (Incl. 284, 284A & 416A) (This spark arresting muffler
		can be used on any model.)
277A	650696	Screw, 5/16-18x2-3/4" (Used with 276A)
301	410144B	Fuel Cap (White Plastic)(Std)(1-1/2" I.D.)
301	33032	Fuel Cap (Red Plastic) (Spurt Resistant, Low Profile) (1-3/16"
		I.D.)
201	24240	•
301	34210	Fuel Cap (Red Plastic) (Spurt Resistant, High Profile) (1-3/16" I.D)
		(I-3/10 I.U)
301	35355	Fuel Cap (Red plastic) (1-1/2" I.D.)
339	35038	Spacer, Tank
342	650561	Screw, 1/4-20 x 5/8"
	34870	Decal, Instruction Can be used on HM80 with diecast starter.
	34387	Decal, Instruction Can be used on HM80 with stamped steel
		recoil starter.
200P	590343	Dana & Handla Startar
		Rope & Handle, Starter
400	35570	Screen Seal (Can be used on HM80 with stamped steel
		recoil starter)
409	35569	Spacer (Can be used on HM80 with stamped steel recoil
		starter)
410	730573	Debris Screen Kit (Incl. 360, 370B, 387, 411 &413) (Can be
410	730373	used on HM80 with stamped steel recoil starter)
		used on Hiviou with stamped steel recoil starter)
411	35568	Debris Screen (Can be used on HM80 with stamped steel
		recoil starter)
112	650907	Sorow 5/16 19 x 1 5/9" (Can be used on HM90 with
413	050907	Screw, 5/16-18 x 1-5/8" (Can be used on HM80 with
		stamped steel recoil starter)
415	730130	Exh.Adapter Kit (Incl.274,277)(Use as req.)
425	730572	Starter Muff Kit (Incl. 370J, 426 & 427) (Can be used on
		HM80 with die cast starter)
420	CE00C0	Caray 0.10 v.1.1/0" /2 Decruired) /Llee on required) /Defer to
429	650868	Screw, 8-18 x 1-1/8" (3 Required) (Use as required) (Refer to
		Mechanics Handbook for installation instructions).
430	611077	Alternator, Add on (Use as required) (Refer to Mechanics
		Handbook for installation instructions).
404	500600	,
431	590609	Centering tube (Use with engines equipped with die cast
		aluminum starter)(Use as required) (Refer to Mechanics
		Handbook for installation instructions)
431	590610	Centering tube (Use as required) (Refer to Mechanics
		Handbook for installation instructions).
		,

Ref #	Part Number	Qty	Description
432	611078		A.C. Lighting Connector (Use as required) (Refer to Mechanics Handbook for installation instructions).
432	611079		D.C. Charging Connector (Use as required) (Refer to Mechanics Handbook for installation instructions).
433	590611		Alternator Shaft (4.00") (Use with engines equipped with cast aluminum starter)(Use as required) (Refer to Mechanics Handbook for installation instructions).
433	590636		Alternator Shaft (Use with engines equipped with stamped steel starter)(Use as required) (Refer to Mechanics Handbook for installation instructions).