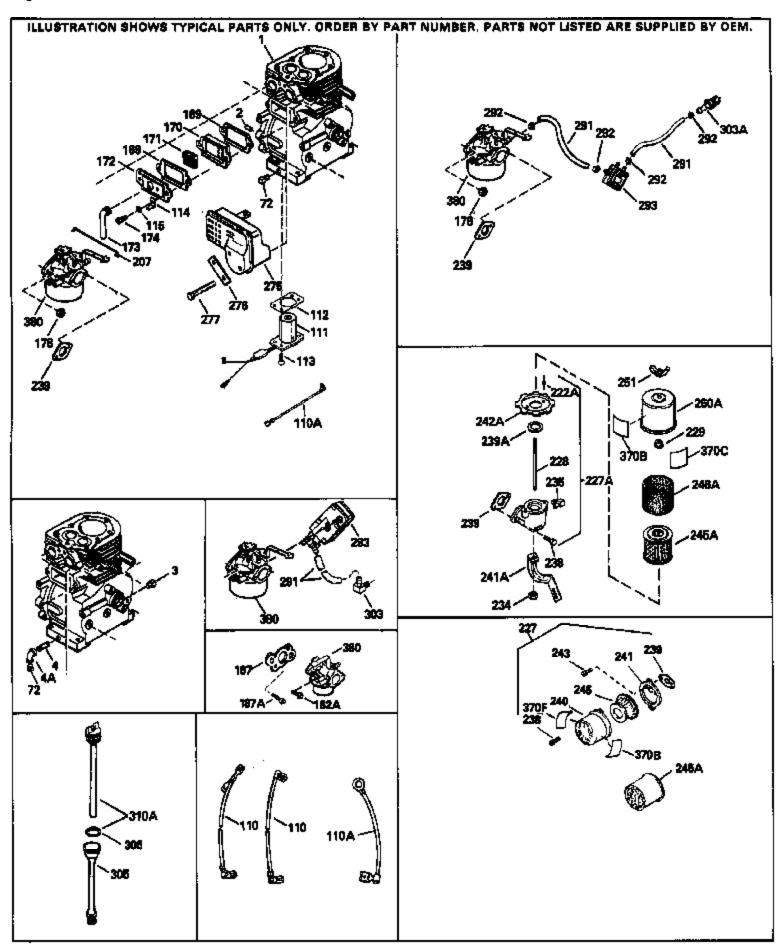


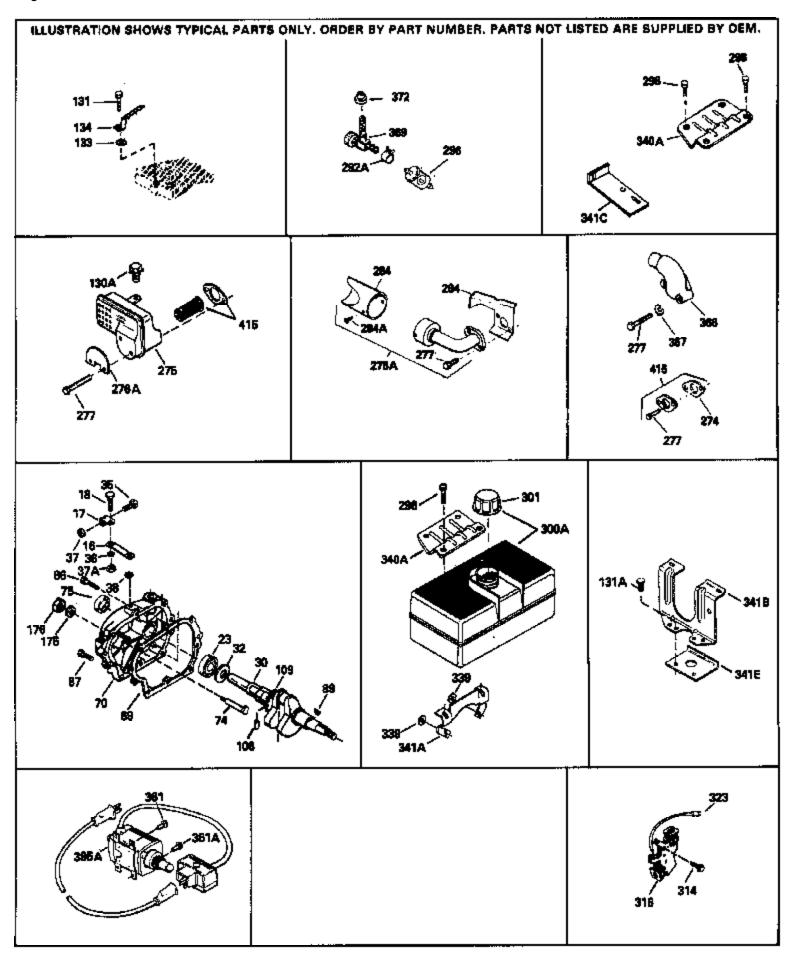
Ref #	Part Number Qty	Description
	35385	Cylinder (Incl. 2,20,72,72A) (3-1/8" Bore)
	27652	Pin, Dowel
	650494	Screw, 6-40 x 5/16"
	30700	Yoke, Governor
		•
	30699C	Rod Assy., Governor (Incl. 15A & 15B)
	33454	Governor Lever Assy.
	29916	Clamp, Governor lever
	650548	Screw, 8-32 x 5/16"
	34663	Spring, Speed control
	35319	Seal, Oil
25	35326	Baffle, Blower housing
26	650561	Screw, 1/4-20 x 5/8"
30	35571A	Crankshaft
35	29826	Screw, 10-32 x 3/4"
	29918	Lockwasher, #8 E.T.
	29216	Nut & Lockwasher, 10-32 "Keps"
	30322	Locknut, Hex "Keps", 8-32
	29642	Ring, Retaining
	34552	Piston, Pin & Ring Set (Std.)(Incl. 4 1-43)
	34553	Piston, Pin & Ring Set (.010)(Incl. 4 1-43)
	34554	Piston, Pin & Ring Set (.020)(Incl. 4 1-43)
	34329A	Piston & Pin Ass'y. (Std.) (Incl. 43)
	34330A	Piston & Pin Ass'y. (.010) (Incl. 43)
	34331A	Piston & Pin Ass'y. (.020) (Incl. 43)
42	34332	Ring Set (Std.)
42	34333	Ring Set (.010)
42	34334	Ring Set (.020)
43	27888	Piston Pin Retaining Ring
45	35373A	Rod Assy., Connecting (Incl. 49)
	650908	Bolt, Connecting rod
	650882	Bolt, Connecting rod
	34034	Lifter, Valve
	35375	Camshaft (MCR)
	33273A	Extension, Blower housing
	650128	•
		Screw, 10-24 x 1/2" * Cooket Cidioder cover
	35262	* Gasket, Cylinder cover
	35376	Cover, Cylinder (Incl. 75, 80, 311 & 312)
	35377	Bushing, Crankshaft
	27642	Plug, Oil drain
	35319	Seal, Oil
	31845	Shaft, Mechanical governor
81	30590A	Washer, Flat
82	35378	Gear Assy., Governor (Incl. 81)
83	30588A	Spool, Governor
84	29193	Ring, Retaining
86	650833	Screw, 1/4-20 x 1-3/16"
	650832	Screw, 1/4-20 x 1-11/16"
	32589	Key, Flywheel
	611094	Flywheel (7 amp, w/ring gear)
	650880	Washer, Belleville
	650881	Nut, Hex (5/8-18) (Add-on alternator)
	000001	
97	25425	Lockwasher, Heavy split, #10 (Buy loc ally)
	35135	Lamination Assy., Solid State
	610118	Cover, Spark plug (Use as required)
	650872	Stud, Lamination mounting
	650814	Screw, Torx T-15, 10-24 x 1"
	35187	Ground Wire
119	34041A	* Gasket, Head

120 125 125 126 126 127 127A 127A 128 129	Part Number 34030A 27878A 27880A 34035 34036 650691 26073 650570 650690 650727 650694A 6021A	Qty	Description Head, Cylinder Exhaust Valve (Std.) (Incl. 151) Exhaust Valve (1/32" OS) (Incl. 151) Intake Valve (Std.) (Incl. 151) Intake Valve (1/32" OS) (Incl. 151) Washer (Use as req., but not w/6021A screw) Washer, Flat (Use as required) Washer, Flat (Use as required) Washer, Belleville Screw, 5/16-18 x 1-3/4" (Use as required) Screw, 5/16-18 x 2" (Use as required) Screw, 5/16-18 x 1-1/2" (Use as required, but do notuse with 650691 washer)
131A 135 139 140 149A 150 151 169 170 171 172 173 174 174 178 182 184 185 186 200A 203 204 206 207 209 215 223 224	650713 792028 33636 33369 650836 27882 35862 27881 32581 27896A 28423 28424 28425 35350 650128 650597 29752 30593 30088A 33263 34707 34661 34677 31342 650549 610973 33878 650821 32410 650378 27915A 650824 650851		Screw, 5/16-18 x 5/8" (Use as require d) Screw, 5/16-18 x 7/8" (Use as require d) Resistor Spark Plug (RJ17LM) Bracket, Governor gear Screw, 10-24 x 1/2" Cap, Upper valve spring Seal Assy., Intake valve Spring, Valve Cap, Lower valve spring * Gasket, Breather cover Body, Breather Element, Breather Cover, Valve spring Tube, Breather Screw, 10-24 x 1/2" Screw, 10-24 x 1/2" Screw, 10-24 x 5/8" Nut & Lockwasher, 1/4-28 Clip, Primer line (Use as required) Screw, 1/4-28 x 1" * Gasket, Carburetor Pipe, Intake Link, Governor Control Bracket (Incl.19,19A,203,204, 206,209) Spring, Compression Screw, 5-40 x 7/16" Terminal Assy. (Use as required) Link, Governor-to-throttle Screw, 10-32 x 1/2" Knob, Control Screw, Torx T-30, 5/16-18 x 1-1/8 " * Gasket, Intake pipe Stud, 1/4-20 x 7.33 (Use as required) Stud, 1/4-20 x 8.1 (Use as required) (Used with drilled thru elbow)
250B 260 261 262 265 275	33267 33269A 33375D 650788 29747B 33272B 33280A 391026		Bracket, Air cleaner Cover, Air cleaner Blower Housing (For electric starter) Screw, 5/16-18 x 3/4" (Use as require d) Screw, 5/16-24 x 21/32" Cover, Cylinder head Muffler Muffler (Incl. 284, 284A & 416A) (This spark arresting muffler can be used on any model.)

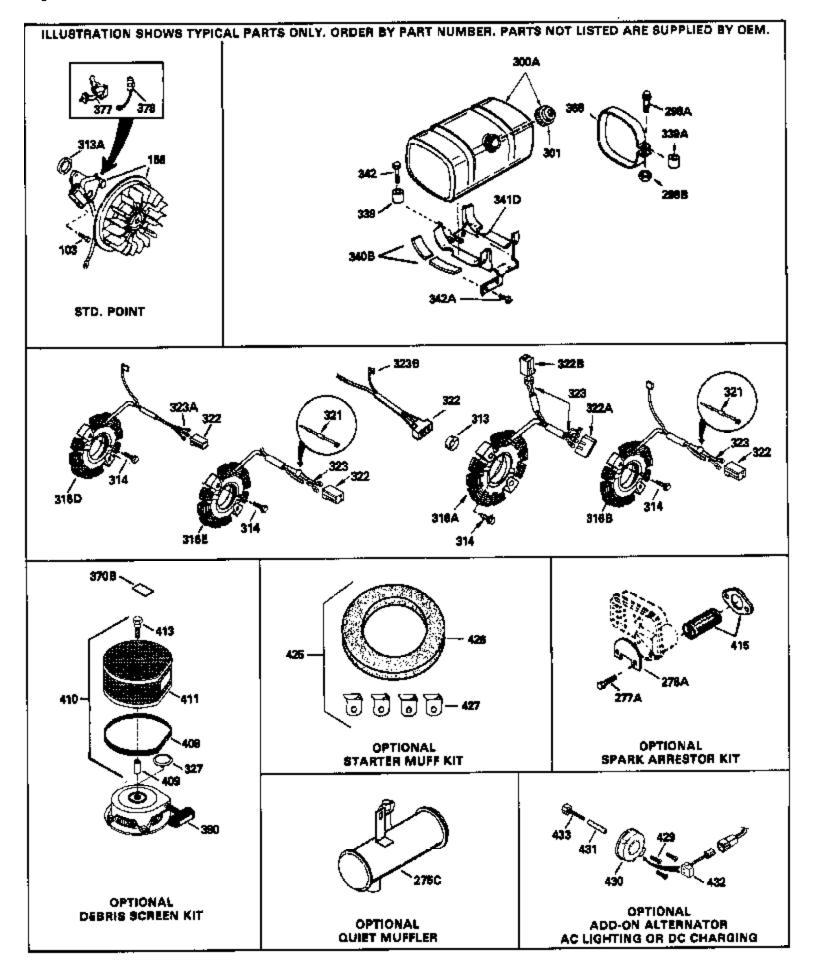
	D (N)	<u> </u>	
		Qty	Description
	31588		Plate, Muffler locking
	650729		Screw, 5/16-18 x 3-3/16"
	33013		Cover, Starter bubble
	650760		Screw, 8-32 x 3/8"
	35287		Cup, Starter
286	35446		Screen, Starter (Stationary)
287	29752		Nut & Lockwasher, 1/4-28
290	29774		Fuel Line (Braided 8-1/4")(21 cm)(As req.)
290	30705		Fuel Line (Braided 16")(41 cm)(Use as req.)
290	30962		Fuel Line (Braided 32")(81 cm)(Use as req.)
292	26460		Clamp, Fuel line (Use as required)
	650665		Screw, 1/4-15 x 7/8"
	34186A		Fuel Tank (Incl. 292 & 301) NOTE: These tanks were
000	0.1100/1		builtwith different size fuel inlet openings. Tanks with the
			1-3/16" I.D. opening use fuel cap 34210. Tanks with the
			1-1/2" I.D. opening use fuel cap 34210. Tanks with the
			1-1/2 1.D. opening use ruer cap 30000.
301	410144B		Fuel Cap (White Plastic)(Std)(1-1/2" I.D.)
	33032		Fuel Cap (Red Plastic) (Spurt Resistant, Low Profile) (1-3/16"
			I.D.)
301	34210		Fuel Cap (Red Plastic) (Spurt Resistant, High Profile)
			(1-3/16" I.D)
301	35355		Fuel Cap (Red plastic) (1-1/2" I.D.)
	35540		Clip, Fill tube
	31297		• •
			Dipstick (Incl. 306)
	611098		Regulator Assy. (7 amp DC) (External Ign.)
	33177		Terminal
	29443		Clip, Fuel line (Use as required)
	34246		Clip, Ground wire (Use as required)
	35392		Plug, Starter
	34154		Plate, Fuel tank mounting
	34155		Bracket, Fuel tank mounting
342	650561		Screw, 1/4-20 x 5/8"
370	34346		Decal, Instruction
370J	34870		Decal, Instruction Can be used on HM80 with diecast starter.
370F	35344		Decal, Instruction
	34686		Decal, Name
	34387		Decal, Instruction Can be used on HM80 with stamped steel
0.02	0.001		recoil starter.
	631021		Inlet Needle, Seat & Clip Assy.
380	632351		Carburetor (Incl. 184) (Refer to Division 5, Section A, page
			188 for breakdown or Fiche18A-1, Grid F-5)
2004	E00000		Devised Starter (Defeate Division E. Costion C. none 20 for
390A	590633		Rewind Starter (Refer to Division 5, Section C, page 30 for
			breakdown or Fiche 18A-1, Grid G-5)
395	33329D		Starter Motor Kit (110-120 Volt) This 110-120 volt starter
			motor kit may have been added to this engine. It can be
			added only if cylinder hasdrilled and tapped starter mounting
			bosses and a ring gear flywheel. Refer to service number
			stamped on end cap of motor, or on decal for identification.
			Ref
			I NGI
400	33279G		Gasket Set (Incl. items marked*)
	730225		SAE 30, 4-Cycle Engine Oil (Quart)
	730226		SAE 5W30, 4-Cycle Engine Oil (Quart)
	- -		, - , - · · · · · · · · · · · · · ·



D-1 //	Deat M. selver	<u> </u>	D
	Part Number	Qty	Description
	35385		Cylinder (Incl. 2,20,72,72A) (3-1/8" Bore)
	27652		Pin, Dowel
	34663		Spring, Speed control
	27642		Plug, Oil drain
97	0.5.4.0.7		Lockwasher, Heavy split, #10 (Buy loc ally)
	35187		Ground Wire
	26073		Washer, Flat (Use as required)
	650570		Washer, Flat (Use as required)
	27896A		* Gasket, Breather cover
	28423		Body, Breather
	28424		Element, Breather
	28425		Cover, Valve spring
	35350		Tube, Breather
	650128		Screw, 10-24 x 1/2"
	650597		Screw, 10-24 x 5/8"
	29752		Nut & Lockwasher, 1/4-28
	30593		Clip, Primer line (Use as required)
	34677		Control Bracket (Incl.19,19A,203,204, 206,209)
	33878		Link, Governor-to-throttle
227	730127		Air Cleaner Ass'y. (Incl.238,239,240,241,243,245 & 370)
			(Use as required)
227	730164		Air Cleaner Ass'y. (Incl. 238, 239, 240, 241, 243 & 245) (Use
<u> </u>			as required)
	650824		Stud, 1/4-20 x 7.33 (Use as required)
228A	650851		Stud, 1/4-20 x 8.1 (Use as required) (Used with drilled thru
			elbow)
239	27272A		* Gasket, Air cleaner
	27272A		* Gasket, Air cleaner
	33266		Bracket, Air cleaner
	33267		Bracket, Air cleaner
	28820		Screw, 10-32 x 1/2"
	33268		Element, Air cleaner
	34700		Element, Air cleaner
	33269A		Cover, Air cleaner
	650513		Nut, Wing, 1/2-20
	33280A		Muffler
	391026		Muffler (Incl. 284, 284A & 416A) (This spark arresting muffler
			can be used on any model.)
070	04500		• ,
	31588		Plate, Muffler locking
	650729		Screw, 5/16-18 x 3-3/16"
	26460		Clamp, Fuel line (Use as required)
	34870		Decal, Instruction Can be used on HM80 with diecast starter.
3/0B	34387		Decal, Instruction Can be used on HM80 with stamped steel
			recoil starter.
370F	35344		Decal, Instruction
	632351		Carburetor (Incl. 184) (Refer to Division 5, Section A, page
			188 for breakdown or Fiche18A-1, Grid F-5)
			, ,



Ref #	Part Number C	ty Description
16	33454	Governor Lever Assy.
17	29916	Clamp, Governor lever
18	650548	Screw, 8-32 x 5/16"
19	34663	Spring, Speed control
	35571A	Crankshaft
	29826	Screw, 10-32 x 3/4"
	29918	Lockwasher, #8 E.T.
	29216	Nut & Lockwasher, 10-32 "Keps"
		•
	30322	Locknut, Hex "Keps", 8-32
	29642	Ring, Retaining
	35262	* Gasket, Cylinder cover
	35376	Cover, Cylinder (Incl. 75, 80, 311 & 312)
	31855	Retainer, Bearing
	35319	Seal, Oil
86	650833	Screw, 1/4-20 x 1-3/16"
87	650832	Screw, 1/4-20 x 1-11/16"
89	32589	Key, Flywheel
97		Lockwasher, Heavy split, #10 (Buy loc ally)
127A	26073	Washer, Flat (Use as required)
	650570	Washer, Flat (Use as required)
	6021A	Screw, 5/16-18 x 1-1/2" (Use as required, but do notuse with
100/1	002 I/ C	650691 washer)
		,
131A	650713	Screw, 5/16-18 x 5/8" (Use as require d)
131A	792028	Screw, 5/16-18 x 7/8" (Use as require d)
131	650802	Screw, 1/4-20 x 5/8" (Use as required)
131	650737	Screw, 1/4-20 x 1/2" (Use as required)
131	650738	Screw, 1/4-20 x 5/8" (Use as required)
	30593	Clip, Primer line (Use as required)
	34677	Control Bracket (Incl.19,19A,203,204, 206,209)
	650824	Stud, 1/4-20 x 7.33 (Use as required)
	650851	Stud, 1/4-20 x 8.1 (Use as required) (Used with drilled thru
220/1	000001	elbow)
		GIDOVV)
242	33267	Bracket, Air cleaner
250B	33269A	Cover, Air cleaner
274	35865	Gasket, Exhaust (Use as required)
275	33280A	Muffler
	391026	Muffler (Incl. 284, 284A & 416A) (This spark arresting muffler
		can be used on any model.)
077	050700	·
	650729	Screw, 5/16-18 x 3-3/16"
	650665	Screw, 1/4-15 x 7/8"
	410144B	Fuel Cap (White Plastic)(Std)(1-1/2" I.D.)
301	33032	Fuel Cap (Red Plastic) (Spurt Resistant, Low Profile) (1-3/16"
		I.D.)
3∩1	34210	Fuel Cap (Red Plastic) (Spurt Resistant, High Profile)
001	01210	(1-3/16" I.D)
٠ - ٠	0=0==	` '
	35355	Fuel Cap (Red plastic) (1-1/2" I.D.)
	650873	Screw, 1/4-20 x 3/4"
316	611097	Alt. Coil (Incl.322A,322B,323C)(7 amp D.C.)
323	610922	Terminal
339	35038	Spacer, Tank
	34870	Decal, Instruction Can be used on HM80 with diecast starter.
	730130	Exh.Adapter Kit (Incl.274,277)(Use as req.)
110		· (· ·)—· · /(//



Ref #	Part Number	Qty Description
97 103 127A 127A 179B 200A 228A	34663 650814 26073 650570 30593 34677 650824 650851	Spring, Speed control Lockwasher, Heavy split, #10 (Buy loc ally) Screw, Torx T-15, 10-24 x 1" Washer, Flat (Use as required) Washer, Flat (Use as required) Clip, Primer line (Use as required) Control Bracket (Incl.19,19A,203,204, 206,209) Stud, 1/4-20 x 7.33 (Use as required) Stud, 1/4-20 x 8.1 (Use as required) (Used with drilled thru elbow)
250B	33267 33269A 391026	Bracket, Air cleaner Cover, Air cleaner Muffler (Incl. 284, 284A & 416A) (This spark arresting muffler can be used on any model.)
277A 301	35824 650696 410144B 33032	Muffler (Optional quiet muffler) Screw, 5/16-18x2-3/4" (Used with 276A) Fuel Cap (White Plastic)(Std)(1-1/2" I.D.) Fuel Cap (Red Plastic) (Spurt Resistant, Low Profile) (1-3/16" I.D.)
301	34210	Fuel Cap (Red Plastic) (Spurt Resistant, High Profile) (1-3/16" I.D)
314 322A 322B 323 327 339 342 370J	35355 650873 610824 610921 610922 35392 35038 650561 34870 34387	Fuel Cap (Red plastic) (1-1/2" I.D.) Screw, 1/4-20 x 3/4" Connector, Flat Connector Terminal Plug, Starter Spacer, Tank Screw, 1/4-20 x 5/8" Decal, Instruction Can be used on HM80 with diecast starter. Decal, Instruction Can be used on HM80 with stamped steel recoil starter.
408	35570	Screen Seal (Can be used on HM80 with stamped steel recoil starter)
409	35569	Spacer (Can be used on HM80 with stamped steel recoil starter)
410	730573	Debris Screen Kit (Incl. 360, 370B, 387, 411 &413) (Can be used on HM80 with stamped steel recoil starter)
411	35568	Debris Screen (Can be used on HM80 with stamped steel recoil starter)
413	650907	Screw, 5/16-18 x 1-5/8" (Can be used on HM80 with stamped steel recoil starter)
425	730130 730572	Exh.Adapter Kit (Incl.274,277)(Use as req.) Starter Muff Kit (Incl. 370J, 426 & 427) (Can be used on HM80 with die cast starter)
	650868	Screw, 8-18 x 1-1/8" (3 Required) (Use as required) (Refer to Mechanics Handbook for installation instructions).
430	611077	Alternator, Add on (Use as required) (Refer to Mechanics Handbook for installation instructions).

Ref #	Part Number	Qty	Description
431	590609		Centering tube (Use with engines equipped with die cast aluminum starter)(Use as required) (Refer to Mechanics Handbook for installation instructions)
431	590610		Centering tube (Use as required) (Refer to Mechanics Handbook for installation instructions).
432	611078		A.C. Lighting Connector (Use as required) (Refer to Mechanics Handbook for installation instructions).
432	611079		D.C. Charging Connector (Use as required) (Refer to Mechanics Handbook for installation instructions).
433	590611		Alternator Shaft (4.00") (Use with engines equipped with cast aluminum starter)(Use as required) (Refer to Mechanics Handbook for installation instructions).
433	590636		Alternator Shaft (Use with engines equipped with stamped steel starter)(Use as required) (Refer to Mechanics Handbook for installation instructions).