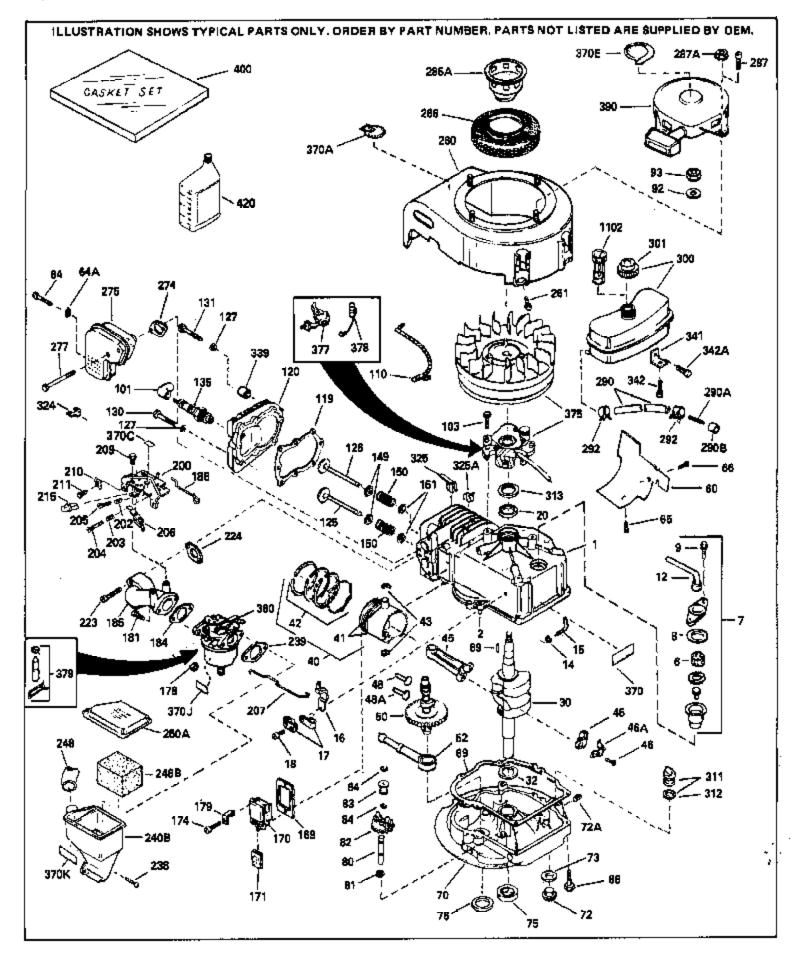
LAV40-50246A Engine Parts List #1

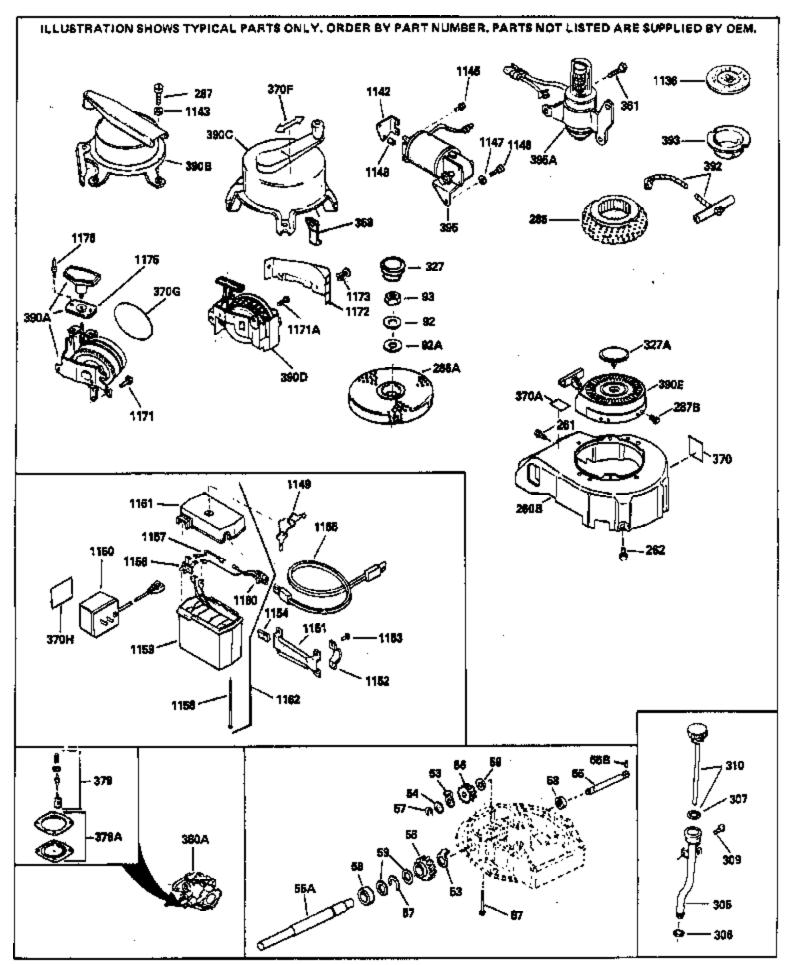




Ref #	Part Number	Qtv	Description
	32601A		Cylinder (Incl. 2, 20, 119 & 120) (2- 5/8")
	26727		Pin, Dowel
	28277		Washer, Flat
	30589		
			Rod, Governor (Incl. 14)
	32651		Lever, Governor
17	31335		Clamp, Governor lever (Clamp is positioned towardsspark
			plug end on 1977-78 and latermodels. It is positioned
			opposite spark plugend on earlier models.)
18	650548		Screw, 8-32 x 5/16"
	31386		
			Spring, Governor
	32600		Seal, Oil
	32889B		Crankshaft
	32323		Washer, Thrust
	34851		Piston, Pin & Ring Set (Std.) (2-5/8" Bore)
	34852		Piston, Pin & Ring Set (.010" OS)
	34853		Piston, Pin & Ring Set (.020" OS)
41	32603B		Piston & Pin Ass'y.(Std.)(Incl. 43)(2 -5/8")
41	32604B		Piston & Pin Ass'y. (.010" OS) (Incl. 43)
41	32605B		Piston & Pin Ass'y. (.020" OS) (Incl. 43)
42	34854		Ring Set (Std.) (2-5/8" Bore)
	34855		Ring Set (.010" OS)
	34856		Ring Set (.020" OS)
	20381		Ring, Piston pin retaining
	32875		Rod Assy., Connecting (Incl. 18)
	32609		Plate, Lock (Do not use with 32610A locking type screw)
	32610		Connecting Rod Bolt (Early Production )
	32610A		
			Bolt, Connecting rod
	27241		Lifter, Exhaust valve
	32646		Lifter, Intake valve
	32647		Camshaft (MCR)
	29914		Pump Assy., Oil
	29745		Extension, Blower housing
	30063		Screw, Torx T-30, 1/4-20 x 1/2"
	35261		* Gasket, Mounting flange
70	32612A		Flange Ass'y. (Incl. 72, 75 & 80)
	30572		Plug, Oil drain (Incl. 73)
72A	9556		Oil Drain Plug (Use as required)
73	28833		* Drain Plug Gasket (Do not use w/plast ic plug)
75	27897		Seal, Oil
	30574		Shaft, Mechanical governor
	30590A		Washer, Flat
	30591		Gear Assy., Governor (Incl. 81)
	30588A		Spool, Governor
	29193		Ring, Retaining
	650488		Screw, 1/4-20 x 1-1/4"
	610951		Key, Flywheel
	650815		Washer, Belleville
	650607		Nut, Flywheel
	650489 25240		Screw, 1/4-20 x 5/8"
	35349		Ground Wire
	32643A		* Gasket, Cylinder head
	30579A		Head, Cylinder (Incl. 131)
	32644A		Intake Valve (STD)(Incl.151) (Inverte d Ports)
	32645A		Intake Valve (1/32" OS)(Incl.151) (Inverted Ports)
	29313C		Exhaust Valve (STD)(Incl. 151) (Inverted Ports)
	29315C		Exhaust Valve (1/32" OS)(Incl. 151) (Inverted Ports)
127	26073		Washer (Not used in late production)

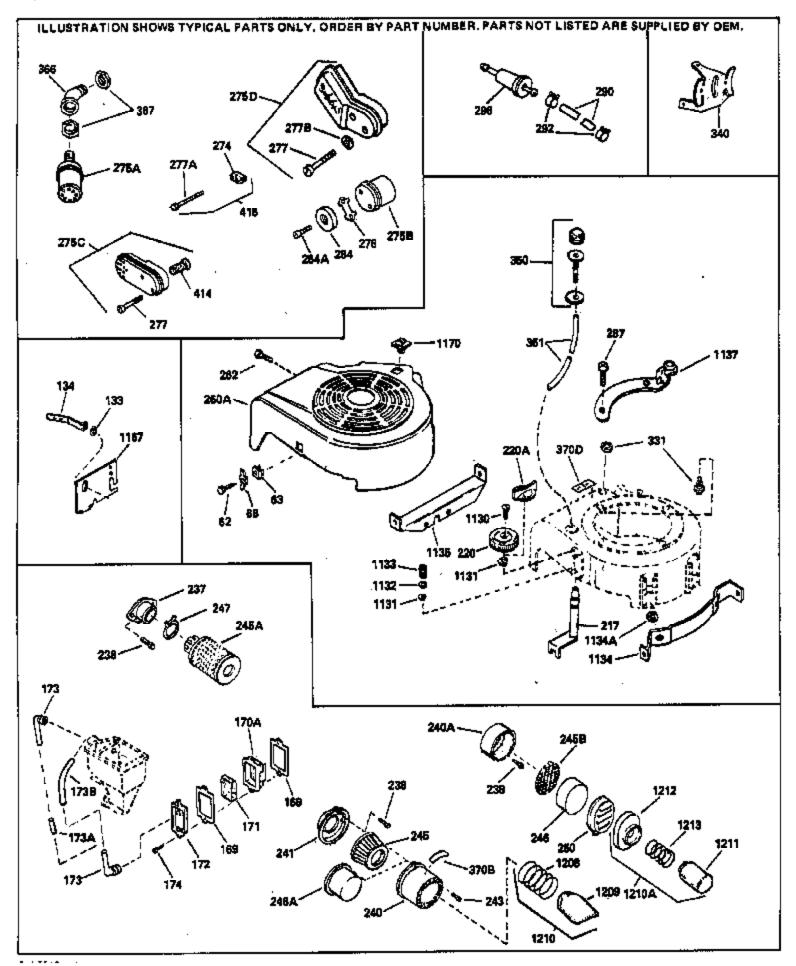
		ty Description
	650691	Washer (Used on late production)
130	6021A	Screw, 5/16-18 x 1-1/2" (Use as requi red)
	650818	Screw, 5/16-18 x 1-1/2" (Use as required)
	650694A	Screw, 5/16-18 x 2" (Use as required)
	650697A	Screw, 5/16-18 x 2-1/2" (Use as required)
135	33636	Spark Plug (J-8C)
149	31671	Valve Spring Cap) (Used in early prod uction)
150	31672	Spring, Valve
	31673	Cap, Lower valve spring
	31619A	* Gasket, Valve spring cover
170	31337A	Body Assy., Breather (Incl. 169 & 171)
171	31410	Element, Breather
174	650128	Screw, 10-24 x 1/2"
	29752	
		Nut & Lockwasher, 1/4-28
	6201	Screw, 1/4-28 x 7/8"
182	6201	Screw, 1/4-28 x 7/8"
184	31688A	* Gasket, Carburetor
	32650	Pipe, Intake
		•
	32653	Link, Governor spring
200	32181A	Control Bracket (Incl. 203, 204 & 206)
203	31342	Spring, Compression
	650549	Screw, 5-40 x 7/16"
	610973	
		Terminal Assy.
	32652	Link, Governor-to-throttle
209	30200	Screw, 10-24 x 9/16"
210	27793	Clip, Conduit
	28942	Screw, 10-32 x 3/8"
	650664	Screw, 1/4-20 x 1-19/32"
224	32649A	* Gasket, Intake
238	28820	Screw, 10-32 x 1/2"
239	27272A	* Gasket, Air cleaner
	32455B	Housing, Blower NOTE: Replacement hardware may differ
200	324330	
		when servicing starter assy. or blower housing. Refer to
		Service Bulletin 508.
004	050504	O 4/4 00 E/0"
	650561	Screw, 1/4 20 x 5/8"
274	26754A	* Gasket, Exhaust
275	35771	Muffler (Incl. 274)
	30063	Screw, Torx T-30, 1/4-20 x 1/2" (Use as req.)
	590416	Cup, Starter
	590417	Screen, Starter cup
287	30513	Screw & Lockwasher, 1/4-28 x 1/2"
287		Pop Rivet (Purchase locally) (3/16" d ia.)
	29716	Screw, 1/4-28 x 7/16" (Use as require d)
	29752	Nut & Lockwasher, 1/4-28 (Use as required)
290A	31400	Fuel Line (Metal 3-3/8")
	29774	Connector, Fuel line (Braided 8-1/4") (21cm)
		Fuel Line(Braided 8-1/4")(21 cm)(Use as req.)
7011	79774	
	29774	
290	34357	Fuel Line (Epichlorohydrin 6-3/4") (1 7 cm)
290		Fuel Line (Epichloronydrin 6-3/4) (17 cm) Fuel Line (Braided 16")(40 cm)(Use as req.)
290 290	34357 30705	Fuel Line (Braided 16")(40 cm)(Use as req.)
290 290 292	34357 30705 26460	Fuel Line (Braided 16")(40 cm)(Use as req.) Fuel Line Clamp (Use as required)
290 290 292 300	34357 30705 26460 32671	Fuel Line (Braided 16")(40 cm)(Use as req.) Fuel Line Clamp (Use as required) Fuel Tank (Incl. 292 & 301)
290 290 292 300 301	34357 30705 26460 32671 410144B	Fuel Line (Braided 16")(40 cm)(Use as req.) Fuel Line Clamp (Use as required) Fuel Tank (Incl. 292 & 301) Fuel Cap (Std.) (Use as required)
290 290 292 300 301	34357 30705 26460 32671	Fuel Line (Braided 16")(40 cm)(Use as req.) Fuel Line Clamp (Use as required) Fuel Tank (Incl. 292 & 301)
290 290 292 300 301 301	34357 30705 26460 32671 410144B 33032	Fuel Line (Braided 16")(40 cm)(Use as req.) Fuel Line Clamp (Use as required) Fuel Tank (Incl. 292 & 301) Fuel Cap (Std.) (Use as required) Fuel Cap (Use as required)
290 290 292 300 301 301 301	34357 30705 26460 32671 410144B 33032 34210	Fuel Line (Braided 16")(40 cm)(Use as req.) Fuel Line Clamp (Use as required) Fuel Tank (Incl. 292 & 301) Fuel Cap (Std.) (Use as required) Fuel Cap (Use as required) Fuel Cap (use as required)
290 290 292 300 301 301 301 301	34357 30705 26460 32671 410144B 33032 34210 27625	Fuel Line (Braided 16")(40 cm)(Use as req.) Fuel Line Clamp (Use as required) Fuel Tank (Incl. 292 & 301) Fuel Cap (Std.) (Use as required) Fuel Cap (Use as required) Fuel Cap (use as required) Plug, Oil filler (Incl. 312)
290 290 292 300 301 301 301 311 312	34357 30705 26460 32671 410144B 33032 34210	Fuel Line (Braided 16")(40 cm)(Use as req.) Fuel Line Clamp (Use as required) Fuel Tank (Incl. 292 & 301) Fuel Cap (Std.) (Use as required) Fuel Cap (Use as required) Fuel Cap (use as required)

Ref #	Part Number	Qty Description
370C	35344	Decal, Speed control
370	34346	Decal, Instruction
370A	550223	Name & Instruction Decal
375	610755	Magneto (W/Ring Gear) NOTE: This magneto is not available as an assembly. The magneto number is shown for reference purposes only. Order component parts individually, as shown in parts breakdown. Refer to Division 5, Section B, page24 or Fiche 6, Grid F-11 for breakdown)
378 379	30547A 30548B 631021 631452	Contact Assy., Breaker Condenser Inlet Needle, Seat & Clip Assy. Carburetor (Incl. 184) Refer to Division 5, SectionA, page 100 or Fiche 6, Grid D-13 for breakdown)
390	590420A	Rewind Starter NOTE: Replacement hardware may differ when servicing starter assy. or blower housing. Refer to Service Bulletin 508. (Refer to Division 5, Section C, page 25 or Fiche 6, Grid G-3 for breakdown)
400 420	33238D 730225	* Gasket Set (Incl. items marked *) SAE 30 4-Cycle Engine Oil (Quart)



## LAV40-50246A Engine Parts List #2

Ref #	Part Number C	ty Description
19	31386	Spring, Governor
32	32323	Washer, Thrust
92	650815	Washer, Belleville
93	650607	Nut, Flywheel
182	6201	Screw, 1/4-28 x 7/8"
261	650561	Screw, 1/4 20 x 5/8"
262	650561	Screw, 1/4-20 x 5/8"
287	30513	Screw & Lockwasher, 1/4-28 x 1/2"
287		Pop Rivet (Purchase locally) (3/16" d ia.)
287	29716	Screw, 1/4-28 x 7/16" (Use as require d)
306	34282	"O" Ring (This "O" ring is required with metal fill tube only
		when replacement mounting flange with .777 dia. oil fill hole
		has been used.)
370A	550223	Name & Instruction Decal
	34346	Decal, Instruction
	631021	Inlet Needle, Seat & Clip Assy.
	590441	Bracket Ass'y. (Use as required)
	650639	Open End Rivet (Use as required)



Ref #	Part Number Qty	Description
19	31386	Spring, Governor
32	32323	Washer, Thrust
169	31619A	* Gasket, Valve spring cover
171	31410	Element, Breather
174	650128	Screw, 10-24 x 1/2"
182	6201	Screw, 1/4-28 x 7/8"
238	28820	Screw, 10-32 x 1/2"
240	31715	Body, Air cleaner
241	31691	Bracket, Air cleaner
243	650152	Screw, 8-32 x 3/8"
245	30727	Air Cleaner Filter
262	650561	Screw, 1/4-20 x 5/8"
274	26754A	* Gasket, Exhaust
277	30063	Screw, Torx T-30, 1/4-20 x 1/2" (Use as req.)
277A	650774	Screw, 1/4-20 x 2-3/8"
287	30513	Screw & Lockwasher, 1/4-28 x 1/2"
287		Pop Rivet (Purchase locally) (3/16" d ia.)
287	29716	Screw, 1/4-28 x 7/16" (Use as require d)
290	29774	Fuel Line(Braided 8-1/4")(21 cm)(Use as req.)
290	34357	Fuel Line (Epichlorohydrin 6-3/4") (1 7 cm)
290	30705	Fuel Line (Braided 16")(40 cm)(Use as req.)
292	26460	Fuel Line Clamp (Use as required)
370B	31752	Decal, Air cleaner
415	730162	Muffler Adapter Kit (Incl. 274 & 277A ) (Inverted Ports)