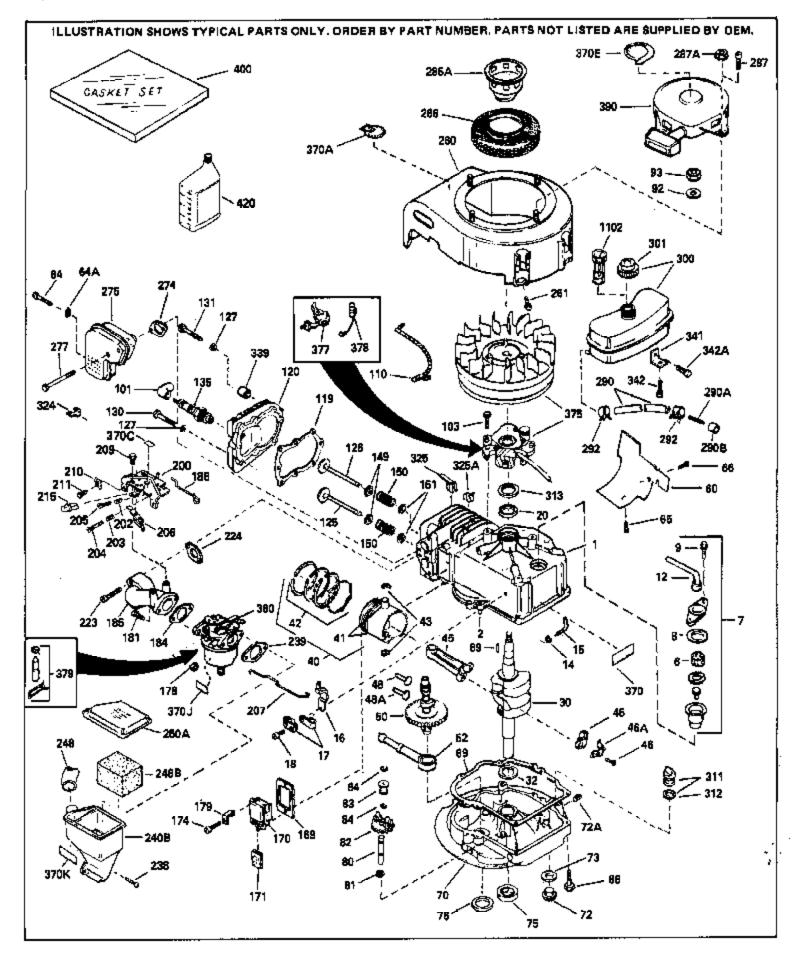
LAV40-50307C Engine Parts List #1

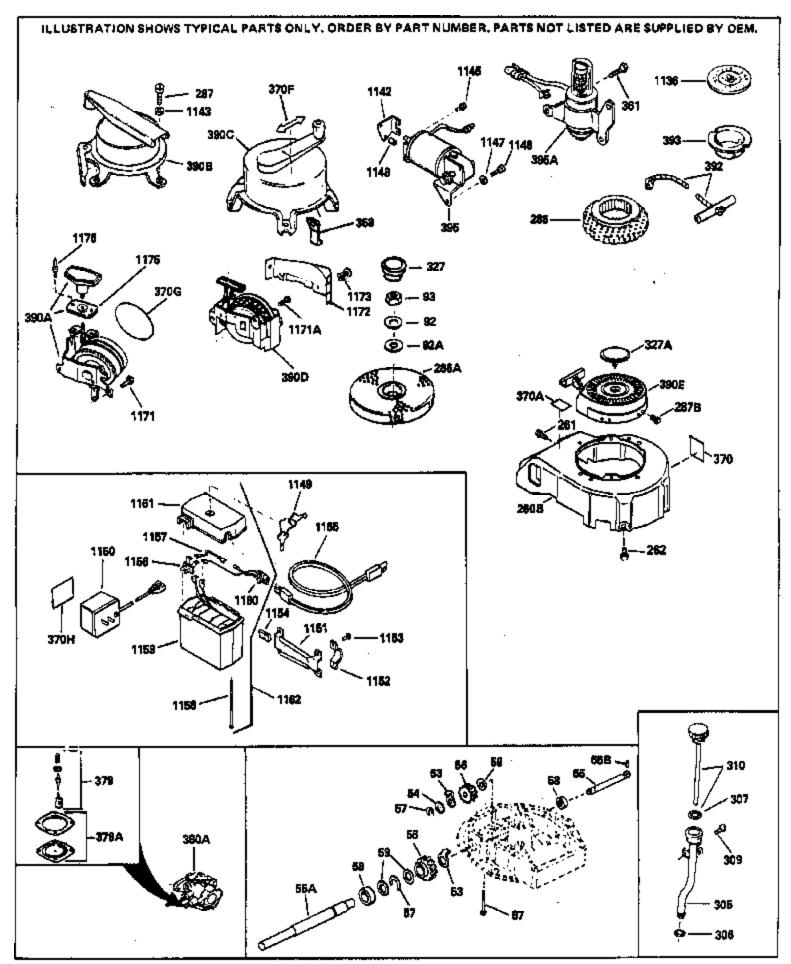




			Description
	33063A		Cylinder (Incl. 2 & 20) (CI Liner) (2 -5/8")
	26727		Pin, Dowel
	28277		Washer, Flat
	30589		Rod, Governor (Incl. 14)
	32651		Lever, Governor
17	31335	(	Clamp, Governor lever (Clamp is positioned towardsspark
			plug end on 1977-78 and latermodels. It is positioned
		(	opposite spark plugend on earlier models.)
10	CEOE 18		
	650548		Screw, 8-32 x 5/16"
	31386		Spring, Governor
	32600		Seal, Oil
	32884A		Crankshaft
	32323		Washer, Thrust
	34851		Piston, Pin & Ring Set (Std.) (2-5/8" Bore)
	34852		Piston, Pin & Ring Set (.010" OS)
	34853		Piston, Pin & Ring Set (.020" OS)
	32603B		Piston & Pin Ass'y.(Std.)(Incl. 43)(2 -5/8")
	32604B		Piston & Pin Ass'y. (.010" OS) (Incl. 43)
	32605B		Piston & Pin Ass'y. (.020" OS) (Incl. 43)
	34854		Ring Set (Std.) (2-5/8" Bore)
	34855		Ring Set (.010" OS)
42	34856		Ring Set (.020" OS)
42	29909		Re-Ringing Set, Piston
43	20381		Ring, Piston pin retaining
45	32875		Rod Assy., Connecting (Incl. 18)
46A	32609		Plate, Lock (Do not use with 32610A locking type screw)
46	32610		Connecting Rod Bolt (Early Production)
46	32610A		Bolt, Connecting rod
	27241		Lifter, Exhaust valve
	27241		Lifter, Intake valve
	33154		Camshaft
	29914		Pump Assy., Oil
	29745		Extension, Blower housing
	30063		Screw, Torx T-30, 1/4-20 x 1/2"
	35261		* Gasket, Mounting flange
	32612A		Flange Ass'y. (Incl. 72, 75 & 80)
	30572		Plug, Oil drain (Incl. 73)
	9556		Oil Drain Plug (Use as required)
	28833		* Drain Plug Gasket (Do not use w/plast ic plug)
	27897		Seal, Oil
	30574		Shaft, Mechanical governor
	30590A		Washer, Flat
	30591		Gear Assy., Governor (Incl. 81)
	30588A		Spool, Governor
	29193		Ring, Retaining
	650488		Screw, 1/4-20 x 1-1/4"
	610951		Key, Flywheel
	650815		Washer, Belleville
	650607		Nut, Flywheel
	650489		Screw, 1/4-20 x 5/8"
	35349		Ground Wire
	33015A		* Gasket, Cylinder head
	33016A		Head, Cylinder (Incl. 131)
	32644A		Intake Valve (STD)(Incl.151) (Inverte d Ports)
	32645A		Intake Valve (1/32" OS)(Incl.151) (Inverted Ports)
	29313C		Exhaust Valve (STD)(Incl. 151) (Inverted Ports)
126	29315C		Exhaust Valve (1/32" OS)(Incl. 151) (Inverted Ports)

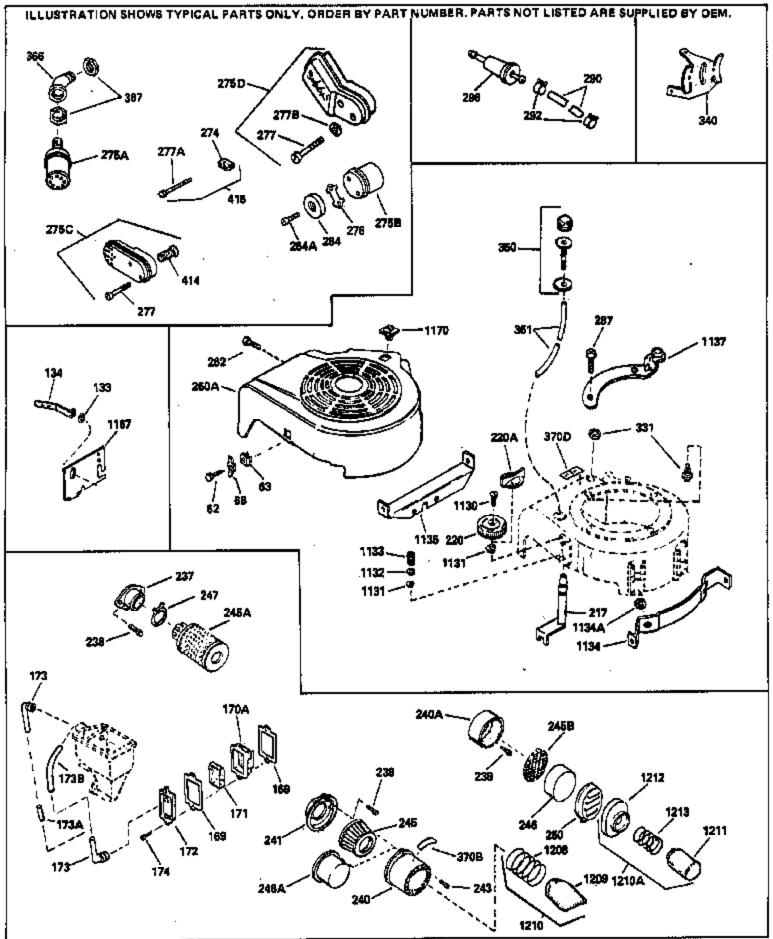
	Part Number Qty	
	26073	Washer (Not used in late production)
	650691	Washer (Used on late production)
130	6021A	Screw, 5/16-18 x 1-1/2" (Use as requi red)
130	650818	Screw, 5/16-18 x 1-1/2" (Use as requi red)
131	650694A	Screw, 5/16-18 x 2" (Use as required)
131	650697A	Screw, 5/16-18 x 2-1/2" (Use as required)
	33636	Spark Plug (J-8C)
	31671	Valve Spring Cap) (Used in early prod uction)
	31672	Spring, Valve
	31673	Cap, Lower valve spring
	32924	Spring, Speed adj. screw
	650688	
		Screw, 10-32 x 1"
	31619A	* Gasket, Valve spring cover
	31337A	Body Assy., Breather (Incl. 169 & 171)
	31410	Element, Breather
	650128	Screw, 10-24 x 1/2"
	29752	Nut & Lockwasher, 1/4-28
181	6201	Screw, 1/4-28 x 7/8"
182	6201	Screw, 1/4-28 x 7/8"
184	26756	* Gasket, Carburetor
185	32650	Pipe, Intake
	33151	Link, Governor spring
	33155A	Control Bracket (Incl. 206)
	33150	Bracket, Control
	610973	Terminal Assy.
	33133	Link, Governor-to-throttle
	30200	Screw, 10-24 x 9/16"
	27793	Clip, Conduit
	28942	Screw, 10-32 x 3/8"
	650664	Screw, 1/4-20 x 1-19/32"
	32649A	* Gasket, Intake
	650707	Screw, 10-32 x 5/8"
	33051	* Gasket, Air cleaner
240B	33005	Body, Air cleaner
246B	33006	Element, Air cleaner
248	33008	Tube, Air cleaner
250A		Cover, Air cleaner
	32455B	Housing, Blower NOTE: Replacement hardware may differ
200		when servicing starter assy. or blower housing. Refer to
		Service Bulletin 508.
261	650561	Screw, 1/4 20 x 5/8"
274	26754A	* Gasket, Exhaust
	35771	Muffler (Incl. 274)
	30063	Screw, Torx T-30, 1/4-20 x 1/2" (Use as req.)
	590416	Cup, Starter
	590417	Screen, Starter cup
	29716	Screw, 1/4-28 x 7/16" (Use as require d)
	30513	Screw & Lockwasher, 1/4-28 x 1/2"
287		
	20752	Pop Rivet (Purchase locally) (3/16" d ia.)
287A		Nut & Lockwasher, 1/4-28 (Use as required)
	29774	Fuel Line(Braided 8-1/4")(21 cm)(Use as req.)
	34357	Fuel Line (Epichlorohydrin 6-3/4") (1 7 cm)
	30705	Fuel Line (Braided 16")(40 cm)(Use as req.)
	26460	Fuel Line Clamp (Use as required)
300	32671	Fuel Tank (Incl. 292 & 301)
301	410144B	Fuel Cap (Std.) (Use as required)
	33032	Fuel Cap (Use as required)
201		(

Ref #	Part Number Qty	Description
301	34210	Fuel Cap (use as required)
311	27625	Plug, Oil filler (Incl. 312)
312	29673	* Gasket, Oil filler
325A	27275	Clip, Hi-tension wire (Use as require d)
370	34346	Decal, Instruction
370A	550223	Name & Instruction Decal
375	610755	Magneto (W/Ring Gear) NOTE: This magneto is not available as an assembly. The magneto number is shown for reference purposes only. Order component parts individually, as shown in parts breakdown. Refer to Division 5, Section B, page24 or Fiche 6, Grid F-11 for breakdown)
377	30547A	Contact Assy., Breaker
378	30548B	Condenser
379	631021	Inlet Needle, Seat & Clip Assy.
380	631597	Carburetor (Incl. 184) Refer to Division 5, SectionA, page 104 or Fiche 6, Grid E-1 for breakdown)
390	590420A	Rewind Starter NOTE: Replacement hardware may differ when servicing starter assy. or blower housing. Refer to Service Bulletin 508. (Refer to Division 5, Section C, page 25 or Fiche 6, Grid G-3 for breakdown)
400	33238D	* Gasket Set (Incl. items marked *)
	730225	SAE 30 4-Cycle Engine Oil (Quart)



## LAV40-50307C Engine Parts List #2

Ref #	Part Number Qty	Description
19	31386	Spring, Governor
32	32323	Washer, Thrust
92	650815	Washer, Belleville
93	650607	Nut, Flywheel
167	32924	Spring, Speed adj. screw
168	650688	Screw, 10-32 x 1"
182	6201	Screw, 1/4-28 x 7/8"
201	33150	Bracket, Control
261	650561	Screw, 1/4 20 x 5/8"
262	650561	Screw, 1/4-20 x 5/8"
287	29716	Screw, 1/4-28 x 7/16" (Use as require d)
287	30513	Screw & Lockwasher, 1/4-28 x 1/2"
287		Pop Rivet (Purchase locally) (3/16" d ia.)
306	34282	"O" Ring (This "O" ring is required with metal fill tube only
		when replacement mounting flange with .777 dia. oil fill hole
		has been used.)
370A	550223	Name & Instruction Decal
	34346	Decal, Instruction
	631021	Inlet Needle, Seat & Clip Assy.
	590441	Bracket Ass'y. (Use as required)
	650639	Open End Rivet (Use as required)



Ref #	Part Number Qty	Description
19	31386	Spring, Governor
32	32323	Washer, Thrust
167	32924	Spring, Speed adj. screw
168	650688	Screw, 10-32 x 1"
169	31619A	* Gasket, Valve spring cover
171	31410	Element, Breather
174	650128	Screw, 10-24 x 1/2"
182	6201	Screw, 1/4-28 x 7/8"
201	33150	Bracket, Control
238	650707	Screw, 10-32 x 5/8"
262	650561	Screw, 1/4-20 x 5/8"
274	26754A	* Gasket, Exhaust
277A	650774	Screw, 1/4-20 x 2-3/8"
277	30063	Screw, Torx T-30, 1/4-20 x 1/2" (Use as req.)
287	29716	Screw, 1/4-28 x 7/16" (Use as require d)
287	30513	Screw & Lockwasher, 1/4-28 x 1/2"
287		Pop Rivet (Purchase locally) (3/16" d ia.)
290	29774	Fuel Line(Braided 8-1/4")(21 cm)(Use as req.)
290	34357	Fuel Line (Epichlorohydrin 6-3/4") (1 7 cm)
290	30705	Fuel Line (Braided 16")(40 cm)(Use as req.)
292	26460	Fuel Line Clamp (Use as required)
415	730162	Muffler Adapter Kit (Incl. 274 & 277A) (Inverted Ports)