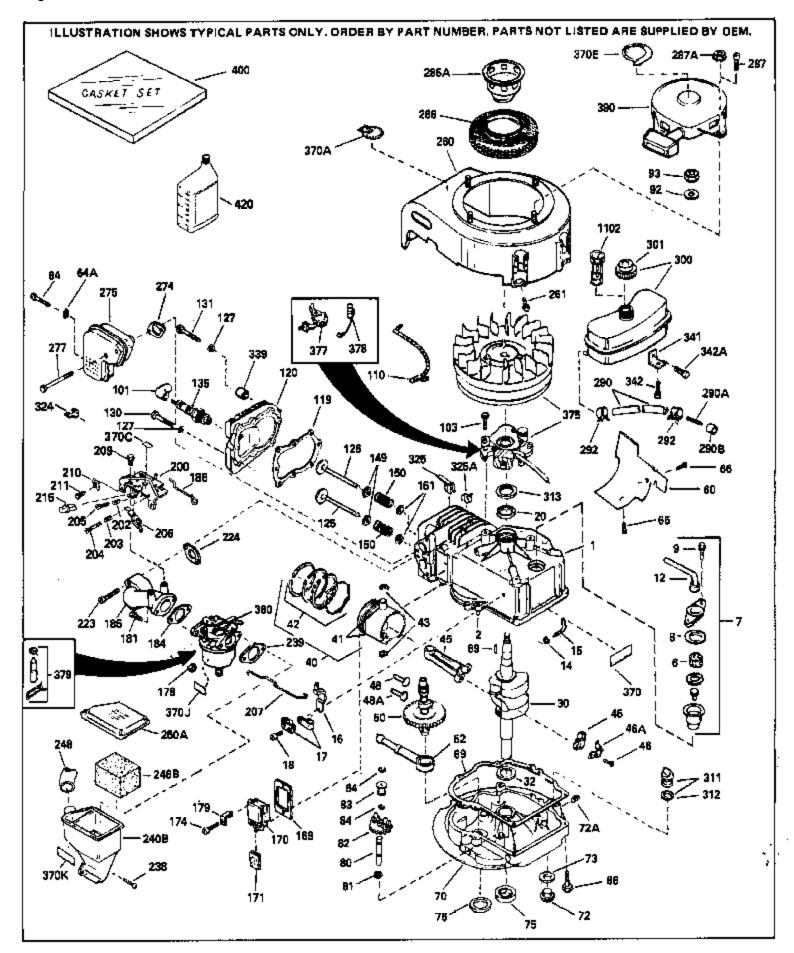
LAV40-50366D Engine Parts List #1

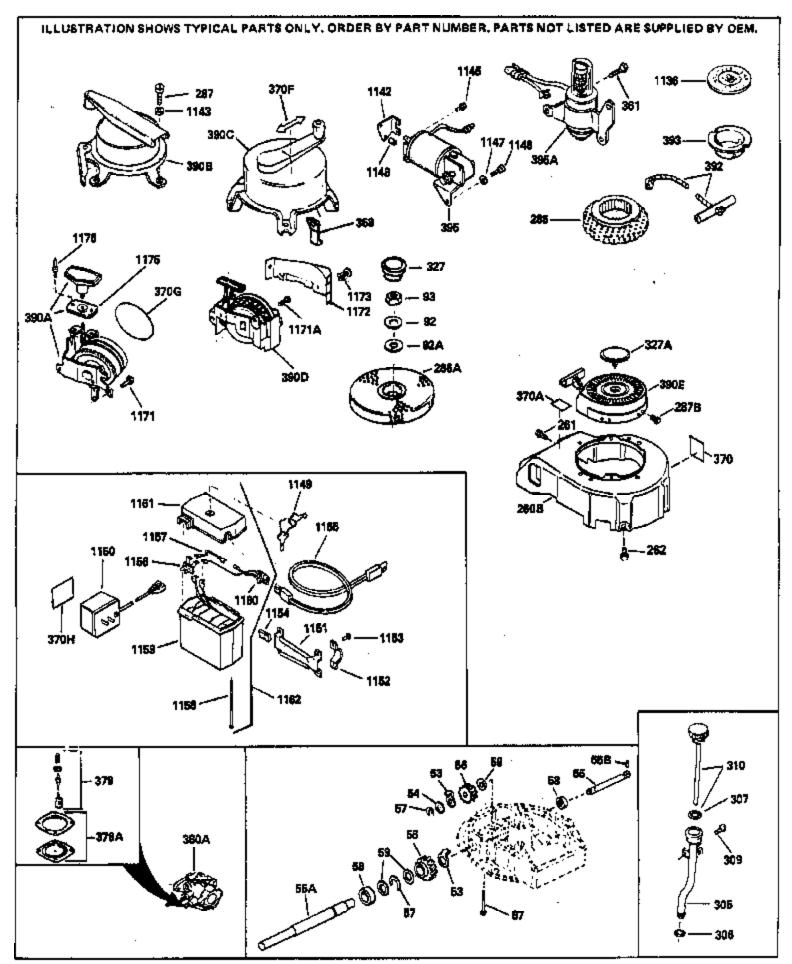




| Ref # | Part Number Qty | Description |
|-------|-----------------|---|
| 1 | 33027B | Cylinder (Incl. 2, 8, 9 & 20) (2-5/8" Bore) |
| | 26727 | Pin, Dowel |
| | 28277 | • |
| | | Washer, Flat |
| | 30589 | Rod, Governor (Incl. 14) |
| | 32651 | Lever, Governor |
| 17 | 31335 | Clamp, Governor lever (Clamp is positioned towardsspark |
| | | plug end on 1977-78 and latermodels. It is positioned |
| | | opposite spark plugend on earlier models.) |
| | | opposito oparit plagona on barrior modelor) |
| 18 | 650548 | Screw, 8-32 x 5/16" |
| 19 | 31386 | Spring, Governor |
| 20 | 32600 | Seal, Oil |
| | 32882A | Crankshaft |
| | 32323 | Washer, Thrust |
| | 34851 | |
| | | Piston, Pin & Ring Set (Std.) (2-5/8" Bore) |
| | 34852 | Piston, Pin & Ring Set (.010" OS) |
| | 34853 | Piston, Pin & Ring Set (.020" OS) |
| | 32603B | Piston & Pin Ass'y.(Std.)(Incl. 43)(2 -5/8") |
| 41 | 32604B | Piston & Pin Ass'y. (.010" OS) (Incl. 43) |
| 41 | 32605B | Piston & Pin Ass'y. (.020" OS) (Incl. 43) |
| 42 | 34854 | Ring Set (Std.) (2-5/8" Bore) |
| | 34855 | Ring Set (.010" OS) |
| | 34856 | Ring Set (.020" OS) |
| | 20381 | Ring, Piston pin retaining |
| | | |
| | 32875 | Rod Assy., Connecting (Incl. 18) |
| | 32609 | Plate, Lock (Do not use with 32610A locking type screw) |
| | 32610 | Connecting Rod Bolt (Early Production) |
| 46 | 32610A | Bolt, Connecting rod |
| 48A | 27241 | Lifter, Intake valve |
| 48 | 27241 | Lifter, Exhaust valve |
| 50 | 33154 | Camshaft |
| | 29914 | Pump Assy., Oil |
| | 29745 | Extension, Blower housing |
| | 30063 | Screw, Torx T-30, 1/4-20 x 1/2" |
| | 35261 | |
| | | * Gasket, Mounting flange |
| | 32612A | Flange Ass'y. (Incl. 72, 75 & 80) |
| | 9556 | Oil Drain Plug (Use as required) |
| 72 | 30572 | Plug, Oil drain (Incl. 73) |
| 73 | 28833 | * Drain Plug Gasket (Do not use w/plast ic plug) |
| 75 | 27897 | Seal, Oil |
| | 30574 | Shaft, Mechanical governor |
| | 30590A | Washer, Flat |
| | 30591 | Gear Assy., Governor (Incl. 81) |
| | 30588A | Spool, Governor |
| | 29193 | |
| | | Ring, Retaining |
| | 650488 | Screw, 1/4-20 x 1-1/4" |
| | 610951 | Key, Flywheel |
| | 650815 | Washer, Belleville |
| 93 | 650607 | Nut, Flywheel |
| 103 | 650489 | Screw, 1/4-20 x 5/8" |
| | 35349 | Ground Wire |
| | 33015A | * Gasket, Cylinder head |
| | 33016A | Head, Cylinder (Incl. 131) |
| | | |
| | 32644A | Intake Valve (STD)(Incl.151) (Inverte d Ports) |
| | 32645A | Intake Valve (1/32" OS)(Incl.151) (Inverted Ports) |
| | 29313C | Exhaust Valve (STD)(Incl. 151) (Inverted Ports) |
| | 29315C | Exhaust Valve (1/32" OS)(Incl. 151) (Inverted Ports) |
| 127 | 26073 | Washer (Not used in late production) |
| | | |

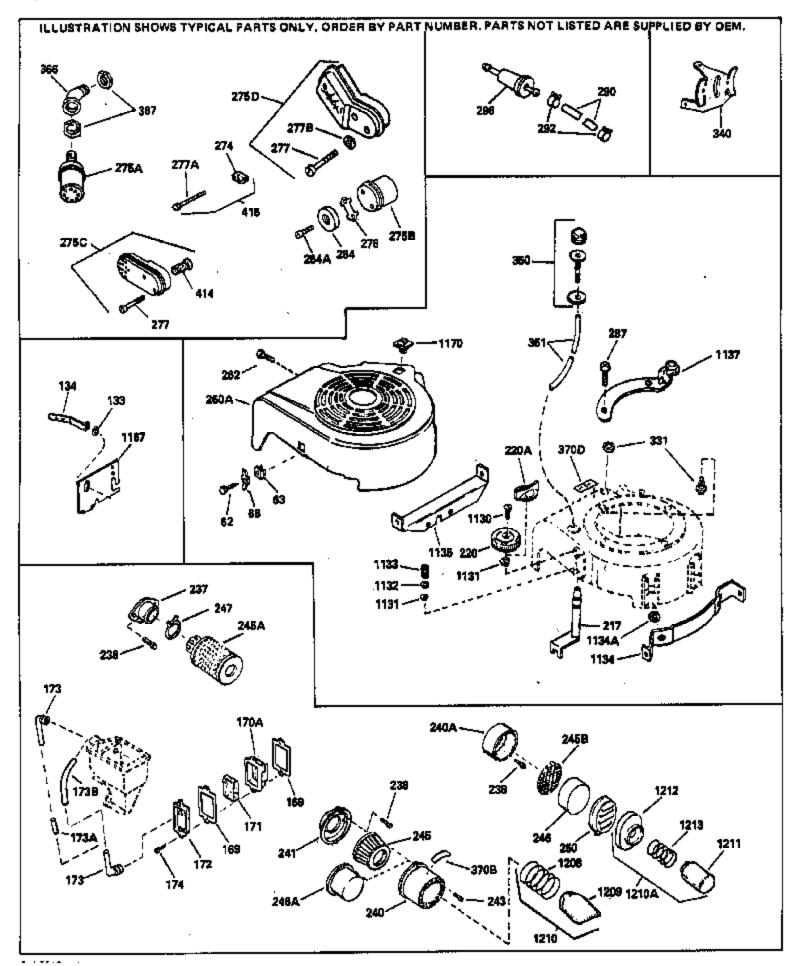
| | Part Number Qty | |
|------------|-------------------------|--|
| 127 | 650691 | Washer (Used on late production) |
| 130 | 6021A | Screw, 5/16-18 x 1-1/2" (Use as requi red) |
| 130 | 650818 | Screw, 5/16-18 x 1-1/2" (Use as required) |
| | 650694A | Screw, 5/16-18 x 2" (Use as required) |
| | 650697A | Screw, $5/16-18 \times 2-1/2$ " (Use as required) |
| | 33636 | Spark Plug (J-8C) |
| | | |
| | 31671 | Valve Spring Cap) (Used in early prod uction) |
| | 31672 | Spring, Valve |
| 151 | 31673 | Cap, Lower valve spring |
| 169 | 31619A | * Gasket, Valve spring cover |
| 170 | 31337A | Body Assy., Breather (Incl. 169 & 171) |
| 171 | 31410 | Element, Breather |
| | 650128 | Screw, 10-24 x 1/2" |
| | 29752 | Nut & Lockwasher, 1/4-28 |
| | | |
| | 6201 | Screw, 1/4-28 x 7/8" |
| | 6201 | Screw, 1/4-28 x 7/8" |
| 184 | 26756 | * Gasket, Carburetor |
| 185 | 32650 | Pipe, Intake |
| 186 | 32653 | Link, Governor spring |
| | 32264A | Control Bracket (Incl. 203, 204 & 206) |
| | 31342 | Spring, Compression |
| | 650549 | |
| | | Screw, 5-40 x 7/16" |
| | 610973 | Terminal Assy. |
| | 33133 | Link, Governor-to-throttle |
| 209 | 30200 | Screw, 10-24 x 9/16" |
| 215 | 32410 | Knob, Speed control |
| 223 | 650664 | Screw, 1/4-20 x 1-19/32" |
| | 32649A | * Gasket, Intake |
| | 650707 | Screw, 10-32 x 5/8" |
| | | |
| | 33051 | * Gasket, Air cleaner |
| | 33005 | Body, Air cleaner |
| 246B | 33006 | Element, Air cleaner |
| 248 | 33008 | Tube, Air cleaner |
| 250A | 33007 | Cover, Air cleaner |
| | 33738D | Blower Housing NOTE: Replacement hardware may differ |
| | | when servicing starter assy. or blower housing. Refer to |
| | | Service Bulletin 508. |
| | | |
| 261 | 650561 | Screw, 1/4 20 x 5/8" |
| | 26754A | * Gasket, Exhaust |
| | 35771 | Muffler (Incl. 274) |
| | | |
| | 30063 | Screw, Torx T-30, 1/4-20 x 1/2" (Use as req.) |
| | 33667 | Cup, Starter |
| 286 | 33668 | Screen, Starter cup |
| 287A | 29752 | Nut & Lockwasher, 1/4-28 (Use as requ ired) |
| 287 | | Pop Rivet (Purchase locally) (3/16" d ia.) |
| | 29716 | Screw, 1/4-28 x 7/16" (Use as require d) |
| | 30513 | Screw & Lockwasher, 1/4-28 x 1/2" |
| | 29774 | |
| | | Fuel Line(Braided 8-1/4")(21 cm)(Use as req.) |
| | 34357 | Fuel Line (Epichlorohydrin 6-3/4") (1 7 cm) |
| | 30705 | Fuel Line (Braided 16")(40 cm)(Use as req.) |
| 292 | 26460 | Fuel Line Clamp (Use as required) |
| 300 | 32671 | Fuel Tank (Incl. 292 & 301) |
| | 410144B | Fuel Cap (Std.) (Use as required) |
| 001 | 33032 | Fuel Cap (Use as required) |
| 2∩1 | | |
| | 2/210 | Fuel Cap (use as required) |
| 301 | 34210 | Fuel Cap (use as required) |
| 301 311 | 34210 27625 29673 | Fuel Cap (use as required) Plug, Oil filler (Incl. 312) * Gasket, Oil filler |

| Ref # | Part Number | Qty D | Description |
|------------|--------------------------------------|----------------|--|
| 325A | 27275 | | Clip, Hi-tension wire (Use as require d) |
| 370C | 35344 | D | Decal, Speed control |
| 370 | 34346 | D | Decal, Instruction |
| 375 | 610862 | a: pi sł | Agneto NOTE: This magneto is not available as an ssembly. The magneto number is shown for reference urposes only. Order component parts individually, as hown in parts breakdown. Refer to Division 5, Section B, age30 or Fiche 6, Grid F-12 for breakdown) |
| 378 379 | 30547A 30548B 631021 631597 | C In C | Contact Assy., Breaker Condenser hlet Needle, Seat & Clip Assy. Carburetor (Incl. 184) Refer to Division 5, SectionA, page 104 r Fiche 6, Grid E-1 for breakdown) |
| 390 | 590420A | w S | Rewind Starter NOTE: Replacement hardware may differ when servicing starter assy. or blower housing. Refer to Service Bulletin 508. (Refer to Division 5, Section C, page 25 r Fiche 6, Grid G-3 for breakdown) |
| 400 420 | 33238D 730225 | | Gasket Set (Incl. items marked *) AE 30 4-Cycle Engine Oil (Quart) |



LAV40-50366D Engine Parts List #2

| Ref # | Part Number Qty | Description |
|-------|-----------------|---|
| 19 | 31386 | Spring, Governor |
| 32 | 32323 | Washer, Thrust |
| 92 | 650815 | Washer, Belleville |
| 93 | 650607 | Nut, Flywheel |
| 182 | 6201 | Screw, 1/4-28 x 7/8" |
| 261 | 650561 | Screw, 1/4 20 x 5/8" |
| 262 | 650561 | Screw, 1/4-20 x 5/8" |
| 287 | | Pop Rivet (Purchase locally) (3/16" d ia.) |
| 287 | 29716 | Screw, 1/4-28 x 7/16" (Use as require d) |
| 287 | 30513 | Screw & Lockwasher, 1/4-28 x 1/2" |
| 306 | 34282 | "O" Ring (This "O" ring is required with metal fill tube only when replacement mounting flange with .777 dia. oil fill hole |
| | | has been used.) |
| 370 | 34346 | Decal, Instruction |
| 379 | 631021 | Inlet Needle, Seat & Clip Assy. |
| 1175 | 590441 | Bracket Ass'y. (Use as required) |
| 1176 | 650639 | Open End Rivet (Use as required) |



| Ref # | Part Number Qty | Description |
|-------|-----------------|---|
| 19 | 31386 | Spring, Governor |
| 32 | 32323 | Washer, Thrust |
| 169 | 31619A | * Gasket, Valve spring cover |
| 171 | 31410 | Element, Breather |
| 174 | 650128 | Screw, 10-24 x 1/2" |
| 182 | 6201 | Screw, 1/4-28 x 7/8" |
| 238 | 650707 | Screw, 10-32 x 5/8" |
| 262 | 650561 | Screw, 1/4-20 x 5/8" |
| 274 | 26754A | * Gasket, Exhaust |
| 277A | 650774 | Screw, 1/4-20 x 2-3/8" |
| 277 | 30063 | Screw, Torx T-30, 1/4-20 x 1/2" (Use as req.) |
| 287 | | Pop Rivet (Purchase locally) (3/16" d ia.) |
| 287 | 29716 | Screw, 1/4-28 x 7/16" (Use as require d) |
| 287 | 30513 | Screw & Lockwasher, 1/4-28 x 1/2" |
| 290 | 29774 | Fuel Line(Braided 8-1/4")(21 cm)(Use as req.) |
| 290 | 34357 | Fuel Line (Epichlorohydrin 6-3/4") (1 7 cm) |
| 290 | 30705 | Fuel Line (Braided 16")(40 cm)(Úse as req.) |
| 292 | 26460 | Fuel Line Clamp (Use as required) |
| 415 | 730162 | Muffler Adapter Kit (Incl. 274 & 277A) (Inverted Ports) |