

Ref #	Part Number	Qtv	Description
2 2 2 2 2 2 4	34599 31927 28483 9556 28534 27652 34445A		Cylinder (Incl. 2, 4 & 33) (3-1/8" Bo re) Pipe Plug, 3/8-18 sq. head (Use as re quired) Pipe Plug (3/8-18 hex countersunk) (A s req.) Pipe Plug (3/4-14 sq.hd.)(As req.)(Bu y local) Pipe Plug (1/8-27 sq. hd.) (Use as re quired) Pipe Plug(1/8-27 hex c/sunk headless) (As req) Pin, Dowel Crankshaft (Incl. 6 thru 9) NOTE: When using this crankshaft to repair older units equippedwith straight cut cam and governor gears,it will be necessary to order 34751 helical governor gear assembly and 34752 helical camshaft in order to the complete the repair.
7 8 9 11 11 11A 11A 11A 11A 12 13 13 13 14 14 14 15 16 17 18 19 20 21 21 22 22 23 24 25 25 27 28 29 30	29783 31931 31932 31928 34546 34547 34548 34292B 34293B 34294B 31919 34297 34298 34299 33093A 34383 34384 32077 26073 28264 33470 33472 33471 33505 33645 33506 33646 33507 33508 33509 34410 33510 33473 650745 35479 30590A 31948 31956B		to the complete the repair. Pin, Crankshaft gear Gear, Crankshaft (Straight) Bearing, Tapered roller Cup, Bearing Piston, Pin & Ring Set (Std.) (3-1/8" Bore) Piston, Pin & Ring Set (.010" OS) Piston, Pin & Ring Set (.020" OS) Piston & Pin Ass'y. (Std.)(3-1/8")(In cl.12) Piston & Pin Ass'y. (.010" OS) (Incl. 12) Piston & Pin Ass'y. (.020" OS) (Incl. 12) Piston & Pin Ass'y. (.020" OS) (Incl. 12) Ring, Piston pin retaining Ring Set (Std.) (3-1/8" Bore) Ring Set (.010" OS) Ring Set (.010" OS) Ring Set (.010" OS) Connecting Rod Assy.(Std.)(Incl.15, 1 6 & 17) Connecting Rod Assy.(.010" US)(Incl.1 5,16,17) Connecting Rod Assy.(.020" US)(Incl.1 5,16.17) Bolt, Connecting rod Washer, Connecting rod Nut Assy. Camshaft (MCR) (Straight) Lifter, Valve Rod, Push Intake Valve (Std.) Intake Valve (Std.) Exhaust Valve (Std.) Exhaust Valve (Std.) Exhaust Valve (Std.) * "O" Ring (Intake only) (Also Incl. in 251) * "O" Ring (Exhaust only) (Also Incl. in 251) Cap, Valve Governor Gear & Shaft Ass'y. (Straigh t) Washer, Flat Washer, Flat Washer, Flat (Use with 35322 spool) Washer, Flat Spool, Governor * Gasket, Cylinder cover
33 34 35 36 37	32580A 31950 650451 650588 32425 32426 29193		Cylinder Cover Assy.(Incl.2,33,36,37 & 38) * Seal, Oil Screw, 1/4-20 x 1" Screw, 1/4-20 x 2" Rod Assy., Governor Spacer, Governor rod Ring, Retaining

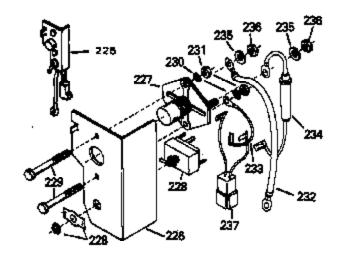
	Part Number Qty	
	650128	Screw, 10-24 x 1/2"
	34302A	* Gasket, Cylinder head
	34303	Head, Cylinder
45	35552	Spark Plug (RL-82C)
46	650690	Washer, Belleville
46A	650691	Washer, Flat
47	650692	Screw, 5/16-18 x 1-3/4"
47A	650746	Screw, 5/16-18 x 1-3/8"
48	730218	Valve Guide Kit (Incl. 49)
49	792035	Ring, Retaining `
	33515A	* Gasket, Intake pipe
	33475	Pipe, Intake
	650378	Screw, Torx T-30, 5/16-18 x 1-1/8"
	792028	Screw, 5/16-18 x 7/8"
	33476A	* Gasket, Carburetor
	34285	Baffle, Air extension
	792075	Nut, Lock 5/16-24 (Used in early prod uction)
	33478	Link, Governor lever-to-throttle leve r
	31963	Lever, Governor
	31964	Clamp, Governor lever
	650518	Lockwasher, No. 10 E.T.
	30312	Screw, 10-32 x 1/2"
	650544	Screw, Torx T-25, 10-24 x 7/8"
	7975	Nut, 10-24
	31965	Plate, Governor spring
	31984A	• •
		Lever Assy., Control
	28558	Washer, Wave
	31966	Bushing, Governor lever
	650597	Screw, 10-24 x 5/8"
	31967	Spring, Governor
	650591	Screw, 10-24 x 2"
	33099	Spring
	32599	"O" Ring (Incl. in 251)
	650615	Washer, Flat
	32579	Baffle, Blower housing
	650561	Screw, 1/4-20 x 5/8"
	650592	Key, Flywheel
	610909	Flywheel
	730201	Trigger Pin Kit (Use as required)
	650616	Nut, Flywheel
	610906	Solid State Magneto (Incl. 158 thru 1 61)
	650661	Screw, 1/4-20 x 3/4"
	30063	Screw, 1/4-20 x 1/2"
	650751	Screw, 1/4-20 x 7/16"
	34195B	Blower Hsg.(Incl.218,219)(For elec.st arter)
	8274	Washer, Lock
85A	8274	Washer, Lock
86A	650595	Screw, 5/16-24 x 3/8"
86	650595	Screw, 5/16-24 x 3/8"
87	650752	Screw, 1/4-20 x 7/16"
	35475	Tube, Push rod
89	33481	* "O" Ring (Also Incl. in 251)
	34754	Housing, Rocker arm
	33484	* "O" Ring (Also Incl. in 251)
	650168	Washer, Flat
	32610A	Screw, 1/4-20 x 29/32"
	33485	Arm, Rocker
	33486	Ring, Retaining
55		

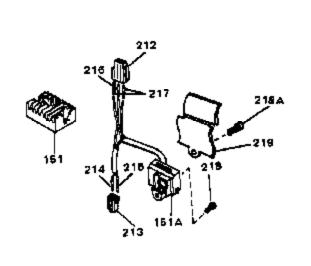
-			
	Part Number	Qty	Description
	650755		Screw, 1/4-20 x 3/4"
	650864		Nut, Hex, 1/4-20
	650756		Stud, Rocker arm
	33487		* "O" Ring (Also Incl. in 251)
	33488		Cover, Rocker arm
	31958A		* Gasket, Breather (Also Incl. in 251)
	33489		Body Assy., Breather
	33490		Tube, Breather
	30102		* Screw, 10-32 x 5/8" (Also Incl. in 25 1)
108	650738		Screw, 1/4-20 x 5/8"
111	35471		* Gasket, Air cleaner
114	650399		Screw, 10-32 x 5/8"
115	32008		Element, Air cleaner
117	650513		Nut, Wing
	32426		Spacer, Screen
120	32953		Screen
122	650670		Screw, 1/4-20 x 3/4"
	27070		Washer, Lock
123	650675		Washer, Flat
146	32577		Cover, Cylinder NOTE: Determine the gap between the cover
			and the machined surface on the cylinder, which can be
			from .001" up to .007", in which case no shim gaskets will be
			required. Use of gaskets must be limited to a combined total
			of .010" thick. Steel spacersmust be used as required to eli
1/17	792028		Screw, 5/16-18 x 7/8"
	31971		* Gasket, Shim (.004/.005 thick) NOTE: Determine the gap
155	31971		between the cover and the machined surface on the
			cylinder, which can be from .001" up to .007", in which case
			no shim gaskets will be required. Use of gaskets must be limited to a combined total of .010" thick. Steel
			spacersmust be used a
156	31972		* Gasket, Shim (.005/.007 thick) NOTE: Determine the gap
			between the cover and the machined surface on the
			cylinder, which can be from .001" up to .007", in which case
			no shim gaskets will be required. Use of gaskets must be
			limited to a combined total of .010" thick. Steel
			spacersmust be used a
157	32031		* Spacer, Steel (.010 thick) NOTE: Determine the gap
107	02001		between the cover and the machined surface on the
			cylinder, which can be from .001" up to .007", in which case
			no shim gaskets will be required. Use of gaskets must be
			limited to a combined total of .010" thick. Steel
			spacersmust be used as re
			spacersmust be used as re
	610118		Cover, Spark plug
	610750		Grommet, Lead wire
160	610408		Nut, 8-32
	610908		Terminal, Female
	32252		Shaft, Flywheel extension
	27513		Lockwasher, Split
	792051		Screw, 1/4-20 x 1-3/4"
	33068		Dipstick (Incl. 190)
190	29985		"O" Ring
191	32352		Tube, Oil filler
192	29673		* Gasket, Oil filler tube
244	34346		Decal, Instruction
	550223		Decal, Name

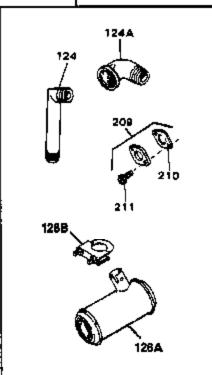
Ref #	Part Number	Qty	Description
246	631687		Valve, Seat & Spring Assy.
247	632020		Carburetor (Incl. 54 & 246) (Refer to Division 5, Section A, page 124 for breakdown)
	33516G 35075		* Gasket Set (Incl. items marked *) "O" Ring Kit (Incl. Nos. items marked +)

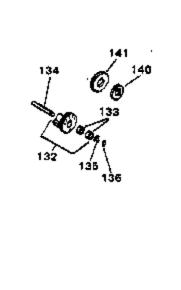
ILLUSTRATION SHOWS TYPICAL PARTS ONLY. ORDER BY PART NUMBER. PARTS NOT LISTED ARE SUPPLIED BY CEM.

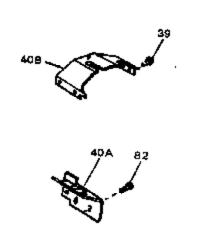
VIEW 2 of 3

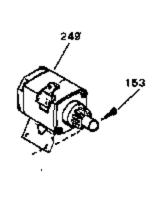


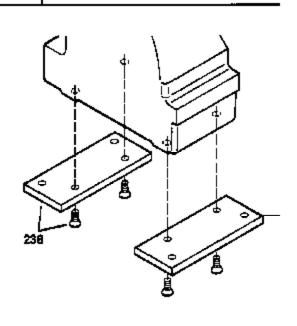






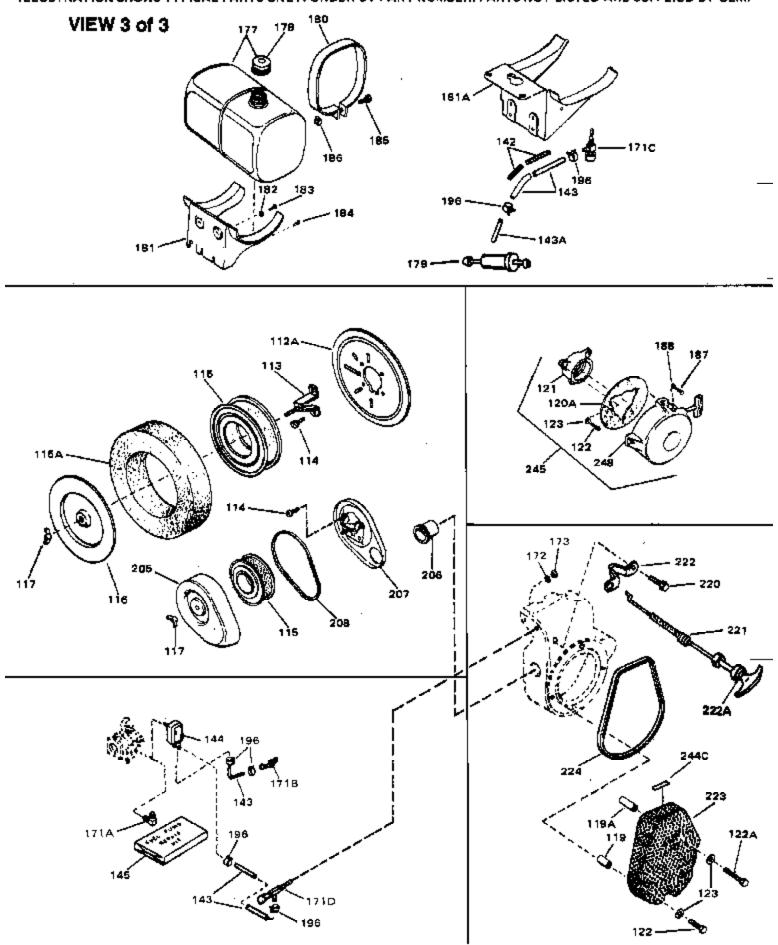






Ref #	Part Number	Qty	Description
39	650128	·	Screw, 10-24 x 1/2"
40B	34284		Cover, Cylinder head
40A	34283		Cover, Cylinder head
82	30063		Screw, 1/4-20 x 1/2"
126A	35731		Muffler (Incl. 126B)
141			Gear, Counterbalance weight (Straight teeth) (For
			replacement see Ref. 132. Order correct kit for your
			enginemodel number.)
148	610902		Alt.Coil Ass'y. (Incl.162,163,163A) (20 amp)
149	650521		Screw, 10-32 x 1-1/8"
151A	610996		Regulator (20 Amp) (Incl. 212 thru 21 8)
153	792028		Screw, 5/16-18 x 7/8"(Use w/32817 str .motor)
153	650781		Screw,5/16-18 x 11/16"(Use w/33835 st r.motor)
	610903		Connector, Flat
	610905		Terminal
	610904		Terminal
	730178		Ech.Adapter Kit (Incl.210 & 211)(As r equired)
	34102B		Gasket, Exhaust (Use as required)
	30196		Screw, 5/16-18 x 3/4" (Use as require d)
	610990		Connector, Male
	610921		Connector
	610922		Terminal
	610989		Terminal
	610992		Terminal, Female
	610991		Terminal, Female
	30063		Screw, 1/4-20 x 1/2"
238	730212		Adapter Plate Kit (Optional) NOTE: If you are having
			mounting problems in using a HH100 thru0H180 inplace of a
			large frame competitivebrand, we would like to call your
			attention to 730212 adapter plate kit. The kit converts the
			bottom mounting system found on HH100 thru 0H180 to a
			top mounting sys
249	33835		Electric Starter Motor (12-Volt) (Refer to Division 5, Section
			D for breakdown)

ILLUSTRATION SHOWS TYPICAL PARTS ONLY. ORDER BY PART NUMBER, PARTS NOT LISTED ARE SUPPLIED BY DEM.



Ref #	Part Number	Qty	Description
114	650399		Screw, 10-32 x 5/8"
115	32008		Element, Air cleaner
117	650513		Nut, Wing
119	32426		Spacer, Screen
122	650670		Screw, 1/4-20 x 3/4"
123	27070		Washer, Lock
123	650675		Washer, Flat
143	29774		Fuel Line (Braided 8.25")(21 cm)(As r equired)
143	30705		Fuel Line (Braided 16")(41 cm)(As req uired)
143	30962		Fuel Line (Braided 32")(81 cm)(As req uired)
144	35018		Pump, Impulse fuel
145	33010		Repair Kit, Impulse fuel pump
171B	32958		Fitting, Fuel pump
178	410144B		Fuel Cap (White Plastic)(Std)(As requ ired)
178	34210		Fuel Cap (Red Plastic) (Spurt resistant, High profile) (Use as
			required)
196	26460		Clamp, Fuel line (Use as required)
205	34193		Cover, Air cleaner
206	34194A		Tube, Air cleaner
207	35473		Bracket, Air cleaner
208	34197		Gasket, Air cleaner
245	730134		Rewind Starter Kit (Incl.120A, 121, 122, 187, 188 & 248) (Use as required)