

1 2 2 2 2 2 2 4	9556 28534 27652 33390B	Qty	Cylinder (Incl. 2, 4 & 33) (3-1/2" Bo re) Pipe Plug, 3/8-18 sq. head (Use as re quired) Pipe Plug (3/8-18 hex countersunk) (A s req.) Pipe Plug (3/4-14 sq.hd.)(As req.)(Bu y local) Pipe Plug (1/8-27 sq. hd.) (Use as re quired) Pipe Plug(1/8-27 hex c/sunk headless) (As req) Pin, Dowel Crankshaft (Incl. 6 thru 9) NOTE: When using this crankshaft to repair older units equippedwith straight cut cam and governor gears,it will be necessary to order 34751 helical governor gear assembly and 34752 helical camshaft in order to the complete the repair.
7 8 9 11A 11A 11A 11 11 11 12 13 13 13 14 14 14 15 16 17 18 19 20 21 21 22 22 23 24 25A 25 26 27 28 29 29 30 31 32 33	29783 31931 31932 31928 32238B 32239B 32240B 34511 34512 34513 31919 32241 32242 32243 33093A 34384 32077 26073 28264 33470 33472 33471 33505 33645 33506 33646 33507 33508 34410 33509 33510 33473 650745 35479 30590A 31948 31956B 32685 31950 650451		Pin, Crankshaft gear Gear, Crankshaft (Straight) Bearing, Tapered roller Cup, Bearing Piston & Pin Ass'y. (Std.)(3-1/2")(In cl.12) Piston & Pin Ass'y. (.010" OS) (Incl. 12) Piston & Pin Ass'y. (.020 " OS) (Incl. 12) Piston, Pin & Ring Set (Std.) (3-1/2" Bore) Piston, Pin & Ring Set (.010" OS) Piston, Pin & Ring Set (.020" OS) Ring, Piston pin retaining Ring Set (Std.) (3-1/2" Bore) Ring Set (.010" OS) Ring Set (.010" OS) Ring Set (.020" OS) Connecting Rod Assy.(.010" US)(Incl.15, 1 6 & 17) Connecting Rod Assy.(.010" US)(Incl.1 5,16,17) Connecting Rod Assy.(.020" US)(Incl.1 5,16.17) Bolt, Connecting rod Washer, Connecting rod Nut Assy. Camshaft (MCR) (Straight) Lifter, Valve Rod, Push Intake Valve (Std.) Intake Valve (1/32" OS) Exhaust Valve (Std.) Exhaust Valve (Rid.) Exhaust Valve (Std.) Exhaust Valve (Std.) Exhaust Valve (Rid.) Exhaust
36 37	650588 32425 32426 29193		Screw, 1/4-20 x 2" Rod Assy., Governor Spacer, Governor rod Ring, Retaining

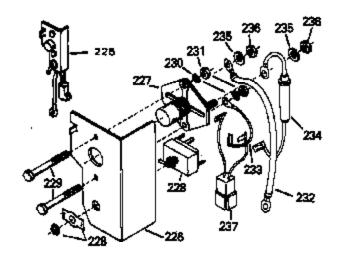
Ref #	Part Number Qty	Description
39	650687	Screw, 10-32 x 5/16"
40	33495	Cover, Cylinder head
41	34225A	* Gasket, Cylinder head
42	33465	Head, Cylinder
	33657	Spark Plug (L-82C)
	650691	Washer, Flat
	650690	Washer, Belleville
	650692	Screw, 5/16-18 x 1-3/4"
	650746	Screw, 5/16-18 x 1-3/8"
	730218	Valve Guide Kit (Incl. 49)
	792035	Ring, Retaining
	33515A	* Gasket, Intake pipe
	33475	Pipe, Intake
	650378	Screw, Torx T-30, 5/16-18 x 1-1/8"
	792028	Screw, 5/16-18 x 7/8"
	33476A	* Gasket, Carburetor
	33477A	Baffle, Air cleaner
	792075	Nut, Lock 5/16-24 (Used in early prod uction)
	33478	Link, Governor lever-to-throttle leve r
	31963	Lever, Governor
	31964	Clamp, Governor lever
	650518	Lockwasher, No. 10 E.T.
	30312	Screw, 10-32 x 1/2"
	650544	Screw, Torx T-25, 10-24 x 7/8"
	7975	Nut, 10-24
	31965	Plate, Governor spring
	33054	Lever Assy., Control
	28558	Washer, Wave
	31966	Bushing, Governor lever
	650597	Screw, 10-24 x 5/8"
	31967	Spring, Governor
	650591	Screw, 10-24 x 2"
	33099	Spring
	32599	"O" Ring (Incl. in 251)
	650666	Washer, Lock
	32579	Baffle, Blower housing
	650561	Screw, 1/4-20 x 5/8"
	650592	Key, Flywheel
	610909	Flywheel
	730201	Trigger Pin Kit (Use as required)
	650594	Nut, Flywheel
	610906	Solid State Magneto (Incl. 158 thru 1 61)
	650661	Screw, 1/4-20 x 3/4"
	33479	Extension, Blower housing
	30063	Screw, 1/4-20 x 1/2"
	650751	Screw, 1/4-20 x 7/16"
	33775A	Blower Hsg.(Incl.218A,219)(For elec.s tarter)
	8274	Washer, Lock
	8274	Washer, Lock
	650595	Screw, 5/16-24 x 3/8"
	650595	Screw, 5/16-24 x 3/8"
	650752	Screw, 1/4-20 x 7/16"
	35475	Tube, Push rod
	33481	* "O" Ring (Also Incl. in 251)
	34754	Housing, Rocker arm
	33484	* "O" Ring (Also Incl. in 251)
	650168	Washer, Flat
	32610A	Screw, 1/4-20 x 29/32"
		•

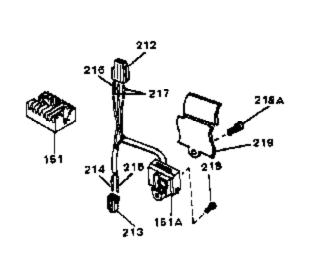
	D (N)	~ .	
	Part Number	Qty	Description
	33485		Arm, Rocker
98	33486		Ring, Retaining
99	650755		Screw, 1/4-20 x 3/4"
100	650864		Nut, Hex, 1/4-20
101	650756		Stud, Rocker arm
	33487		* "O" Ring (Also Incl. in 251)
	33488		Cover, Rocker arm
	31958A		* Gasket, Breather (Also Incl. in 251)
	33489		Body Assy., Breather
	33490		Tube, Breather
	30102		
			* Screw, 10-32 x 5/8" (Also Incl. in 25 1)
	650738		Screw, 1/4-20 x 5/8"
	35471		* Gasket, Air cleaner
	35472		Bracket, Air cleaner
	650399		Screw, 10-32 x 5/8"
	32008		Element, Air cleaner
	32810		Cover, Air cleaner
117	650513		Nut, Wing
118	650675		Washer, Flat
119	32426		Spacer, Screen
120	33776		Screen, Pulley
	650670		Screw, 1/4-20 x 3/4"
	27070		Washer, Lock
	650590		Nut, Conduit
	32808		Nipple, Exhaust pipe
	32577		Cover, Cylinder NOTE: Determine the gap between the cover
140	32311		and the machined surface on the cylinder, which can be
			from .001" up to .007", in which case no shim gaskets will be
			required. Use of gaskets must be limited to a combined total
			of .010" thick. Steel spacersmust be used as required to eli
147	792028		Screw, 5/16-18 x 7/8"
	31971		* Gasket, Shim (.004/.005 thick) NOTE: Determine the gap
100			between the cover and the machined surface on the
			cylinder, which can be from .001" up to .007", in which case
			no shim gaskets will be required. Use of gaskets must be
			limited to a combined total of .010" thick. Steel
			spacersmust be used a
156	31972		* Gasket, Shim (.005/.007 thick) NOTE: Determine the gap
			between the cover and the machined surface on the
			cylinder, which can be from .001" up to .007", in which case
			no shim gaskets will be required. Use of gaskets must be
			limited to a combined total of .010" thick. Steel
			spacersmust be used a
			spacersmust be used a
157	32031		* Spacer, Steel (.010 thick) NOTE: Determine the gap
			between the cover and the machined surface on the
			cylinder, which can be from .001" up to .007", in which case
			no shim gaskets will be required. Use of gaskets must be
			limited to a combined total of .010" thick. Steel
			spacersmust be used as re
	040440		
	610118		Cover, Spark plug
	610750		Grommet, Lead wire
160	610408		Nut, 8-32
161	610908		Terminal, Female
	33984A		Dipstick (Incl. 190)
	33590		"O" Ring
	33893A		Tube, Oil filler
101			· · · · · · · · · · · · · · · · · · ·

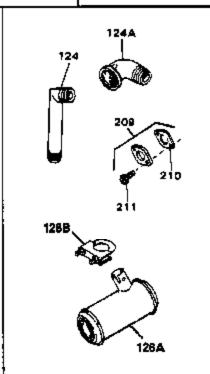
Ref #	Part Number	Qty	Description
193	29443		Clip, Wire
244	34346		Decal, Instruction
244A	550223		Decal, Name
244A	32676		Decal, Solid state
244B	31752		Decal, Air cleaner
246	631687		Valve, Seat & Spring Assy.
247	631754		Carburetor (Incl. 54 & 246) (Refer to Division 5, Section A, page 124 for breakdown)
	33516G 35075		* Gasket Set (Incl. items marked *) "O" Ring Kit (Incl. Nos. items marked +)

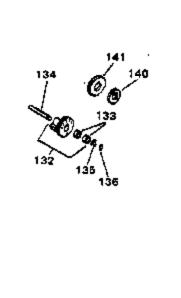
ILLUSTRATION SHOWS TYPICAL PARTS ONLY. ORDER BY PART NUMBER. PARTS NOT LISTED ARE SUPPLIED BY CEM.

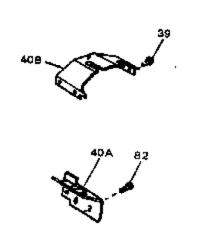
VIEW 2 of 3

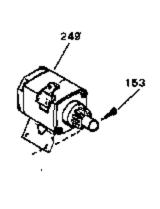


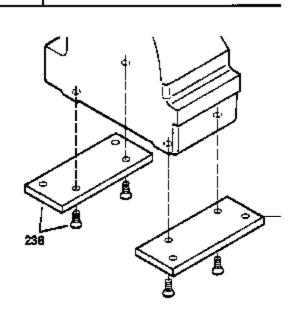






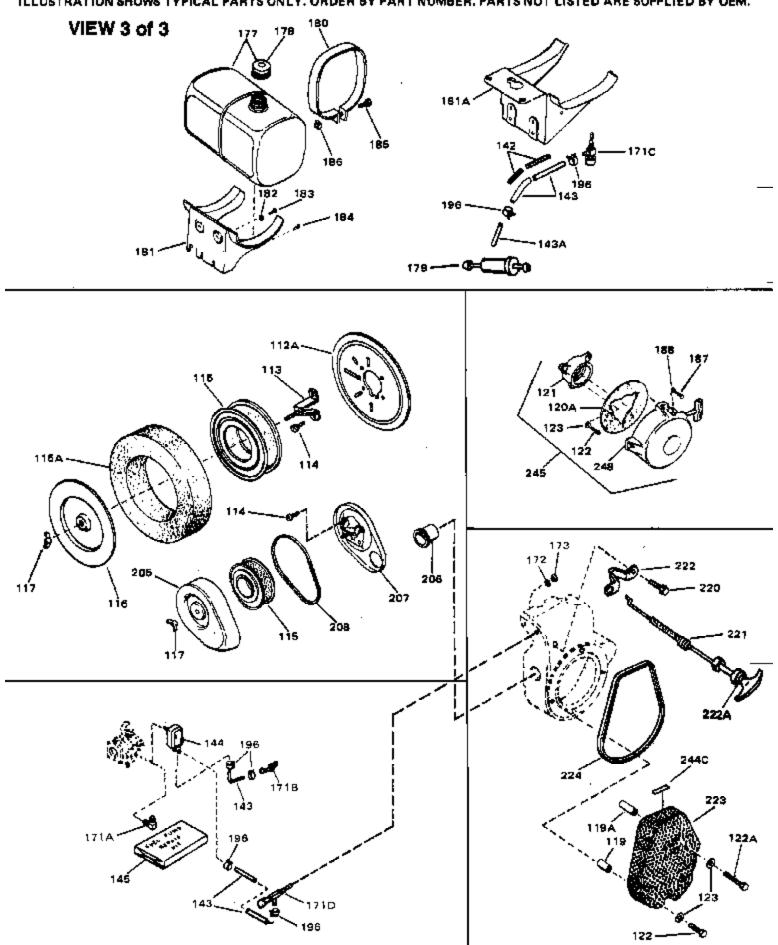






Ref #	Part Number	Qty	Description
82	650687 30063 35731		Screw, 10-32 x 5/16" Screw, 1/4-20 x 1/2" Muffler (Incl. 126B) Gear, Counterbalance weight (Straight teeth) (For replacement see Ref. 132. Order correct kit for your enginemodel number.)
149 151 153 153 162A 163A 163 209 210 211	610902 650521 610907A 792028 650781 610903 610905 610904 730178 34102B 30196 730212		Alt.Coil Ass'y. (Incl.162,163,163A) (20 amp) Screw, 10-32 x 1-1/8" Regulator (20 Amp)(Incl.151A, 154A & 218) Screw, 5/16-18 x 7/8"(Use w/32817 str .motor) Screw,5/16-18 x 11/16"(Use w/33835 st r.motor) Connector, Flat Terminal Terminal Ech.Adapter Kit (Incl.210 & 211)(As r equired) Gasket, Exhaust (Use as required) Screw, 5/16-18 x 3/4" (Use as require d) Adapter Plate Kit (Optional) NOTE: If you are having mounting problems in using a HH100 thru0H180 inplace of a large frame competitivebrand, we would like to call your attention to 730212 adapter plate kit. The kit converts the bottom mounting system found on HH100 thru 0H180 to a top mounting sys
249	33835		Electric Starter Motor (12-Volt) (Refer to Division 5, Section D for breakdown)

ILLUSTRATION SHOWS TYPICAL PARTS ONLY. ORDER BY PART NUMBER, PARTS NOT LISTED ARE SUPPLIED BY DEM.



Pof #	Part Number Qt	v. Description
	Part Number Qt 650399	
		Screw, 10-32 x 5/8"
	32008	Element, Air cleaner
117	650513	Nut, Wing
119	32426	Spacer, Screen
122	650670	Screw, 1/4-20 x 3/4"
123	27070	Washer, Lock
143	29774	Fuel Line (Braided 8.25")(21 cm)(As r equired)
143	30705	Fuel Line (Braided 16")(41 cm)(As req uired)
143	30962	Fuel Line (Braided 32")(81 cm)(As req uired)
144	32959	Pump, Impulse fuel
145	33010	Repair Kit, Impulse fuel pump
171B	32958	Fitting, Fuel pump
178	410144B	Fuel Cap (White Plastic)(Std)(As requ ired)
178	34210	Fuel Cap (Red Plastic) (Spurt resistant, High profile) (Use as required)
196	26460	Clamp, Fuel line (Use as required)
245	730134	Rewind Starter Kit (Incl.120A, 121, 122, 187, 188 & 248) (Use as required)