

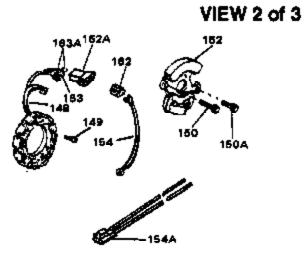
		Oty Description
	34648A	Cylinder (Incl. 2, 4 & 33) (3-5/8" Bo re)
	31927	Pipe Plug, 3/8-18 sq. head (Use as re quired)
	28483	Pipe Plug (3/8-18 hex countersunk) (A s req.)
2		Pipe Plug (3/4-14 sq.hd.)(As req.)(Bu y local)
2	9556	Pipe Plug (1/8-27 sq. hd.) (Use as re quired)
2	28534	Pipe Plug(1/8-27 hex c/sunk headless) (As req)
4	27652	Pin, Dowel
	34402A	Crankshaft (Incl. 6 thru 9) NOTE: When using this
Ğ		crankshaft to repair older units equippedwith straight cut cam
		and governor gears, it will be necessary to order 34751 helical
		governor gear assembly and 34752 helical camshaft in order
		to complete the repair.
		to complete the repair.
6	29783	Pin, Crankshaft gear
7	34692	Gear Crankshaft (Helical)
8	31932	Bearing, Tapered roller
	31928	Cup, Bearing
	34223	Bearing & Seal Assy., Needle
	34222	Bearing, Needle
	34624	Piston, Pin & Ring Set (Std.) (3-5/8" Bore)
	34625	Piston, Pin & Ring Set (3.0.1) (3-5/8 Bore)
	34626	
		Piston, Pin & Ring Set (.020" OS)
	34629	Piston & Pin Ass'y. (Std.)(3-5/8")(In cl. 12)
	34630	Piston & Pin Ass'y. (.010" OS) (Incl. 12)
	34631	Piston & Pin Ass'y. (.020" OS) (Incl. 12)
	34634	Ring, Piston pin retaining
	34635	Ring Set (Std.) (3-5/8" Bore)
	34636	Ring Set (.010" OS)
	34637	Ring Set (.020" OS)
	34640	Connecting Rod Assy. (Incl. 15, 16 & 17)
	35243	Connecting Rod Assy.(.010" US)(Incl.1 5,16,17)
14	35244	Connecting Rod Assy.(.020" US)(Incl.1 5,16,17)
15	32077	Bolt, Connecting rod
16	26073	Washer, Connecting rod
17	28264	Nut Assy.
18	34752	Camshaft (MCR) (Helical)
19	33472	Lifter, Valve
20	33471	Rod, Push
21	34643	Intake Valve (Std.)
	34644	Intake Valve (1/32" OS)
	33506	Exhaust Valve (Std.)
	33646	Exhaust Valve (1/32" OS)
	33507	Spring, Valve
	33508	Retainer & Cap Set, Keeper valve
	34410	* "O" Ring (Exhaust only) (Also Incl. i n 251)
	33509	* "O" Ring (Intake only) (Also Incl. in 251)
	33510	Cap, Valve
	34751	Governor Gear Ass'y. (Helical)
		·
	650745 35470	Washer, Flat
	35479	Washer, Flat (Use with 35322 spool)
	35322	Spool, Governor
	31956B	* Gasket, Cylinder cover
32	34221	Cylinder Cover Ass'y. (Incl. 10, 10A, 33, 36, 37, 38, 93, 194
		& 195)
	31950	* Seal, Oil
	650451	Screw, 1/4-20 x 1"
	650588	Screw, 1/4-20 x 2"
36	32425	Rod Assy., Governor

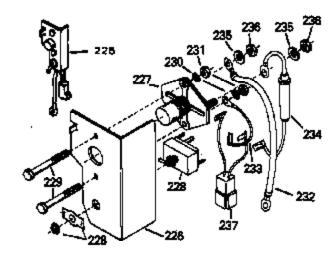
Ref #	Part Number Q	ty Description
37	32426	Spacer, Governor rod
38	29193	Ring, Retaining
39	650736	Screw, 10-16 x 3/8"
	33495	Cover, Cylinder head
	34641A	* Gasket, Cylinder head
	34771	Head, Cylinder
	31980	Pulley, Starter
	32046	Rope Assy., Starter
	34645	Resistor Spark Plug (RN-4C)
	650691	Washer, Flat
	650690	Washer, Belleville
	650692	Screw, 5/16-18 x 1-3/4"
	650746	Screw, 5/16-18 x 1-3/8"
	730218	Valve Guide Kit (Incl. 49)
	792035	Ring, Retaining
	33515A	* Gasket, Intake pipe
	33475	Pipe, Intake
	650378	•
		Screw, Torx T-30, 5/16-18 x 1-1/8"
	792028	Screw, 5/16-18 x 7/8" * Cooket Corburator
	33476A	* Gasket, Carburetor
	33477A 702075	Baffle, Air cleaner
	792075	Nut, Lock 5/16-24 (Used in early prod uction)
	33478	Link, Governor lever-to-throttle leve r
	31963	Lever, Governor
	31964	Clamp, Governor lever
	650518	Lockwasher, No. 10 E.T.
	30312	Screw, 10-32 x 1/2"
	650544	Screw, Torx T-25, 10-24 x 7/8"
	7975	Nut, 10-24
	31965	Plate, Governor spring
	31984A	Lever Assy., Control
	28558	Washer, Wave
	31966	Bushing, Governor lever
	650597	Screw, 10-24 x 5/8"
	31967	Spring, Governor
	650591	Screw, 10-24 x 2"
	33099	Spring
	32599	"O" Ring (Incl. in 251)
	650666	Washer, Lock
	32579	Baffle, Blower housing
	650561	Screw, 1/4-20 x 5/8"
	650592	Key, Flywheel
77A	730201	Trigger Pin Kit (Use as required)
77	610967	Flywheel (w/ring gear)
78	650594	Nut, Flywheel
79	610906	Solid State Magneto (Incl. 158 thru 1 61)
80	650661	Screw, 1/4-20 x 3/4"
81	33479	Extension, Blower housing
82	30063	Screw, 1/4-20 x 1/2"
	650751	Screw, 1/4-20 x 7/16"
	34195B	Blower Hsg.(Incl.218,219)(For elec.st arter)
	8274	Washer, Lock
	650624	Screw, 5/16-24 x 9/16"
	650595	Screw, 5/16-24 x 3/8"
	650752	Screw, 1/4-20 x 7/16"
	35475	Tube, Push rod
	33481	* "O" Ring (Also Incl. in 251)
	34754	Housing, Rocker arm
55		,

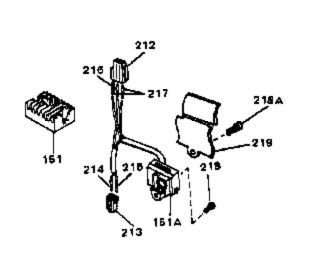
Ref # F	Part Number Qty	Description
93 8		Washer, Flat
94 3	33484	* "O" Ring (Also Incl. in 251)
	650168	Washer, Flat
96 3	32610A	Screw, 1/4-20 x 29/32"
97 3	33485	Arm, Rocker
98 3	33486	Ring, Retaining
	650755	Screw, 1/4-20 x 3/4"
	650864	Nut, Hex, 1/4-20
	650756	Stud, Rocker arm
102 3		* "O" Ring (Also Incl. in 251)
103 3		Cover, Rocker arm
	31958A	* Gasket, Breather (Also Incl. in 251)
105 3		Body Assy., Breather
106 3		Tube, Breather
107 3		* Screw, 10-32 x 5/8" (Also Incl. in 25 1)
	550738	Screw, 1/4-20 x 5/8"
111 3		* Gasket, Air cleaner
	550399	Screw, 10-32 x 5/8"
115 3		Element, Air cleaner
	550513	Nut, Wing
119 3		Spacer, Screen
120 3		Screen, Pulley
	650680	Screw, 1/4-20 x 1-1/2"
123 2		Washer, Lock
146 3	32511	Cover, Cylinder NOTE: Determine the gap between the cover
		and the machined surface on the cylinder, which can be
		from .001" up to .007", in which case no shim gaskets will be
		required. Use of gaskets must be limited to a combined total
		of .010" thick. Steel spacersmust be used as required to eli
147 7	7 92028	Screw, 5/16-18 x 7/8"
150B 6		Screw, 10-32 x 5/8"
152A 6	610965	Stator Plate Assy.
155 3	31971	* Gasket, Shim (.004/.005 thick) NOTE: Determine the gap
		between the cover and the machined surface on the
		cylinder, which can be from .001" up to .007", in which case
		no shim gaskets will be required. Use of gaskets must be
		limited to a combined total of .010" thick. Steel
		spacersmust be used a
156 3	31972	* Gasket, Shim (.005/.007 thick) NOTE: Determine the gap
	<u>-</u>	between the cover and the machined surface on the
		cylinder, which can be from .001" up to .007", in which case
		no shim gaskets will be required. Use of gaskets must be
		limited to a combined total of .010" thick. Steel
		spacersmust be used a
457 0	20024	* Conser Charl (O40 thick) NOTE: Determine the gray
157 3	32031	* Spacer, Steel (.010 thick) NOTE: Determine the gap
		between the cover and the machined surface on the
		cylinder, which can be from .001" up to .007", in which case
		no shim gaskets will be required. Use of gaskets must be limited to a combined total of .010" thick. Steel
		spacersmust be used as re
158 6	510118	Cover, Spark plug
159 6	610750	Grommet, Lead wire
160 6	610408	Nut, 8-32
161 6	610908	Terminal, Female
164 3	33356	Terminal
165 6	650760	Screw, 8-32 x 3/8"

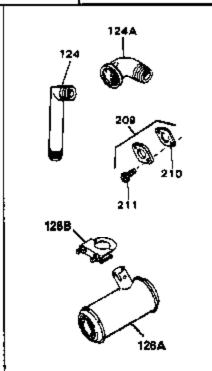
Ref #	Part Number	Qty	Description
166	28545		Grommet, Plastic
167	650890		Washer, Lock
167A	26073		Washer, Flat
168	32039		Switch, Stop
189	33069		Dipstick (Incl. 190)
190	29673		* Gasket, Oil filler
193	29443		Clip, Wire
244A	35532		Decal, Name
244	34346		Decal, Instruction
244B	31752		Decal, Air cleaner
246	631687		Valve, Seat & Spring Assy.
247	632456		Carburetor (Incl. 54 & 246) (Refer to Division 5, Section A, page 204 for breakdown)
250	33516F		* Gasket Set (Incl. items marked *)
	35075		"O" Ring Kit (Incl. Nos. items marked +)

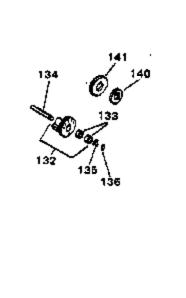
ILLUSTRATION SHOWS TYPICAL PARTS ONLY. ORDER BY PART NUMBER. PARTS NOT LISTED ARE SUPPLIED BY CEM.

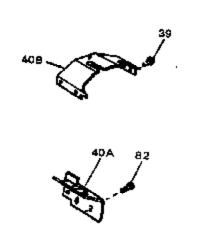


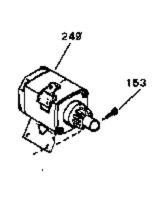


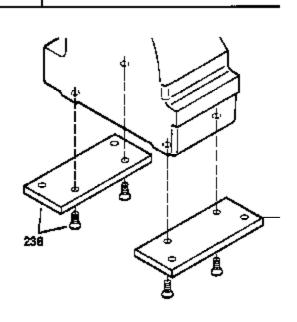






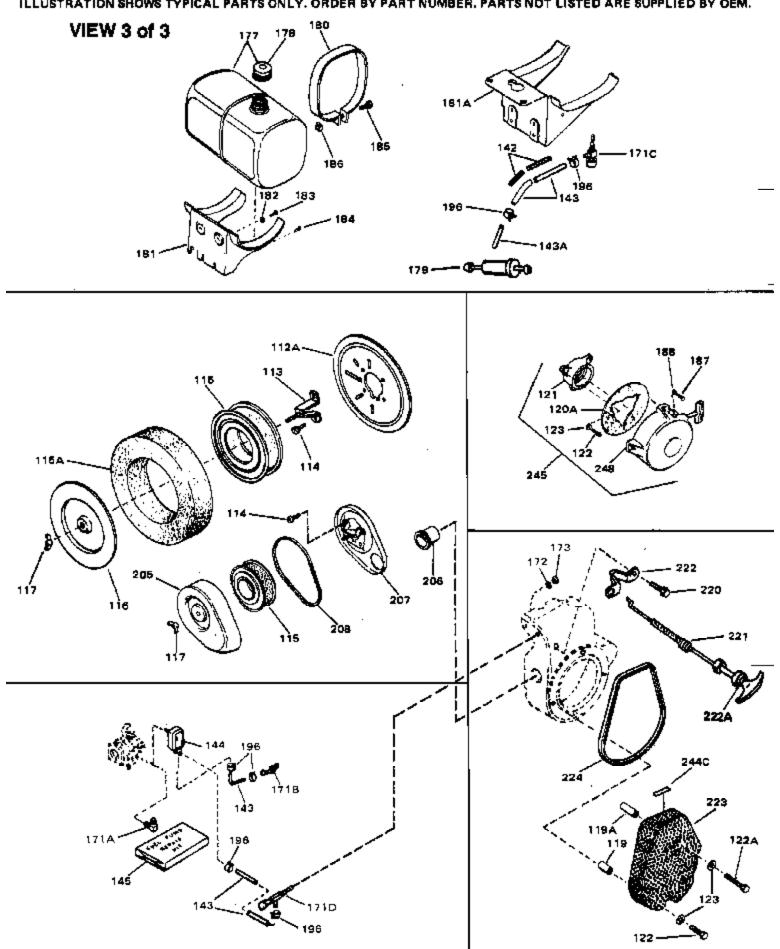






Ref #	Part Number	Qty	Description
39	650736		Screw, 10-16 x 3/8"
82	30063		Screw, 1/4-20 x 1/2"
126A	35731		Muffler (Incl. 126B)
141			Gear, Counterbalance weight (Straight teeth) (For
			replacement see Ref. 132. Order correct kit for your
			enginemodel number.)
153	792028		Screw, 5/16-18 x 7/8"(Use w/32817 str .motor)
153	650781		Screw,5/16-18 x 11/16"(Use w/33835 st r.motor)
209	730178		Ech.Adapter Kit (Incl.210 & 211)(As r equired)
210	34102B		Gasket, Exhaust (Use as required)
211	30196		Screw, 5/16-18 x 3/4" (Use as require d)
238	730212		Adapter Plate Kit (Optional) NOTE: If you are having
			mounting problems in using a HH100 thru0H180 inplace of a
			large frame competitivebrand, we would like to call your
			attention to 730212 adapter plate kit. The kit converts the
			bottom mounting system found on HH100 thru 0H180 to a
			top mounting sys
249	33835		Electric Starter Motor (12-Volt) (Refer to Division 5, Section
			D, page 20 for breakdown)

ILLUSTRATION SHOWS TYPICAL PARTS ONLY. ORDER BY PART NUMBER, PARTS NOT LISTED ARE SUPPLIED BY DEM.



Ref #	Part Number	Qty	Description
114	650399		Screw, 10-32 x 5/8"
115	32008		Element, Air cleaner
117	650513		Nut, Wing
119	31992		Spacer, Screen
122	650680		Screw, 1/4-20 x 1-1/2"
123	27070		Washer, Lock
143	29774		Fuel Line (Braided 8.25")(21 cm)(As r equired)
143	30705		Fuel Line (Braided 16")(41 cm)(As req uired)
143	30962		Fuel Line (Braided 32")(81 cm)(As req uired)
171A	28566		Fitting, Fuel line
178	410144B		Fuel Cap (White Plastic)(Std)(As requ ired)
178	34210		Fuel Cap (Red Plastic) (Spurt resistant, High profile) (Use as required)
196	26460		Clamp, Fuel line (Use as required)
205	34193		Cover, Air cleaner
206	34194A		Tube, Air cleaner
207	35473		Bracket, Air cleaner
208	34197		Gasket, Air cleaner
245	730134		Rewind Starter Kit (Incl.120A, 121, 122, 187, 188 & 248) (Use as required)